
SIGVARIS GROUP Compression SIGVARIS GROUP Veno-Lymphatic Disorders



Inelastic Wraps, Lymphedema Wear, Bandages and Therapy Supplies





Established in 1864, SIGVARIS GROUP is, and has always been, a family-owned company. Founded and headquartered in Switzerland, our passion for helping people feel their best is why we've been a global market leader for 158 years and counting.

Our products restore, assist, and enhance people's lives through brands like:

sigvaris

Medical Compression Socks, Hosiery, and Solutions for Medically Complex Edema

SIGVARIS WELL BEING

Consumer Healthcare: Simplified Sizing Compression Socks and Hosiery

We are renowned for making exceptional products that combine advanced technology and quality craftsmanship with diverse styles that fit our modern customers' lives.

When heritage, competence, and dedication come together, there's no limit to where we'll go.

Live your life. Be yourself.

For more information, please visit: **sigvaris.com**



Live your life. Be yourself.

Medically Complex Edema

The SIGVARIS GROUP line of products for medically complex edema are for the treatment and management of conditions impacting the lymphatic and venous circulatory systems.

The product portfolio contains ready-to-wear garments for the active treatment and maintenance of lymphatic disorders in the upper and lower extremity and for patients managing chronic venous diseases.

Inelastic Wraps: Lower Extremity

Product	Page
Compreflex® Standard Calf & Foot	8
Compreflex Standard Calf	10
Compreflex Transition Calf	12
Compreflex Complete Calf	14
Compreflex Standard Thigh	16
Compreflex Standard Knee	18
Comprefit® Standard Calf & Foot	22
Comprefit Standard Calf	24
Comprefit Plus Calf & Foot	26
Comprefit Standard Thigh	28
Coolflex® Standard Calf	32
Compreboot Lite Foot	34
Compreboot Standard Foot	34
Compreboot Plus Foot	34
Coolflex Standard Foot	34
Compreflex Standard Knee	36
Compreknee Standard Knee (Closed Patella)	36

Lymphedema Wear: Upper Extremity

Product	Page
Neck and Mandible Pad	40
Comprevest	42
Chipsleeve [®] Standard Arm	44
Medaform [®] Standard Arm	46
Compreflex Standard Arm	48
Coolflex Standard Arm	50
560 Specialty Secure Armsleeve, Glove, and Gauntlet	52
Medahand®	54
Medaglove®	54
Dorsal Pocket Glove™	54

Lymphedema Wear: Lower Extremity

Product	Page
Compreshort® Short & Capri	58
Compreshape™ Short & Capri	60
Chipsleeve Standard Calf & Foot	64
Chipsleeve Full Leg	66
Medaform Standard Calf & Foot	70
Medaform Full Leg	72
Compreflex Reduce Calf	76
Compreflex Reduce Thigh	78
Compreflex Reduce Knee	80
Compreflex Reduce Foot	82

Table of Contents

Bandages & Therapy Supplies

Product	Page
Bandages, Stockinette, and Tape	86
Foam and Padding	87
Chip Pads	88
Liners	90
Strap Extenders	91

Medical Compression Stockings

Product	Page
230 Essential Cotton	132
860 Essential Opaque for Women	134
860 Essential Opaque for Men	136
550 Specialty Secure	138
602 Specialty Diabetic Compression Socks	140

Custom Garments	
Product	Page
Chipsleeve Custom Arm	94
Chipvest	96
Compreshort Custom	98
Chipflow Calf & Foot	102
Chipflow Full Leg	104
Armassist®	106
Legassist® Calf & Foot	113
Legassist Calf & Foot with Shelf	116
Legassist Lobule Compression System	120
Legassist Full Leg	124
Medaboot® Custom Foot	128

Accessories	
Product	Page
Gloves	148
Sim-Slide®	148
Magnide On / Off®	148
Cotton Underliner	149
Washing Solution	149
IT STAYS!®	149
Foot Slip	150
Sigvaris DOFF N' DONNER®	150
Sigvaris DOFF N' DONNER CONE	150
MELANY®	150



siguaris Inelastic Wraps LOWER EXTREMITY

Therapeutic Compression for patients with Chronic Venous Disease, Healed or Active Venous Leg Ulcers & Other Complex Edemas

Adjustable Compression Devices are ideal for individuals with chronic venous disease and lymphatic disorders. Designed with inelastic materials, each wrap functions to increase the working pressure applied to the limb while safely maintaining a low resting pressure. With features that aid in application and support independent use, the Sigvaris line of inelastic wraps provides the compression each patient needs throughout their treatment journey.

Compreflex

Ideal for patients in need of an easy to adjust garment that allows for independent use.



About Compreflex

The Compreflex range of products are low profile compression devices designed to deliver measurable compression to the upper and lower extremities.

Each Compreflex device is made of a soft conforming inelastic material, offering low to minimal stretch for proper fit and gradient application of compression.

The Compreflex garments are designed with key features that support the patient. Each garment includes easy-to-use, patented Accutab[®] Devices which ensure the accurate application of the prescribed dosage of therapeutic compression in 20–30mmHg, 30–40mmHg, or 40–50mmHg. They also contain an interior stretch panel for easy donning, a contoured calf for limb shaping, and rounded, opposing straps for optimal fit and durability.



Designed for patient independence

Features

Contoured design

• Garment features a curved design to provide a conforming fit

Easy to use

• Straps rolls back and attach to garment to prevent tangling

Stretch panel

• The front stretch panel secures garment in place for easy application and high compliance

Ideal for

- · Chronic Venous Disease
- Chronic Venous Insufficiency (CVI) including, but not limited to: ulcer due to venous stasis
- \cdot Lymphedema Active and Maintenance
- \cdot Non-specific or post surgical edema


Inelastic Wraps LOWER EXTREMITY

Easily and accurately set compression with Accutab

How to use

- Gently lay straps in place without stretching the fabric
- Attach an Accutab at the end of each strap
- Pull each strap to the prescribed dosage

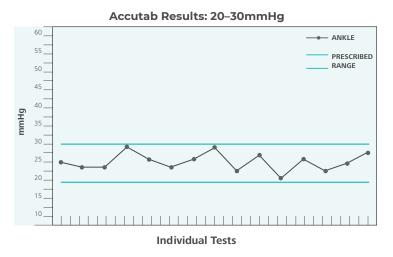




Compression ranges are indicated by the lines on the Accutab: 20–30mmHg, 30–40mmHg, or 40–50mmHg.

How it works

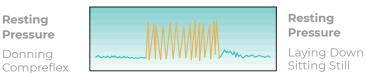
Proven accuracy for resting pressure



Accutab has been rigorously tested according to established guidelines in the International Compression Club Consensus documents.^{1,2} Testing was conducted using PicoPress, which is recognized for its high accuracy and reproducibility.³

Effective working pressure

- \cdot Inelastic compression reduces leg edema and improves venous blood flow $^{\rm 4,5}$
- Inelastic compression can increase arterial perfusion in patients with mild to moderate peripheral arterial disease ^{4,5}



Working pressure

Walking, stair climbing, sit to stand, toe raises or other therapeutic exercises to actuate the calf muscle

Safe, precise resting pressure

- Under the supervision of a healthcare provider, inelastic compression can be used safely for patients with mild to moderate peripheral arterial disease.^{4,5}
- Accutab delivers precise dosages for controlled initial resting pressure when donning a Sigvaris Compreflex garment

Compreflex Standard CALF & FOOT

Compression Level





Features

The Compreflex Standard Calf and Foot offers compression in the foot and calf. The inelastic calf wrap is paired with the Compreboot Standard Foot. The Compreboot is low profile and closes completely around the foot. When combined, the products create a complete compression system for the lower leg.

Ideal for

- · Chronic Venous Disease
- Chronic Venous Insufficiency (CVI) including, but not limited to: ulcer due to venous stasis
- Lymphedema Active and Maintenance
- · Non-specific or post surgical edema

Includes

- · Compreflex Standard Calf
- · Compreboot Standard Foot
- ·1 Pair of non-compressive Basic Liners
- Accutab Devices

Product Selection Tip

May be right for patients managing chronic venous disease with edema in the foot



Contoured design

Garment features a curved design to provide a conforming fit

Stretch panel

The front stretch panel secures garment in place for easy application and high compliance





Compreflex Standard

Patient Name:	Contact Name:
Account Name:	Account #:
Account Phone #:	P.O. #:
Ship Name & Address:	Date:

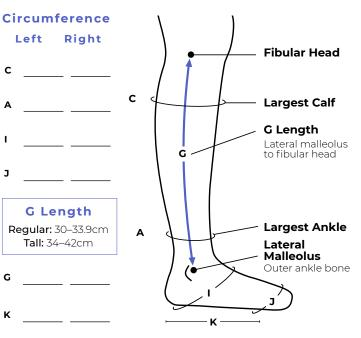
Product Information

Product includes one Compreflex Standard Calf wrap, one Compreboot Standard Foot wrap, and 1 pair of Basic Liners. **Note:** If Compreboot is needed in a different size, select the Compreflex Standard Calf with a separate foot wrap. The Tall Compreflex Standard ships with a regular foot wrap.

□ Right Calf	Size:	Item #:
Color: 🗌 Black 🔲 Beige	Length:	Quantity:
□ Left Calf	Size:	Item #:
Color: 🗌 Black 🔲 Beige	Length:	Quantity:
Companion Products (sol	d separately)	
Compreflex Strap Extender		Item #:
Color: 🗌 Black 🔲 Beige		Quantity:

Note: Liner and additional Compreboot options available, each sold separately.

Compreflex Standard Calf Size Chart (A–C)					
	Small	Medium	Large	X Large	XX Large
С	29–39cm	34–44cm	40–50cm	46–56cm	54–64cm
А	19–26cm	21–30cm	26–36cm	31–41cm	36–46cm
Black					
Regular	1401-BKR	1402-BKR	1403-BKR	1404-BKR	1405-BKR
Tall	1401-BKT	1402-BKT	1403-BKT	1404-BKT	1405-BKT
Beige					
Regular	1411-BKR	1412-BKR	1413-BKR	1414-BKR	1415-BKR
Tall	1411-BKT	1412-BKT	1413-BKT	1414-BKT	1415-BKT



K: Measure **medial** length from heel to 1st metatarsal head

Compreboot Standard Foot Size Chart (I–K)							
	Small Medium / Large		Small		/ Large	X Large /	XX Large
	Regular	Long	Regular	Long	Regular	Long	
I	28–36cm	28–36cm	≤39cm	≤39cm	≦44cm	≦44cm	
J	22–26cm	22–26cm	≤30cm	≤30cm	≤33cm	≤33cm	
к	14–18cm	19–23cm	18–20cm	23–25cm	20–22cm	25–27cm	
Black	1801-BTR	1801-BTL	1803-BTR	1803-BTL	1805-BTR	1805-BTL	
Beige	1811-BTR	1811-BTL	1813-BTR	1813-BTL	1815-BTR	1815-BTL	

	Compreflex Strap Extender Chart			
	1 Strap 10 Unit Pa			
Black	Regular	1401-SE1	1401-SEB	
Beige	Tall	1411-SE1	1411-SEB	



Compreflex Standard

Compression Level

Colors





Features

The Compreflex Standard Calf includes the inelastic calf wrap and a pair of non-compressive Basic Liners. The Compreflex Standard Calf is ideal for patients with chronic edema without foot involvement.

Ideal for

- Chronic Venous Disease
- Chronic Venous Insufficiency (CVI) including, but not limited to: ulcer due to venous stasis
- · Lymphedema Active & Maintenance
- · Non-specific or post surgical edema

Includes

- · Compreflex Standard Calf
- ·1 Pair of non-compressive Basic Liners
- Accutab Devices

Product Selection Tip

May be right for patients managing chronic venous disease with no foot involvement or those needing a different foot piece



Contoured design

Garment features a curved design to provide a conforming fit

Stretch panel

The front stretch panel secures garment in place for easy application and high compliance



Compreflex Standard CALF

Patient Name:	Co	ontact Name:	Circum Left	ference Right	\setminus		Fibula	r Head
Account Name:	Ad	count #:	c		c d			
Account Phone #:	P.	O. #:		ength			G Len	malleolus
Ship Name & Address:	Di	ate:	Regular: Tall: 3	30–33.9cm 4–42cm		G	to fibul	ar head
Product Information			с		Α		Large Latera	st Ankle
Product includes one Compre non-compressive Basic Liners.		rap and one pair of					Malle	
🗌 Right Calf	Size:	Item #:				(
Color: 🗌 Black 🔲 Beige	Length:	Quantity:						
Left Calf	Size:	Item #:	Compre	flex Standa	rd Calf Size	Chart (A–C)		
Color: 🗌 Black 🔲 Beige	Length:	Quantity:		Small	Medium	Large	X Large	XX Large
Companion Products (so	d separately)		C	29–39cm	34–44cm	40–50cm	46–56cm	54–64cm
		ltem #:	A	19–26cm	21–30cm	26–36cm	31–41cm	36–46cm
Compreflex Strap Extender			Black		1400 NE DUD			
Color: 🗆 Black 🔲 Beige		Quantity:	Regular	1401-NF-BKR	1402-NF-BKR	1403-NF-BKR	1404-NF-BKR	1405-NF-BKR
Note: Liner and Compreboot opti	ons available, each s	old separately.	Tall	1401-NF-BKT	1402-NF-BKT	1403-NF-BKT	1404-NF-BKT	1405-NF-BKT

А	19–26cm	21–30cm	26–36cm	31–41cm	36–46cm
Black					
Regular	1401-NF-BKR	1402-NF-BKR	1403-NF-BKR	1404-NF-BKR	1405-NF-BKR
Tall	1401-NF-BKT	1402-NF-BKT	1403-NF-BKT	1404-NF-BKT	1405-NF-BKT
Beige					
Regular	1411-NF-BKR	1412-NF-BKR	1413-NF-BKR	1414-NF-BKR	1415-NF-BKR
Tall	1411-NF-BKT	1412-NF-BKT	1413-NF-BKT	1414-NF-BKT	1415-NF-BKT

	Compreflex Strap Extender Chart					
		1 Strap	10 Unit Pack			
Black	Regular	1401-SE1	1401-SEB			
Beige	Tall	1411-SE1	1411-SEB			



Compreflex Transition CALF

Compression Level







Beige

Black



The Compreflex Transition Calf includes the inelastic calf wrap and a pair of Transition Liners. The Transition Liner offers 10–15mmHg of compression in the foot and ankle. The Compreflex Transition Calf is ideal for patients with active venous ulcers and is billable using the A6545-AW code (must be billed while wound is active).

Ideal for

- Chronic Venous Disease
- · Chronic Venous Insufficiency (CVI) including, but not limited to: ulcer due to venous stasis
- · Lymphedema Active & Maintenance
- · Non-specific or post surgical edema

Includes

- · Compreflex Standard Calf
- ·1 Pair of Transition Liners
- Accutab Devices

Product Selection Tip

May be right for patients with venous leg ulcers



Contoured design

Garment features a curved design to provide a conforming fit

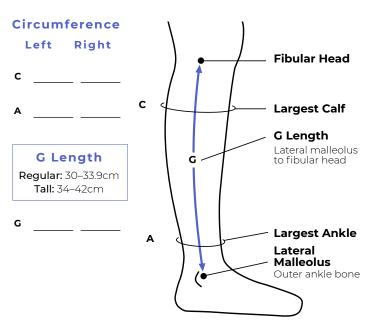
Stretch panel

The front stretch panel secures garment in place for easy application and high compliance



Compreflex Transition

Patient Name:	Contact Name:
Account Name:	Account #:
Account Phone #:	P.O. #:
Ship Name & Address:	Date:



Product Information

Product includes one Compreflex Transition Calf wrap and one pair of Transition Liners. Liner included matches the garment size. Example: The medium garment includes a medium liner.

Right Calf	Size:	Item #:
Color: 🗌 Black 🔲 Beige	Length:	Quantity:
□ Left Calf	Size:	Item #:
Color: 🗌 Black 🔲 Beige	Length:	Quantity:
Companion Products (sold	l separately)	
Compreflex Strap Extender		Item #:
Color: 🗌 Black 🔲 Beige		Quantity:

Note: Liner a	nd Compreboot o	ptions available.	each sold separately.

Compreflex Transition Calf Size Chart (A–C)						
	Small	Medium	Large	X Large	XX Large	
С	29–39cm	34–44cm	40–50cm	46–56cm	54–64cm	
А	19–26cm	21–30cm	26–36cm	31–41cm	36–46cm	
Black						
Regular	1401-UC-BKR	1402-UC-BKR	1403-UC-BKR	1404-UC-BKR	1405-UC-BKR	
Tall	1401-UC-BKT	1402-UC-BKT	1403-UC-BKT	1404-UC-BKT	1405-UC-BKT	
Beige						
Regular	1411-UC-BKR	1412-UC-BKR	1413-UC-BKR	1414-UC-BKR	1415-UC-BKR	
Tall	1411-UC-BKT	1412-UC-BKT	1413-UC-BKT	1414-UC-BKT	1415-UC-BKT	

	Compreflex Strap Extender Chart				
		1 Strap	10 Unit Pack		
Black	Regular	1401-SE1	1401-SEB		
Beige	Tall	1411-SE1	1411-SEB		



Compreflex Complete CALF



Colors





Features

The Compreflex Complete Calf includes the inelastic calf wrap and a pair of Complete Liners. The Complete Liner offers 10–15mmHg of compression in the foot, ankle, and calf. The Compreflex Complete Calf is ideal for patients with active venous ulcers and is billable using the A6545-AW code (must be billed while wound is active).

Ideal for

- Chronic Venous Disease
- · Chronic Venous Insufficiency (CVI) including, but not limited to: ulcer due to venous stasis
- · Lymphedema Active & Maintenance
- · Non-specific or post surgical edema

Includes

- · Compreflex Standard Calf
- •1 Pair of Complete Liners
- Accutab Devices

Product Selection Tip

May be right for patients with venous leg ulcers under medical provider's orders



Contoured design

Garment features a curved design to provide a conforming fit

Stretch panel

The front stretch panel secures garment in place for easy application and high compliance



Compreflex Complete

Patient Name:	C	ontact Name:	Circumference Left Right	Fibular Head
Account Name:	А	ccount #:	c	
Account Phone #:	P	.O. #:		G Length Lateral malleolus
Ship Name & Address:	C	ate:	G Length Regular: 30–33.9cm Tall: 34–42cm	C to fibular head
Product Information			G	A Largest Ankle
Product includes one Compre Complete Liners. Liner include The medium garment include	ed matches the gari			Malleolus Outer ankle bone
🔲 Right Calf	Size:	Item #:		
Color: 🗌 Black 🔲 Beige	Length:	Quantity:	Compreflex Complete	e Calf Size Chart (A–C)

Right Calf	Size:	Item #:
Color: 🗌 Black 🔲 Beige	Length:	Quantity:
Left Calf	Size:	Item #:
Color: 🗆 Black 🔲 Beige	Length:	Quantity:
Companion Products (solo	d separately)	
Compreflex Strap Extender		Item #:
Color: 🗆 Black 🔲 Beige		Quantity:

Note: Liner and Compreboot options available, each sold separately.

Compreflex Complete Calf Size Chart (A–C)						
	Small	Medium	Large	X Large	XX Large	
с	29–39cm	34–44cm	40–50cm	46–56cm	54–64cm	
А	19–26cm	21–30cm	26–36cm	31–41cm	36–46cm	
Black						
Regular	1401-FC-BKR	1402-FC-BKR	1403-FC-BKR	1404-FC-BKR	1405-FC-BKR	
Tall	1401-FC-BKT	1402-FC-BKT	1403-FC-BKT	1404-FC-BKT	1405-FC-BKT	
Beige						
Regular	1411-FC-BKR	1412-FC-BKR	1413-FC-BKR	1414-FC-BKR	1415-FC-BKR	
Tall	1411-FC-BKT	1412-FC-BKT	1413-FC-BKT	1414-FC-BKT	1415-FC-BKT	

	Compreflex Strap Extender Chart				
		1 Strap	10 Unit Pack		
Black	Regular	1401-SE1	1401-SEB		
Beige	Tall	1411-SE1	1411-SEB		



Compreflex Standard THIGH

Compression Level

Colors





Features

The Compreflex Standard Thigh is an inelastic compression device for the thigh. The product includes a Belt and Hip Attachment to support the product throughout daily use.

Pair the Compreflex Standard Thigh with the Compreflex Standard Knee (sold separately) to create a complete compression system for the upper leg.

Ideal for

- · Chronic Venous Disease
- Chronic Venous Insufficiency (CVI) including, but not limited to: ulcer due to venous stasis
- · Lymphedema Active & Maintenance
- · Non-specific or post surgical edema

Includes

- · Compreflex Standard Thigh
- · 1 Pair of non-compressive Cotton Liners
- · Belt and Hip Attachment
- Accutab Devices

Product Selection Tip

May be right for patients with edema in the upper leg or as a component of a full leg system



Compreflex Standard

Patient Name:	Contact Name:	Circumference Left Right	F Gluteal Fold
Account Name:	Account #:	F	E < 15 >
Account Phone #:	P.O. #:	E	Ø Point
Ship Name & Address:	Date:	cı	Ø Point Fibular Head
Product Information Product includes one Com Liners, and one Belt and H	npreflex Standard Thigh wrap, one pair of Cotton lip attachment.	G1 Length Regular: 20–24.9cm Tall: 25–30cm	C1 30
Right Thigh	Size: Item #:	G1	

Quantity:

Item #:

Quantity:

🗆 Beige

Color: 🛛 Black

Color: 🗆 Black 🛛 Beige

Quantity:

Quantity:

Quantity:

Quantity:

	Compreflex Standard Thigh Size Chart (D–F)							
		Small	Medium	Large	X Large			
	F	48–58cm	56–66cm	64–74cm	74–84cm			
	E	43–53cm	51–61cm	58–68cm	68–78cm			
	D	38–48cm	46–56cm	53–63cm	63–73cm			
	Black							
eft	Regular	1401-TCR-L	1402-TCR-L	1403-TCR-L	1404-TCR-L			
Ľ	Tall	1401-TCT-L	1402-TCT-L	1403-TCT-L	1404-TCT-L			
ght	Regular	1401-TCR-R	1402-TCR-R	1403-TCR-R	1404-TCR-R			
Rig	Tall	1401-TCT-R	1402-TCT-R	1403-TCT-R	1404-TCT-R			
	Beige							
Left	Regular	1411-TCR-L	1412-TCR-L	1413-TCR-L	1414-TCR-L			
Le	Tall	1411-TCT-L	1412-TCT-L	1413-TCT-L	1414-TCT-L			
ght	Regular	1411-TCR-R	1412-TCR-R	1413-TCR-R	1414-TCR-R			
Rig	Tall	1411-TCT-R	1412-TCT-R	1413-TCT-R	1414-TCT-R			

Compreknee Size Chart (C1–D)					
	Small	Medium	Large / X Large		
D	38–48cm	46–56cm	53–73cm		
C1	29–39cm	34–44cm	39–65cm		
	Stand	dard (Closed Patella)			
Black	1101-KP	1102-KP	1103-KP		
Beige	1111-KP	1112-KP	1113-KP		

Length:

Length:

Size:

Compreflex Standard Knee Size Chart (C1–D)								
	Small Medium Large X Large							
D	38–48cm	46–56cm	53-63cm	58–73cm				
C1	29–39cm	34–44cm	39-49cm	44–55cm				
Black	1401-KP	1402-KP	1403-KP	1404-KP				
Beige	1411-KP	1412-KP	1413-KP	1414-KP				

Color: 🗆 Black 🛛 Beige

Color: 🗆 Black 🔲 Beige

Compreknee Standard

Compreflex Standard Knee

Companion Products (sold separately)

Item #:

Item #:

Item #:

Item #:

🗌 Left Thigh

Size:

Size:

Size:

Size:



Compreflex Standard KNEE

Compression Level

Colors





Features

The Compreflex Standard Knee is an inelastic compression device for the knee. The product includes an additional strap known as the Butterfly Strap used for added compression to the popliteal or patella regions.

Pair the Compreflex Standard Knee with the Compreflex Standard Thigh and the Compreflex Standard Calf and Foot for total leg coverage.

Ideal for

- · Chronic Venous Disease
- Chronic Venous Insufficiency (CVI) including, but not limited to: ulcer due to venous stasis
- · Lymphedema Active & Maintenance
- · Non-specific or post surgical edema

Includes

- Compreflex Standard Knee
- Butterfly Strap
- Accutab Devices

Product Selection Tip

May be right for patients needing additional compression around the popliteal or patellar regions



Compreflex Standard KNEE

Patient Name:	Contact Name:	Circu Lef
Account Name:	Account #:	D
Account Phone #:	P.O. #:	с1
Ship Name & Address:	Date:	

Product Information					
Compreflex Standard Knee	🗌 Right	ltem #:			
Color: 🗆 Black 🔲 Beige	Size:	Quantity:			
Compreflex Standard Knee	🗆 Left	Item #:			
Color: 🗆 Black 🔲 Beige	Size:	Quantity:			

cumference eft Right	D	5
	Ø Point	• Top of Patella
		• Fibular Head
		30
		Lateral Malleolus Outer ankle bone

Compreflex Standard Knee Size Chart (C1–D)							
Small Medium Large X Large							
D	38–48cm	46–56cm	53-63cm	58–73cm			
C1	Cl 29–39cm 3		39-49cm	44–55cm			
Black	1401-KP	1402-KP	1403-KP	1404-KP			
Beige	1411-KP	1412-KP	1413-KP	1414-KP			



For a PDF of the product ordering form, scan the QR code or visit sigvaris.group/moofermet sigvaris.group/mceforms

Comprefit

Ideal for patients with chronic venous disease or those needing compression therapy following a vascular procedure.



Strong containment, flexible fit

The Comprefit is a non-stretch, highcontaining, inelastic compression garment. Individuals who have undergone a vascular procedure or those that experience extreme fluctuations in limb fluid volume will benefit from the firm containment and the flexibility the slotted closures this garment provides.

Each Comprefit garment features an overlapping band system. This band system mimics the short-stretch bandaging technique; increasing tissue pressure to combat fluctuations in limb fluid volume. The back spine of the garment firmly holds against the back of the limb and works as a stable but comfortable support base.

The Comprefit brand of products includes the Comprefit Plus which pairs the properties of the Comprefit Standard Calf with a foam liner to address the needs of patients with fibrotic or woody limbs.

Each Comprefit garment includes the noncompressive Basic Liner for the protection of the skin.



Ideal for

- · Chronic Venous Disease
- Chronic Venous Insufficiency (CVI) including, but not limited to: ulcer due to venous stasis
- Lymphedema
- \cdot Non-specific or post surgical edema

Inelastic Wraps LOWER EXTREMITY

Optimal fit

The slotted band system provides flexibility and conforming fit

Easy to use Strap ends close

to prevent tangling

Inelastic compression

Provides active, gradient compression for the reduction of edema

Overlapping band system Offers a high level

of containment

Comprefit Standard **CALF & FOOT**

Compression Level







Features

The Comprefit Standard Calf and Foot offers compression in the foot, ankle, and calf. The inelastic calf wrap is paired with the Compreboot and the non-compressive Basic Liner. The Comprefit Standard Calf & Foot is ideal for patients needing a high level of containment

Ideal for

- · Chronic Venous Disease
- · Chronic Venous Insufficiency (CVI) including, but not limited to: ulcer due to venous stasis
- Lymphedema
- · Non-specific or post surgical edema

Includes

- · Comprefit Standard Calf
- Compreboot Standard Foot
- ·1 Pair of non-compressive Basic Liners

Product Selection Tip

May be right for patients with extreme fluctuations in limb fluid volume and those requiring foot compression

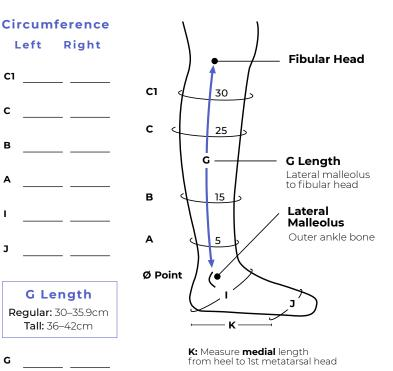






Comprefit Standard **CALF & FOOT**

Patient Name:	Contact Name:
Account Name:	Account #:
Account Phone #:	P.O. #:
Ship Name & Address:	Date:



Product Information

Product includes one Comprefit Standard Calf wrap, one Compreboot Standard Foot wrap, and 1 pair of Basic Liners. The Compreboot Standard Foot wrap included matches the size of the Comprefit Standard Calf wrap selected. Note: If Compreboot needed is a different size, select the Comprefit Standard Calf with separate foot piece.

Color: 🗆 Black 🔲 Beige	Length:	Quantity:
Left Calf	Size:	Item #:
Color: 🗆 Black 📮 Beige	Length:	Quantity:
🔲 Right Calf	Size:	Item #:

Companion Products (sold separately)			
Comprefit Strap Extender	Item #:		
Color: 🗌 Black 🔲 Beige	Quantity:		

Note: Liner and additional Compreboot options available, each sold separately.

Compreboot Standard Foot Size Chart (I–K)						
	Small		Medium / Large		X Large / XX Large	
	Regular	Long	Regular	Long	Regular	Long
I	28–36cm	28–36cm	≤39cm	≤39cm	≤44cm	≤44cm
J	22–26cm	22–26cm	≤30cm	≤30cm	≤33cm	≤33cm
к	14–18cm	19–23cm	18–20cm	23–25cm	20–22cm	25–27cm
Black	1801-BTR	1801-BTL	1803-BTR	1803-BTL	1805-BTR	1805-BTL
Beige	1811-BTR	1811-BTL	1813-BTR	1813-BTL	1815-BTR	1815-BTL

Comprefit Strap Extender Chart						
	1 Strap	10 Straps				
Black	1100-SE1	1100-SEB				
Beige	1110-SE1	1110-SEB				

	Comprefit Standard Calf Regular Size Chart (A–C1)							
		Small	Medium	Large	X Large	XX Large		
	Cl	29–39cm	34–44cm	39–49cm	48–58cm	55–65cm		
ular	С	29–39cm	34–44cm	39–49cm	48–58cm	55–65cm		
Regul	В	24–34cm	29–39cm	33–43cm	41–51cm	44–55cm		
Å	А	20–29cm	21–30cm	25–36cm	32–42cm	33–43cm		
	Black	1101-BKR	1102-BKR	1103-BKR	1104-BKR	1105-BKR		
	Beige	1111-BKR	1112-BKR	1113-BKR	1114-BKR	1115-BKR		

	Comprefit Standard Calf Tall Size Chart (A–C1)							
		Small Tall	Medium Tall	Large Tall	X Large Tall	XX Large Tall		
	CI	29–39cm	34–44cm	39–49cm	48–58cm	55–65cm		
_	с	26–36cm	31–41cm	35–45cm	44–54cm	50–60cm		
Tall	В	21–31cm	25–35cm	30–40cm	36–46cm	40–50cm		
	А	20–29cm	21–30cm	25–36cm	32–42cm	33–43cm		
	Black	1101-BKT	1102-BKT	1103-BKT	1104-BKT	1105-BKT		
	Beige	1111-BKT	1112-BKT	1113-BKT	1114-BKT	1115-BKT		



С

в

Л

G

κ

Comprefit Standard CALF





Features

The Comprefit Standard Calf includes the inelastic calf wrap and a pair of non-compressive Basic Liners. The Comprefit Standard Calf is ideal for patients who require a high level of containment due to fluctuation in limb fluid volume but have no edema in the foot.

Ideal for

- \cdot Chronic Venous Disease
- Chronic Venous Insufficiency (CVI) including, but not limited to: ulcer due to venous stasis
- Lymphedema
- · Non-specific or post surgical edema

Includes

- · Comprefit Standard Calf
- ·1 Pair of non-compressive Basic Liners

Product Selection Tip

May be right for patients with extreme fluctuations in limb fluid volume with exclusion of edema in the foot





Comprefit Standard

Patient Name:	Contact Name:
Account Name:	Account #:
Account Phone #:	P.O. #:
Ship Name & Address:	Date:

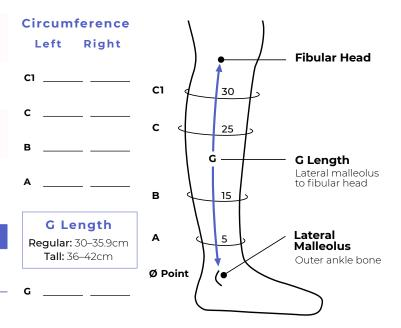
Product Information

Product includes one Comprefit Standard Calf and one pair of non-compressive Basic Liners.

Right Calf	Size:	Item #:
Color: 🗌 Black 🔲 Beige	Length:	Quantity:
Left Calf	Size:	Item #:
Color: 🗌 Black 🔲 Beige	Length:	Quantity:
Companion Products (sole	d separately)	
Comprefit Strap Extender	Size:	Item #:
Color: 🗌 Black 🔲 Beige	Quantity:	
Neter Linen en al Communitoret en tion		narataly.

Note: Liner and Compreboot options available, each sold separately.

Comprefit Strap Extender Chart					
	1 Strap	10 Straps			
Black	1100-SE1	1100-SEB			
Beige	1110-SE1	1110-SEB			



	Comprefit Standard Calf Regular Size Chart (A–C1)								
		Small	Medium	Large	X Large	XX Large			
	Cl	29–39cm	34–44cm	39–49cm	48–58cm	55–65cm			
ar	С	29–39cm	34–44cm	39–49cm	48–58cm	55–65cm			
Regular	В	24–34cm	29–39cm	33–43cm	41–51cm	44–55cm			
۳	А	20–29cm	21–30cm	25–36cm	32–42cm	33–43cm			
	Black	1101-NF-BKR	1102-NF-BKR	1103-NF-BKR	1104-NF-BKR	1105-NF-BKR			
	Beige	1111-NF-BKR	1112-NF-BKR	1113-NF-BKR	1114-NF-BKR	1115-NF-BKR			

	Comprefit Standard Calf Tall Size Chart (A–C1)							
		Small Tall	Medium Tall	Large Tall	X Large Tall	XX Large Tall		
	C1	29–39cm	34–44cm	39–49cm	48–58cm	55–65cm		
_	С	26–36cm	31–41cm	35–45cm	44–54cm	50–60cm		
Tall	В	21–31cm	25–35cm	30–40cm	36–46cm	40–50cm		
	А	20–29cm	21–30cm	25–36cm	32–42cm	33–43cm		
	Black	1101-NF-BKT	1102-NF-BKT	1103-NF-BKT	1104-NF-BKT	1105-NF-BKT		
	Beige	1111-NF-BKT	1112-NF-BKT	1113-NF-BKT	1114-NF-BKT	1115-NF-BKT		



Comprefit Plus **CALF & FOOT**

Compression Level





Features

The Comprefit Plus Calf & Foot pairs the high containing properties of the Comprefit Standard Calf with the stimulating properties of a foam liner. Combined, the calf and foot compression system works to breakdown fibrotic tissue while actively directing lymphatic fluid to the paths optimal for drainage.

Ideal for

- · Chronic Venous Disease
- · Chronic Venous Insufficiency (CVI) including, but not limited to: ulcer due to venous stasis
- Lymphedema
- · Non-specific or post surgical edema

Includes

- · Comprefit Standard Calf
- · Compreboot Standard Foot
- · Open-Cell Flat Foam Liner
- ·1 Pair of non-compressive Basic Liners

Product Selection Tip

May be right for patients with fibrotic limbs and those that experience fluctuations in limb fluid volume







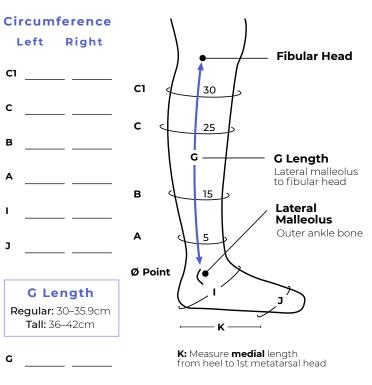
Comprefit Plus

Patient Name:	Contact Name:
Account Name:	Account #:
Account Phone #:	P.O. #:
Ship Name & Address:	Date:

Product Information

Product includes one Comprefit Standard Calf wrap, one flat foam liner, one Compreboot Standard Foot wrap, and 1 pair of Basic Liners. The Compreboot Standard Foot wrap included matches in size of the Comprefit Standard Calf wrap selected.

🗌 Right Calf	Size:	Item #:
Color: Black	Length:	Quantity:
□ Left Calf	Size:	Item #:
Color: Black	Length:	Quantity:
Companion Products (so	old separately)	
Comprefit Strap Extender	Item #:	
Color: 🛛 Black		Quantity:



Compreboot Standard Foot Size Chart (I–K)								
	Small Medium / Large X Large / XX Larg							
	Regular Long		Regular	Long	Regular	Long		
I	28–36cm	28–36cm	≤39cm	≤39cm	≤44cm	≤44cm		
J	22–26cm	22–26cm	≤30cm	≤30cm	≤33cm	≤33cm		
к	14–18cm	19–23cm	18–20cm	23–25cm	20–22cm	25–27cm		
Black	1801-BTR	1801-BTL	1803-BTR	1803-BTL	1805-BTR	1805-BTL		

	Comprefit Plus Calf Regular Size Chart (A–C1)								
		Small	Medium	Large	X Large	XX Large			
L	C1	24–34cm	29–39cm	34–44cm	43–53cm	50–60cm			
ula	С	24–34cm	29–39cm	34–44cm	43–53cm	50–60cm			
Reg	В	19–29cm	24–34cm	28–38cm	36–46cm	39–50cm			
-	А	15–24cm	16–25cm	20–31cm	27–37cm	28–38cm			
	Black	1101-BPR	1102-BPR	1103-BPR	1104-BPR	1105-BPR			

Comprefit Strap Extender Chart					
	1 Strap	10 Straps			
Black	1100-SE1	1100-SEB			

	Comprefit Plus Calf Tall Size Chart (A–C1)							
		Small Tall	Medium Tall	Large Tall	X Large Tall	XX Large Tall		
	C1	24–34cm	29–39cm	34–44cm	43–53cm	50–60cm		
Tall	С	21–31cm	26–36cm	30–40cm	39–49cm	45–55cm		
	В	16–26cm	20–30cm	25–35cm	31–41cm	35–45cm		
	А	15–24cm	16–25cm	20–31cm	27–37cm	28–38cm		
	Black	1101-BPT	1102-BPT	1103-BPT	1104-BPT	1105-BPT		



κ

Comprefit Standard

Compression Level

Colors





Features

Comprefit Standard Thigh provides compression to the thigh. The product includes a Belt and Hip Attachment to secure the product in place for all-day wear.

Pair the Comprefit Standard Thigh with a knee garment (sold separately) for complete upper leg compression.

Ideal for

- · Chronic Venous Disease
- Chronic Venous Insufficiency (CVI) including, but not limited to: ulcer due to venous stasis
- Lymphedema
- · Non-specific or post surgical edema

Includes

- · Comprefit Standard Thigh
- \cdot Belt and Hip Attachment
- ·1 Pair of non-compressive Cotton Liners

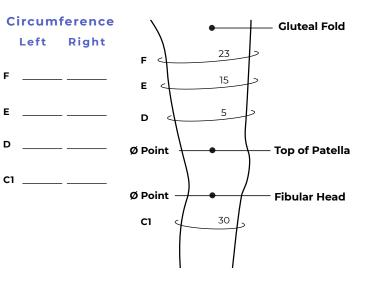
Product Selection Tip

May be right for patients with chronic edema in the upper leg



Comprefit Standard THIGH

Patient Name:	Contact Name:
Account Name:	Account #:
Account Phone #:	P.O. #:
Ship Name & Address:	Date:



Product Information

Companion Products (sold separa

Item #:

Item #:

Item #:

Item #:

Compreknee Standard

Compreflex Standard Knee

Size:

Size:

Size:

Size:

Product includes one Comprefit Standard Thigh wrap, one pair of Cotton Liners, and one Belt and Hip attachment.

Right Thigh	Size:	ltem #:
Color: 🗆 Black 🔲 Beige	Quantity:	
Left Thigh	Size:	Item #:
Color: 🔲 Black 🔲 Beige	Quantity:	

rately)	Comprefit Standard Thigh Size Chart (D–F)					
Color: 🗌 Black 🔲 Beige		Small	Medium	Large		
Quantity:	F	48–58cm	56–66cm	64–74cm		
Quantity:	E	43–53cm	51–61cm	58–68cm		
	D	38–48cm	46–56cm	53–63cm		
Color: 📙 Black 🔲 Beige	Black	1101-TC	1102-TC	1103-TC		
Quantity:	Beige	1111-TC	1112- TC	1113-TC		
Quantity:						

F

Compreflex Standard Knee Size Chart (C1–D)							
	Small Medium Large X Large						
D	38–48cm	46–56cm	53-63cm	58–73cm			
C1	29–39cm	34–44cm	39-49cm	44–55cm			
Black	1401-KP	1402-KP	1403-KP	1404-KP			
Beige	1411-KP	1412-KP	1413-KP	1414-KP			

Compreknee Size Chart (C1–D)						
Small Medium Large / X L						
D	38–48cm	46–56cm	53–73cm			
C1	29–39cm	34–44cm	39–65cm			
Standard (Closed Patella)						
Black	1101-KP	1102-KP	1103-KP			
Beige	1111-KP	1112-KP	1113-КР			



For a PDF of the product ordering form, scan the QR code or visit sigvaris.group/mceforms

X Large

74–84cm

68–78cm

63–73cm

1104-TC

1114-TC

Coolflex

Ideal for patients needing a lightweight compression garment with fragile or broken skin.




Lightweight, breathable compression wear

Coolflex is a lightweight compression device, optimal for individuals with fragile or broken skin. Made of a non-stretch mesh material, the Coolflex transfers heat and wicks away moisture, leaving the skin cool and dry.

Ideal for both venous and lymphatic limb disorders, the garments are available in standard and max sizing and can accommodate limbs that feature disproportionately small ankles with a larger calf.

Each Coolflex calf garment includes the unique, EZ-Close™ pressure system. The EZ-Close pressure system is positioned laterally, allowing the patient to apply the product without bending forward. The bands of the closure system are made to an optimal length, making them easy to grip and close using minimal hand strength and little dexterity.

The features of the closure system, along with the built-in guidelines for application, promote independence and encourage improved patient outcomes.



Ideal for

- Chronic Venous Disease
- Chronic Venous Insufficiency (CVI) including, but not limited to: ulcer due to venous stasis
- Fragile, sensitive skin
- Lymphedema
- Lipedema

This product is patent pending.

Inelastic Wraps LOWER EXTREMITY



The Spacer Fabric is designed to be highly breathable for cool-wearing comfort

One-Handed Donning

EZ-Close Pressure System of eight tabs makes one-handed, lateral donning simple, even for patients with dexterity issues

Innovative Design

Durable, metal hook closures for maximum strength and durability



Accurate compression is easy with the Coolflex

The integrated EZ-Close Pressure System has visual indicators for the accurate delivery of 20–30mmHg, 30–40mmHg, or 40–50mmHg on each tab

us_orders@sigvaris.com P: 800-322-7744 · F: 800-481-5488

Coolflex Standard

Compression Level

Color





Features

The Coolflex Standard Calf includes the inelastic calf wrap and a pair of non-compressive Basic Liners.

Ideal for

- · Chronic Venous Disease
- Chronic Venous Insufficiency (CVI) including, but not limited to: ulcer due to venous stasis
- Fragile, sensitive skin
- Lymphedema
- Lipedema

Includes

- · Coolflex Standard Calf
- ·1 Pair of non-compressive Basic Liners

Product Selection Tip

May be right for patients with active venous leg ulcers and recurring ulcers or those with a small ankle and a large calf





Coolflex Standard CALF

Patient Name:	Conta	ct Name:	Circumference Left Right			– Fibular Head
Account Name:	Αссоι	int #:	сі	CI	30	
Account Phone #:	P.O. #		с в	с	25	
Ship Name & Address:	Date:		A	в		 G Length Lateral malleolus to fibular head
Product Information			G Length Regular: 30–35.9cm	A	5	 Lateral Malleolus
Product includes one Coolflex Star Basic Liners.	ndard Calf and one	oair of non-compressive	Tall: 36–42cm	Ø Po	oint	Outer ankle bone
Right Calf	Size:	Item #:	G			\square
Color: Black	Length:	Quantity:	_			
Left Calf	Size:	Item #:				
Color: Black	Length:	Quantity:	_			

Note: Liner and foot compression options available, each sold separately.

	Coolflex Standard Calf Size Chart (A–C1) (Available in Black Only)							
	Small Small Medium / Medium / Large Max							
	CI	28–39cm	35–50cm	34–50cm	45–64cm	45–64cm		
	С	28–39cm	35–50cm	34–50cm	45–64cm	45–64cm		
	B 23–33cm		27–38cm	29–43cm	35–49cm	37–54cm		
	А	16–26cm	16–26cm	23–33cm	23–33cm	30–42cm		
	Black							
eft	Regular	2101-NF-BKR-L	2101-NF-BMR-L	2103-NF-BKR-L	2103-NF-BMR-L	2105-NF-BKR-L		
Ľ	Tall	2101-NF-BKT-L	2101-NF-BMT-L	2103-NF-BKT-L	2103-NF-BMT-L	2105-NF-BKT-L		
ght	Regular	2101-NF-BKR-R	2101-NF-BMR-R	2103-NF-BKR-R	2103-NF-BMR-R	2105-NF-BKR-R		
Rig	Tall	2101-NF-BKT-R	2101-NF-BMT-R	2103-NF-BKT-R	2103-NF-BMT-R	2105-NF-BKT-R		



Compreboot Lite Foot





Features

- Ultra-thin profile that easily fits into most footwear
- Highly adjustable design may be trimmed to fit
- Provides mild therapeutic compression

Color







Compreboot Standard Foot -



Features

- Four-way stretch for firm compression around ankle
- Ideal for mild to moderate chronic edema
- \cdot Low stretch material conforms to foot shape

Colors



Compreboot Plus Foot



Features

- · Chip foam lining creates high / low pressure ridges
- Removable gripper patches provide traction
- Provides moderate therapeutic compression

Color



Coolflex Standard Foot

Variable compression

Features

- · Low profile design allows boot to fit in most footwear*
- Spacer Fabric is highly breathable for cool-wearing comfort
- Durable metal clasps for closure

Color







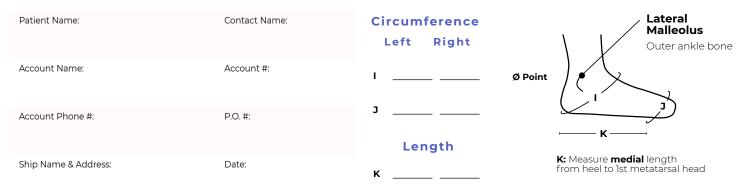
Foot compression garments are pictured with the Basic Liner. Basic Liner is not included.







Foot Compression Wear



Product Information

Compreboot Lite Foot	Right	
Color: Black Size:	ltem #:	Quantity:
Color: Black Size:	Item #:	Quantity:
Compreboot Standard Foot	☐ Right Size:	ltem #: Quantity:
Compreboot Standard Foot	Left Size:	ltem #: Quantity:
Compreboot Plus Foot	□ Right	Quantity:
Compreboot Plus Foot	Left	Quantity.
Color: Black Size:	ltem #:	Quantity:
Coolflex Standard Foot	🗌 Right	
Coolflex Standard Foot Color: Black Size:	Right Right	Quantity:
	5	Quantity:

Coolflex Standard Foot Size Chart (I–K) (Available in Black Only)						
	Sm	nall	Medium	/ Large	X Large /	XX Large
	Regular	Long	Regular	Long	Regular	Long
I	28–38cm	28–38cm	30–43cm	30–43cm	34–49cm	34–49cm
J	22–26cm	22–26cm	25–30cm	25–30cm	28–33cm	28–33cm
к	14–18cm	19–21cm	18–20cm	21–23cm	20–22cm	23–25cm
			Le	eft		
Black	2101-BTR-L	2101-BTL-L	2103-BTR-L	2103-BTL-L	2105-BTR-L	2105-BTL-L
Right						
Black	2101-BTR-R	2101-BTL-R	2103-BTR-R	2103-BTL-R	2105-BTR-R	2105-BTL-R

us_orders@sigvaris.com P: 800-322-7744 · F: 800-481-5488

Measuring Instructions Foot Size:

I: Measure circumference of ankle bend and heel J: Measure circumference across metatarsal heads K: Measure length from heel to 1st metatarsal head

Compreboot Lite Foot Size Chart (I–K) (Available in Black Only)				
	Small / Med	X Large /	XX Large	
	Regular	Long	Regular	Long
I	28–36cm	28–36cm	≤44cm	≤44cm
J	22–26cm	22–26cm	≤33cm	≤33cm
к	14–18cm	19–23cm	20–22cm	25–27cm
Black	1803-BLR	1803-BLL	1805-BLR	1805-BLL

Compreboot Standard Foot Size Chart (I–K)						
	Small		Medium / Large		X Large / XX Large	
	Regular	Long	Regular	Long	Regular	Long
I	28–36cm	28–36cm	≤39cm	≤39cm	<u>≤</u> 44cm	<u>≤</u> 44cm
J	22–26cm	22–26cm	≤30cm	≤30cm	≤33cm	≤33cm
к	14–18cm	19–23cm	18–20cm	23–25cm	20–22cm	25–27cm
Black	1801-BTR	1801-BTL	1803-BTR	1803-BTL	1805-BTR	1805-BTL
Beige	1811-BTR	1811-BTL	1813-BTR	1813-BTL	1815-BTR	1815-BTL

Compreboot Plus Foot Size Chart (I–K) (Available in Black Only)						
	Sm	all	Medium / Large		X Large / XX Large	
	Regular	Long	Regular	Long	Regular	Long
I	28–36cm	28–34cm	≤39cm	≤39cm	≤44cm	≤44cm
J	22–26cm	22–25cm	≤30cm	≤28cm	≤33cm	≤33cm
к	14–18cm	19–23cm	18–20cm	23–25cm	20–22cm	25–27cm
Black	1801-BPR	1801-BPL	1803-BPR	1803-BPL	1805-BPR	1805-BPL



Compreflex Standard Knee -

-0-

20–50mmHg

Features

- Provides accurate, inelastic compression levels of 20–50mmHg
- Includes inner donning sleeve for easy application
- Product includes a Butterfly Strap for difficult to compress areas

Colors





Compreknee Standard Knee

Variable compression

Features

- \cdot Garment covers the knee, providing full coverage
- Straps provide a full-range of adjustment to create a comfortable fit
- · Conforming material for a firm secure fit

Colors





Knee Compression Wear

Patient Name:	Contact Name:	Circumference Left Right		5	
Account Name:	Account #:	D	D Ø Point		Top
Account Phone #:	P.O. #:	C1		• - {	Fib
Ship Name & Address:	Date:		C1 <	30	

Product Information			
Compreknee Standard	🗌 Right	Item #:	
Color: 🗆 Black 🔲 Beige	Size:	Quantity:	
Compreknee Standard	🗆 Left	Item #:	
Color: 🗆 Black 🛛 Beige	Size:	Quantity:	
Compreflex Standard Knee	🗆 Right	Item #:	
Color: 🗆 Black 🔲 Beige	Size:	Quantity:	
Compreflex Standard Knee	🗆 Left	Item #:	
Color: 🗆 Black 🔲 Beige	Size:	Quantity:	

ft	Right	D	5	
		Ø Point	Top of Patella	à
			• Fibular Head	
		C1	30	
			Lateral Malleolus Outer ankle b	one

Compreflex Standard Knee Size Chart (C1–D)				
	Small	Medium	Large	X Large
D	38–48cm	46–56cm	53-63cm	58–73cm
C1	29–39cm	34–44cm	39-49cm	44–55cm
Black	1401-KP	1402-KP	1403-KP	1404-KP
Beige	1411-KP	1412-KP	1413-KP	1414-KP

Compreknee Size Chart (CI–D)				
	Small	Medium	Large / X Large	
D	38–48cm	46–56cm	53–73cm	
C1	29–39cm	34–44cm	39–65cm	
	Stand	dard (Closed Patella))	
Black	1101-KP	1102-KP	1103-KP	
Beige	1111-KP	1112-KP	1113-KP	



For a PDF of the product ordering form, scan the QR code or visit sigvaris.group/moefermer sigvaris.group/mceforms



Sigvaris Lymphedema Wear

Upper Extremity solutions for patients with Lymphedema

Lymphedema in the upper extremity can be particularly challenging. Excess lymphatic fluid in the upper extremities limits function, impacts range of motion, and adds complexity to the simplest of tasks. These challenges directly impact the quality of life for patients.

Sigvaris has developed garments for the upper extremities that offer mild to moderate compression, are easy to apply, and include comfortable features that may help improve quality of life.

Neck and Mandible

Compression LevelColor8–10mmHgImage: ColorBlack

Features

The Neck and Mandible Pad is made from soft materials that conform to the mandible and neck. The Neck and Mandible Pad provides mild compression and uses easily adjustable straps that secure the garment in place.

Ideal for

• Lymphedema

· Post-surgical or non-specific edema

Includes

 $\cdot\, {\sf Neck}$ and Mandible Pad

Product Selection Tip

May be right for patients needing compression following head and neck surgery or radiation therapy





Directional channels

Channel formations facilitate efficient lymph drainage

Foam chips

Open-cell foam chips massage superficial lymphatics

Neck and Mandible

Patient Name:	Contact	Name:	Circumference		
Account Name:	Account	: #:	Head		– Head
Account Phone #:	P.O. #:		Neck	11 3	
Ship Name & Address:	Date:			R	
Product Information					
Product includes one Neck a	and Mandible Pad.			e s	– Neck
Neck & Mandible	Color: Black				HEEK
Size:	Quantity:	Item #:			

Measuring	Instructions

Head:

Measure the circumference by encircling the head; beginning at the top, moving below the chin; and finishing at the top of the head.

Neck:

Measure circumference at largest part of neck.

Neck & Mandible Pad Sizing Chart (Available in Black Only)						
	Small Medium Large X Large					
Head	46–56cm	52–62cm	56–66cm	58–68cm		
Neck	28–33cm	33–38cm	38–43cm	43–58cm		
Black	2231-NM	2232-NM	2233-NM	2234-NM		



Comprevest



Features

The Comprevest offers mild to moderate compression to the chest and back. Designed with features for an improved fit and overall comfort; the Comprevest includes wide straps and adjustable hook closures. The Comprevest is offered in sizes Small to XX-Large with cup sizes A/B–DD.

For added stimulation of the effected area, pair the Comprevest with the Chip Pad Bra. With chip foam sewn into channels, the Chip Pad Bra massages and breaks down fibrotic tissue caused by edema or radiation, while the channeling directs the fluid for drainage. The Chip Pad Bra is designed to be inserted into the interior side pocket of the Comprevest.

Ideal for

- Post-surgical procedures including mastectomy, lumpectomy or radical reconstruction
- Lymphedema

Includes

Comprevest

Product Selection Tip

May be helpful for post-mastectomy patients





- Anterior hook adjustment for optimal fit
- Straps are easily adjusted
- Interior pockets hold Chip Pad Bra or prosthetic insert



Chip Pads Chip Pad bra is easily inserted into the interior side pocket of the comprevest



Chip Pad Bra Half Cup: 20cmX20cm Extension: 15cm Total Length: 35cm Width: 14cm



Chip Pad Bra Full Cup: 20cmX20cm Extension: 30cm Total Length: 50cm Width: 14cm

Comprevest

Patient Name:	Contact Name:	Step One Measure the circumference in inches at the fullest part	\bigwedge
Account Name:	Account #:	of bust.	
Account Phone #:	P.O. #:	Bust Size	
Ship Name & Address:	Date:	Step Two	$ \longrightarrow $

Product Information						
Product includes one Comprevest.						
Comprevest	Cup Size:	Item #:				
Color: 🗌 Black 🔲 White	Band Size:	Quantity:				
Companion Products (sold separately)						
🛛 Chip Pad Bra Half		Item #:				
Color: 🗌 Black 🔲 White		Quantity:				
🗌 Chip Pad Bra Full		Item #:				
Color: 🗆 Black 🛛 White		Quantity:				

Measure the circumference in inches directly under the bust.



	Cup Size:		Item #:	
te	Band Size:		Quantity:	Ste
s (solo	d separate	ly)		Dete
		ltem #:		the b
'hite		Quantity:		

ep Three

Band Size

ermine the cup by subtracting band from the bust.



2" or less = **A/B** 2" - 4" = **C/D** 4" - 6" = **DD/DDD**

Caution: Elastic band contains natural rubber latex.

Chip Pad Bra Size Chart				
Size Single				
Black				
Half	2230-BRH			
Full 2230-BRF				
W	hite			
Half 2280-BRH				
Full	2280-BRF			

	Comprevest Size Chart						
		Small	Medium	Large	X Large	XX Large	
	Band Size	28–30in	32–34in	36–38in	40–42in	44–46in	
	Cup Size						
	A/B	2201-BRR-A	2202-BRR-A	2203-BRR-A	2204-BRR-A	2205-BRR-A	
Black	C/D	2201-BRR-C	2202-BRR-C	2203-BRR-C	2204-BRR-C	2205-BRR-C	
B	DD/DDD	2201-BRR-D	2202-BRR-D	2203-BRR-D	2204-BRR-D	2205-BRR-D	
9	A/B	2281-BRR-A	2282-BRR-A	2283-BRR-A	2284-BRR-A	2285-BRR-A	
White	C/D	2281-BRR-C	2282-BRR-C	2283-BRR-C	2284-BRR-C	2285-BRR-C	
>	DD/DDD	2281-BRR-D	2282-BRR-D	2283-BRR-D	2284-BRR-D	2285-BRR-D	



Chipsleeve Standard





Features

Chipsleeve garments are made for the upper and lower extremity. Filled with chipped foam and designed with directional channels, each garment works to efficiently direct lymph fluid and promote drainage. Patients with fibrotic limbs will enjoy the comfortable fit and massaging effect of the chip foam filled garment.

The Chipsleeve Standard Arm provides mild to moderate gradient compression from the hand to the axilla. The product includes an Oversleeve, which is a high-stretch cover that improves the product fit, increasing the level of compression. Use the garment as a liner for bandaging or as an independent compression solution.

Ideal for

- Lymphedema
- Fibrotic tissue

Includes

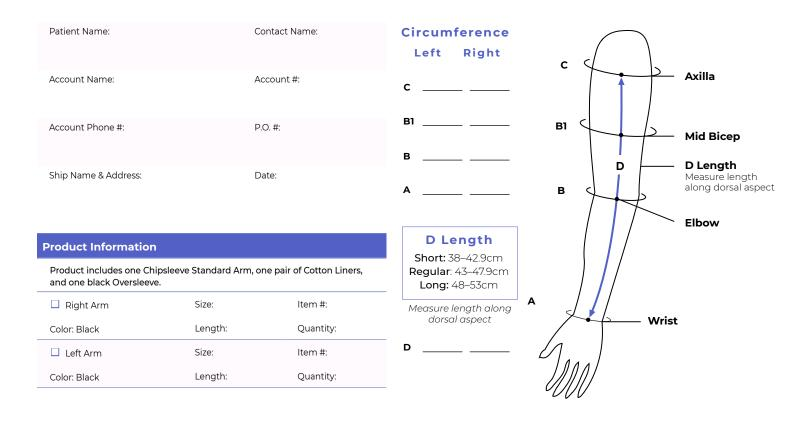
- Chipsleeve Arm
- · Oversleeve (Black)
- · 1 Pair of non-compressive Cotton Liners

Product Selection Tip

May be right for patients requiring a nighttime garment for the management of lymphedema



Chipsleeve Standard



Oversleeve Arm Size Chart						
Color	Small	Medium	Large	X Large	XX Large	
Black	1801-ARR	1802-ARR	1803-ARR	1804-ARR	1805-ARR	

Chipsleeve Standard Arm Size Chart (A–C) (Available in Black Only)						
	Small	Medium	Large	X Large	XX Large	
С	23–32cm	28–37cm	33–43cm	39–49cm	44–54cm	
Bl	22–30cm	26–34cm	30–39cm	35–44cm	39–49cm	
В	20–27cm	24–31cm	28–35cm	32–39cm	36–43cm	
А	14–17cm	15–18cm	16–19cm	18–20cm	19–22cm	
	Left					
Short	2631-ARS-L	2632-ARS-L	2633-ARS-L	2634-ARS-L	2635-ARS-L	
Regular	2631-ARR-L	2632-ARR-L	2633-ARR-L	2634-ARR-L	2635-ARR-L	
Long	2631-ARL-L	2632-ARL-L	2633-ARL-L	2634-ARL-L	2635-ARL-L	
		R	ight			
Short	2631-ARS-R	2632-ARS-R	2633-ARS-R	2634-ARS-R	2635-ARS-R	
Regular	2631-ARR-R	2632-ARR-R	2633-ARR-R	2634-ARR-R	2635-ARR-R	
Long	2631-ARL-R	2632-ARL-R	2633-ARL-R	2634-ARL-R	2635-ARL-R	

Note: This product has a manufacturing and shipping lead time of up to 10 days.

us_orders@sigvaris.com P: 800-322-7744 · F: 800-481-5488



Medaform Standard





Features

The Medaform Standard Arm provides firm gradient compression from the hand to the axilla. The Medaform Standard Arm includes the Medahand. The Medahand provides comfortable moderate compression for the hand.

Ideal for

- Lymphedema
- Fibrotic tissue

Includes

- Medaform Standard Arm (upgraded Hand options are available at an additional cost)
- Medahand
- · 1 Pair of non-compressive Cotton Liners
- Donning Loop
- Unistrap

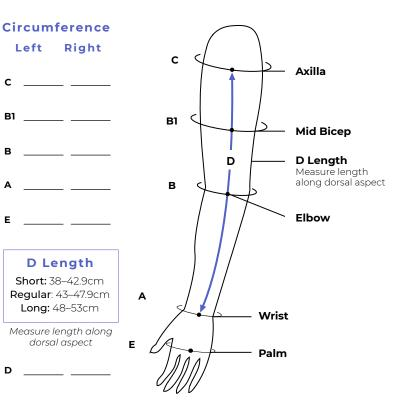
Product Selection Tip

May be right for patients with moderate to severe lymphedema



Medaform Standard ARM

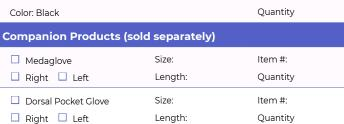
Patient Name:	Contact Name:
Account Name:	Account #:
Account Phone #:	P.O. #:
Ship Name & Address:	Date:



Product Information

Product includes one Medaform, one Medahand, one Unistrap, one Donning Loop, and one pair of Cotton Liners. Note: Unless size is specified, the Medahand included will match the size of the Medaform selected.

Right Arm Color: Blue & Black	Size: Length:	ltem #: Quantity
Right Hand Color: Black	Size:	ltem #: Quantity
Left Arm Color: Blue & Black	Size: Length:	ltem #: Quantity
Left Hand Color: Black	Size:	ltem #: Quantity



Hand Size Chart (A– E) (Available in Black Only)							
	Small	Medium	Large	X Large			
E	15–19cm	19–22cm	22–26cm	26–29cm			
А	14–20cm	16–22cm	18–24cm	20–26cm			
Black	Medahand						
Right	1201-HDR-R	1202-HDR-R	1203-HDR-R	1204-HDR-R			
Left	1201-HDR-L	1202-HDR-L	1203-HDR-L	1204-HDR-L			
Black		Medaglove					
Right	1201-GLR-R	1202-GLR-R	1203-GLR-R	1204-GLR-R			
Left	1201-GLR-L	1202-GLR-L	1203-GLR-L	1204-GLR-L			
Black	Dorsal Pocket Glove						
Right	1201-DGR-R	1202-DGR-R	1203-DGR-R	1204-DGR-R			
Left	1201-DGR-L	1202-DGR-L	1203-DGR-L	1204-DGR-L			

		Arm Size Ch a in Blue & Bla			
		Small	Medium	Large	X Large
	С	23–32cm	28–37cm	33–43cm	39–49cm
	B1	22–30cm	26–34cm	30–39cm	35–44cm
	В	20–27cm	24–31cm	28–35cm	32–39cm
	А	14–17cm	15–18cm	16–19cm	18–20cm
	Blue & Black				
	Short	1201-ARS-L	1202-ARS-L	1203-ARS-L	1204-ARS-L
Left	Regular	1201-ARR-L	1202-ARR-L	1203-ARR-L	1204-ARR-L
	Long	1201-ARL-L	1202-ARL-L	1203-ARL-L	1204-ARL-L
÷	Short	1201-ARS-R	1202-ARS-R	1203-ARS-R	1204-ARS-R
Right	Regular	1201-ARR-R	1202-ARR-R	1203-ARR-R	1204-ARR-R
ц	Long	1201-ARL-R	1202-ARL-R	1203-ARL-R	1204-ARL-R

Note: This product has a manufacturing and shipping lead time of up to 10 days.



в

Е

D

Compreflex Standard





Features

The Compreflex Standard Arm is an inelastic compression device for the arm. The device features an attached inner sleeve for easy application and the patented 90° Flexi-Zone™ for improved movement at the elbow. The Compreflex Standard Arm may be paired with the Dorsal Pocket Glove or Secure Gauntlet for compression in the hand.

Ideal for

- Lymphedema
- · Post-surgical edema
- Non-specific edema

Includes

- · Compreflex Standard Arm
- · 1 Pair of non-compressive Cotton Liners
- •1 Butterfly Strap

Product Selection Tip

May be right for patients with lymphedema of the arm



Note: Hand compression wear sold separately



Dorsal Pocket Glove



Secure Gauntlet

Compreflex Standard

Patient Name:	Conta	ct Name:	Circumference Left Right	c <		
Account Name:	Accou	nt #:	c			Axilla
Account Phone #:	P.O. #:		B1 B	ВІ		Mid Bicep
Ship Name & Address:	Date:		A	в		D Length Measure length along dorsal aspect
Product Information			E			Elbow
Product includes one Compref	lex Standard Arm and or	ne pair of Cotton Liners.	D Length			
🗆 Right Arm	Size:	Item #:	Short: 38–42.9cm Regular : 43–47.9cm	A		
Color: 🗌 Black 🔲 Beige	Length:	Quantity:	Long: 48–53cm		Wrist	
Left Arm	Size:	Item #:	Measure length along dorsal aspect	EA	Palm	
Color: 🗆 Black 🔲 Beige	Length:	Quantity:	_ D	- IAAAT	Paim	
Companion Products (so	ld separately)			0000		
Dorsal Pocket Glove	Size:	ltem #:				
□ Right Hand	Quantity:					
			-			

	r sal Pocket Glove Size Chart (A– E) ailable in Black Only)									
	Small	X Large								
E	15–19cm	19–22cm	22–26cm	26–29cm						
А	14–20cm	16–22cm	18–24cm	20–26cm						
Black										
Right	1201-DGR-R	1202-DGR-R	1203-DGR-R	1204-DGR-R						
Left	1201-DGR-L	1202-DGR-L	1203-DGR-L	1204-DGR-L						

Quantity:

Compre	flex Standard	Arm Size Char	t (A–C)		
	Small	Large	X Large		
С	23–32cm	28–37cm	33–43cm	39–49cm	
Bl	22–30cm	26–34cm	30–39cm	35–44cm	
В	20–27cm	24–31cm	28–35cm	32–39cm	
А	14–19cm	15–20cm	16–21cm	18–23cm	
Black					
Short	1401-ARS	1402-ARS	1403-ARS	1404-ARS	
Regular	1401-ARR	1402-ARR	1403-ARR	1404-ARR	
Long	1401-ARL	1402-ARL	1403-ARL	1404-ARL	
Beige					
Short	1411-ARS	1412-ARS	1413-ARS	1414-ARS	
Regular	1411-ARR	1412-ARR	1413-ARR	1414-ARR	
Long	1411-ARL	1412-ARL	1413-ARL	1414-ARL	

🗌 Left Hand



Coolflex Standard ARM

Compression Level 20-40mmHg



Features

The Coolflex Standard Arm is ideal for individuals managing lymphedema following mastectomy or other surgical intervention. The garment is made of a lightweight, cooling material that transfers heat and releases moisture away from the skin, leaving it cool and dry. The Coolflex material has two layers which gives it a cushioned feel and helps to protect and provide support the limb.

The product features an easy to grip closure system with hooks for simple, independent donning. The unique pleated elbow design contains a stretch panel to encourage a full range of motion for comfortable all-day wear.

Pair the Coolflex Standard Arm with the Dorsal Pocket Glove for compression to the hand.

Ideal for


- · Lymphedema
- · Post-surgical edema
- · Non-specific edema

Includes

- · Coolflex Standard Arm
- ·1 Pair of non-compressive Cotton Liners

Product Selection Tip

Select the Coolflex Standard Arm for post mastectomy patients



Note: Hand compression wear sold separately







Secure Gauntlet

Coolflex Standard

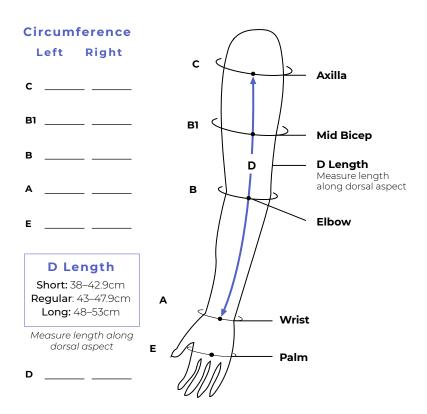
Patient Name:	Contact Name:
Account Name:	Account #:
Account Phone #:	P.O. #:
Ship Name & Address:	Date:

Product Information

Product includes one Coolflex Standard Arm and one pair of Cotton Liners.

🔲 Right Arm	Size:	Item #:				
Color: 🗌 Black 🔲 Beige	Length:	Quantity:				
Left Arm	Size:	Item #:				
Color: 🗌 Black 🔲 Beige	Length:	Quantity:				
Companion Products (sold separately)						
Dorsal Pocket Glove	Size:	Item #:				
📙 Right Hand	Quantity:					
Right Hand Dorsal Pocket Glove	Size:	ltem #:				

	Pocket Glove Size Chart (A– E) ele in Black Only)									
	Small	Large	X Large							
E	15–19cm	19–22cm	22–26cm	26–29cm						
А	14–20cm	16–22cm	18–24cm	20–26cm						
Black										
Right	1201-DGR-R	1202-DGR-R	1203-DGR-R	1204-DGR-R						
Left	1201-DGR-L	1202-DGR-L	1203-DGR-L	1204-DGR-L						



Coolflex Standard Arm Size Chart (A–C) (Available in Black Only)									
Small Medium Large X Large									
С	23–32cm	28–37cm	33–43cm	39–49cm					
B1	22–30cm	26–34cm	30–39cm	35–44cm					
В	20–27cm	24–31cm	28–35cm	32–39cm					
А	14–19cm	15–20cm	16–21cm	18–23cm					
		Right							
Short	2101-ARS-R	2102-ARS-R	2103-ARS-R	2104-ARS-R					
Regular	2101-ARR-R	2102-ARR-R	2103-ARR-R	2104-ARR-R					
Long	2101-ARL-R	2102-ARL-R	2103-ARL-R	2104-ARL-R					
		Left							
Short	2101-ARS-L	2102-ARS-L	2103-ARS-L	2104-ARS-L					
Regular	2101-ARR-L	2102-ARR-L	2103-ARR-L	2104-ARR-L					
Long	2101-ARL-L	2102-ARL-L	2103-ARL-L	2104-ARL-L					





Specialty secure armsleeve, glove, and gauntlet 560

The Secure Armsleeve combines compression and containment with comfort and durability that's optimal for managing lymphedema.

Compression Level



Features and Benefits

- More graduated compression and containment than traditional garments
- Full-fingered Glove and Gauntlet available
- Provides UPF 50+ sun protection

Fiber Content

- 78% Nylon, 22% Spandex (Armsleeve)
- 60% Nylon, 40% Spandex (Glove, Gauntlet)
- Non-latex

Best Suited for

- Chronic edema
- Lymphedema that is well-managed
- Post-operative edema
- Post-mastectomy care



Silicone band grip-top





Rose



562GM78: Gauntlet Medium in Beige

562FM78: Glove Medium in Beige

2 Crassialtar

Specialty secure armsleeve, glove, and gauntlet 560

Jizing																				
	Small		Medium			Large			X Large				XX Large							
Wrist	5.5"–6.5" 6.5"–7" (14–16cm) (16–18cm)		7"–8" (18–20cm)		8"–9" (20–23cm)			9"–10" (23–26cm)												
	Ave	rage	F	ull	Ave	rage	Fu	III	Ave	rage	F	ull	Ave	rage	F	ull	Ave	rage	Fu	ıll
Elbow	8"- 20-2	10" 6cm	-	13.5" 4cm	9"- 1 23–2		11.5"- 29–3		10"- 26-3		12.5" 32–4	- 15.5" Ocm	11.5"- 29–3			-16.5" 2cm		- 14.5" 7cm	14.5" - 37–4	- 17.5" .5cm
	Ave	rage	F	ull	Ave	rage	Fu	II	Ave	rage	F	ull	Ave	rage	F	ull	Ave	rage	Fu	IIL
Upper Arm	10"- 26–3			- 15.5" Ocm	11.5"- 29–3	- 14.5" 7cm	14.5' 37–4	'–17" 3cm	12.5" - 32–4			'–18" ⊧6cm	13.5" - 34–4	- 16.5" -2cm	16.5' 42–4	'–19" ⊦8cm		- 17.5" 5cm		-20.5" 2cm
Arm	Short	Long	Short	Long	Short	Long	Short	Long	Short	Long	Short	Long	Short	Long	Short	Long	Short	Long	Short	Long
Length	≤17" (43cm)	>17" (43cm)	≤17" (43cm)	>17" (43cm)	≤17" (43cm)	>17" (43cm)	≤17" (43cm)	>17" (43cm)	≤17" (43cm)	>17" (43cm)	≤17" (43cm)	>17" (43cm)	≤17" (43cm)	>17" (43cm)	≤17" (43cm)	>17" (43cm)	≤17" (43cm)	>17" (43cm)	≤17" (43cm)	>17" (43cm)
Size	S1	S2	S 3	S4	M1	M2	M3	M4	LI	L2	L3	L4	X1	X2	X3	X4	G1	G2	G3	G4

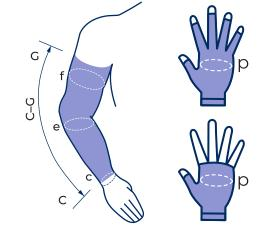
Sizing Chart Hand

Sizing Chart Arm

	X Small	Small	Medium	Large	X Large	XX Large
Palm Circumference	6"–6.5" (16–17cm)	7"–7.5" (18–19cm)	8"–8.5" (20–21cm)	8.5"–9" (22–23cm)	9.5"–10" (24–25cm)	10.5"–11" (26–28cm)
Size	XS	S	м	L	XL	G

Styles

Sleeve, Glove, and Gauntlet = ●	Dusty Rose 65	Beige 78	Cocoa 84	Black 99
Armsleeve (A)	•	•	•	•
Glove (F)	•	•	•	•
Gauntlet (G)	•	•	•	•



Armsleeve									
Produc	t Code	Exampl	e: 561AL	.265					
Series	mmHg	Style	Sizo	Color					

Series	mmHg Level	Style	Size	Color
56	1	Α	L2	65

us_orders@sigvaris.com P: 800-322-7744 · F: 800-481-5488

CloveProduct Code Example: 562FM78SeriesmmHg
LevelStyleSizeColor562FM78

Gauntlet Product Code Example: 562GM78

Series	mmHg Level	Style	Size	Color
56	2	G	м	78

Medahand

Variable compression



Black

Features

- · Open-cell foam chips to gently massage tissue
- \cdot Conforming design to ensure proper fit and gradient compression
- · Breathable, moisture-wicking, anti-odor, and soil-release fabric
- Effective as a compression garment or bandage liner where fingers are minimally or not affected by edema



Medaglove



Black





Features

- · Conforming design with finger separation ensures proper fit
- · Open-cell foam chips gently massage tissue
- Gradient compression from fingers to wrist
- Effective as a compression garment or bandage liner where fingers are affected by edema
- · Breathable, moisture-wicking, anti-odor, and soil-release fabric



Dorsal Pocket Glove





Color

Black

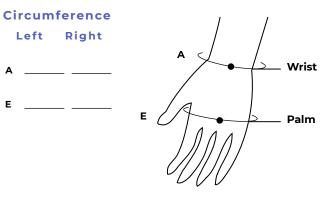
Features

- \cdot Ultra-thin profile for full hand function during use
- Full finger compression with doffing loops for easy application and removal
- Dorsal pocket holds Chip Pad Dorsum (sold separately) or other therapeutic insert
- · Palm pad provides soft, mild compression



Hand Compression Wear

Patient Name:	Contact Name:
Account Name:	Account #:
Account Phone #:	P.O. #:
Ship Name & Address:	Date:



Α

Е

Product Information		
Medahand Glove	Color: Black	Item #:
🗌 Right 🔲 Left	Size:	Quantity
Medaglove Glove	Color: Black	Item #:
🗆 Right 🔲 Left	Size:	Quantity
Dorsal Pocket Glove	Color: Black	Item #:
🗌 Right 🔲 Left	Size:	Quantity

Measuring Instructions

Hand Size:

Measure circumference at palm and record on line E Measure circumference at wrist and record on line A

Note: The products on this page have a manufacturing and shipping lead time of up to 10 days.

Hand Size Chart (A– E) (Available in Black Only)								
	Small	Medium	Large	X Large				
E	15–19cm	19–22cm	22–26cm	26–29cm				
А	14–20cm	16–22cm	18–24cm	20–26cm				
Medahand								
Right	1201-HDR-R	1202-HDR-R	1203-HDR-R	1204-HDR-R				
Left	1201-HDR-L	1202-HDR-L	1203-HDR-L	1204-HDR-L				
		Medaglove						
Right	1201-GLR-R	1202-GLR-R	1203-GLR-R	1204-GLR-R				
Left	1201-GLR-L	1202-GLR-L	1203-GLR-L	1204-GLR-L				
	Dorsal Pocket Glove							
Right	1201-DGR-R	1202-DGR-R	1203-DGR-R	1204-DGR-R				
Left	1201-DGR-L	1202-DGR-L	1203-DGR-L	1204-DGR-L				







Sigvaris Lymphedema Wear

The Sigvaris portfolio of lymphedema garments includes products that are designed to support the patient from the decongestive phase to long term management of lymphedema. The product portfolio includes custom garments for individuals that are outside of the standard size range, as well as ready-to-wear products sized to fit most limbs.

Compreshort



Features

The Compreshort offers mild, supportive compression for the treatment of abdominal or truncal and upper thigh edema. Available in short and capri lengths, patients with lymphedema and lipedema benefit from the therapeutic compression and support the garment provides.

Custom option available page 106.

Ideal for

- Lymphedema
- Lipedema

Includes

 \cdot Compreshort

Product Selection Tip

May be helpful for patients with lipedema, lymphedema, or lipolymphedema in the trunk and thigh



Compreshort

Product available in **short**, capri, and custom lengths.



Compreshort

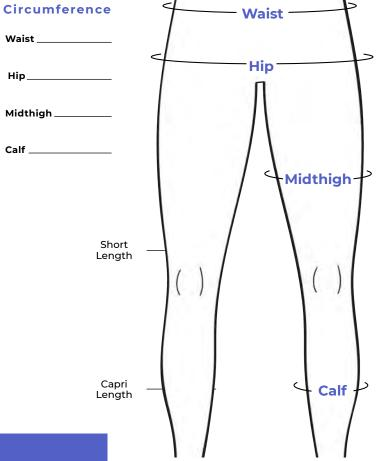
Patient Name:	Contact Name:
Account Name:	Account #:
Account Phone #:	P.O. #:
Ship Name & Address:	Date:

Product Information

Product includes one Compreshort.						
□ Short Length	Size:	Item #:				
Color: Black	Quantity:					
🗌 Capri Length	Size:	Item #:				
Color: Black	Quantity:					

Caution: Elastic band on size 2XL and larger contains natural rubber latex.

Compreshort Sizing Chart (Waist, Hip, Midthigh) (Available in Black Only)							
	Waist	Hip	Midthigh	Calf	Product SKU (Short)	Product SKU (Capri)	
Small	69–76cm	84–91cm	41–46cm	28–32cm	1301-CS	1301-CP	
Small Max	76–86cm	91–102cm	41–46cm	28–32cm	1301-CM	1301-CPM	
Medium	76–86cm	91–102cm	46–53cm	34–40cm	1302-CS	1302-CP	
Medium Max	86–97cm	102–112cm	46–53cm	34–40cm	1302-CM	1302-CPM	
Large	86–97cm	102–112cm	53–61cm	40–46cm	1303-CS	1303-CP	
Large Max	97–112cm	112–127cm	53–61cm	40–46cm	1303-CM	1303-CPM	
X Large	97–112cm	112–127cm	61–71cm	46–53cm	1304-CS	1304-CP	
X Large Max	112–132cm	127–147cm	61–71cm	46–53cm	1304-CM	1304-CPM	
2X Large	112–132cm	127–147cm	71–81cm	53–61cm	1305-CS	1305-CP	
2X Large Max	132–152cm	147–168cm	71–81cm	53–61cm	1305-CM	1305-CPM	
3X Large	132–152cm	147–168cm	81–91cm	61–71cm	1306-CS	1306-CP	
3X Large Max	152–172cm	168–188cm	81–91cm	61–71cm	1306-CM	1306-CPM	
4X Large	152–172cm	168–188cm	91–101cm	71–81cm	1307-CS	1307-CP	
4X Large Max	172–193cm	188–208cm	91–101cm	71–81cm	1307-CM	1307-CPM	
5X Large	172–193cm	188–208cm	101–112cm	81–91cm	1308-CS	1308-CP	



Note: Custom sizes available.



Hip_

Calf ____

Compreshape



Features

Using premium material that is designed to be worn as outerwear, the Compreshape offers mild, supportive compression for the treatment of abdominal or truncal and upper thigh edema. The stylish waistband provides abdominal coverage and the smooth seams give an attractive appearance. Available in short and capri lengths, patients with lymphedema, edema, and lipedema benefit from the therapeutic compression and support the garment provides.

Ideal for

- Lymphedema
- Edema
- Lipedema

Includes

Compreshape

Product Selection Tip

May be helpful for patients with lipedema, edema, lymphedema, or lipolymphedema in the trunk and thigh



Smooth seams create stylish finish for outerwear design



Compreshape Product available in short and capri lengths.

Compreshape

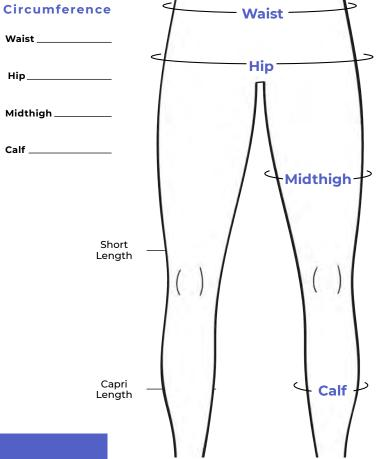
Patient Name:	Contact Name:
Account Name:	Account #:
Account Phone #:	P.O. #:
Ship Name & Address:	Date:

Product Information

Product includes one Compreshape.					
□ Short Length	Size:	Item #:			
Color: Black	Quantity:				
🗌 Capri Length	Size:	Item #:			
Color: Black	Quantity:				

Caution: Elastic band on size 2XL and larger contains natural rubber latex.

Compreshape Sizing Chart (Waist, Hip, Midthigh) (Available in Black Only)							
	Waist	Hip	Midthigh	Calf	Product SKU (Short)	Product SKU (Capri)	
Small	69–76cm	84–91cm	41–46cm	28–32cm	2301-CS	2301-CP	
Small Max	76–86cm	91–102cm	41–46cm	28–32cm	2301-CM	2301-CPM	
Medium	76–86cm	91–102cm	46–53cm	34–40cm	2302-CS	2302-CP	
Medium Max	86–97cm	102–112cm	46–53cm	34–40cm	2302-CM	2302-CPM	
Large	86–97cm	102–112cm	53–61cm	40–46cm	2303-CS	2303-CP	
Large Max	97–112cm	112–127cm	53–61cm	40–46cm	2303-CM	2303-CPM	
X Large	97–112cm	112–127cm	61–71cm	46–53cm	2304-CS	2304-CP	
X Large Max	112–132cm	127–147cm	61–71cm	46–53cm	2304-CM	2304-CPM	
2X Large	112–132cm	127–147cm	71–81cm	53–61cm	2305-CS	2305-CP	
2X Large Max	132–152cm	147–168cm	71–81cm	53–61cm	2305-CM	2305-CPM	
3X Large	132–152cm	147–168cm	81–91cm	61–71cm	2306-CS	2306-CP	
3X Large Max	152–172cm	168–188cm	81–91cm	61–71cm	2306-CM	2306-CPM	
4X Large	152–172cm	168–188cm	91–101cm	71–81cm	2307-CS	2307-CP	
4X Large Max	172–193cm	188–208cm	91–101cm	71–81cm	2307-CM	2307-CPM	
5X Large	172–193cm	188–208cm	101–112cm	81–91cm	2308-CS	2308-CP	



us_orders@sigvaris.com P: 800-322-7744 · F: 800-481-5488



Hip_

Chipsleeve


Ideal for patients with lymphedema needing a comfortable garment that promotes lymph fluid movement and drainage.



Soft, comfortable, massaging nighttime wear

Sigvaris Chipsleeve garments are made for the upper and lower extremity. Filled with chip foam, each product is designed with directional channels, which work to efficiently direct lymph fluid and promote drainage. Patients with fibrotic limbs will enjoy the comfortable fit and massaging effect of the chip filled garment.

Each Chipsleeve garment is made of four-way stretch fabric. The fabric contains moisture wicking properties and is bacteriostatic to help control odor. Safe for day and nighttime use, the Chipsleeve garment may be used as an underliner for bandaging or as an independent compression garment.



Ideal for

Lymphedema

Lymphedema Wear



Chipsleeve Standard

Compression Level



Features

The Chipsleeve Standard Calf and Foot garment provides mild to moderate gradient compression from the foot to knee. The garment is a single piece that easily glides onto the limb.

Ideal for

• Lymphedema

Includes

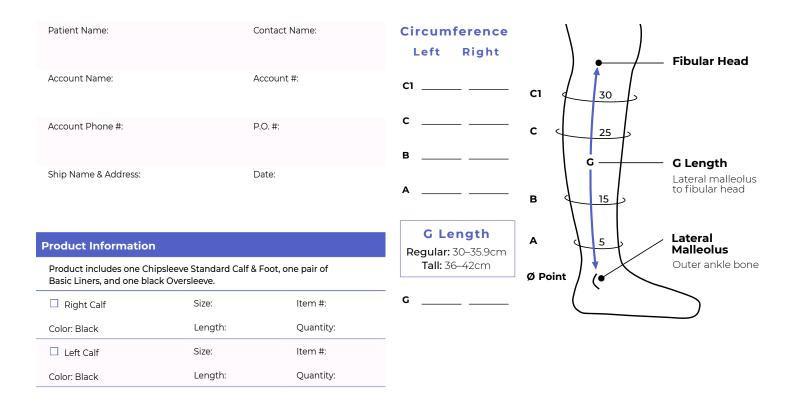
- · Chipsleeve Standard Calf and Foot
- · Oversleeve (Black)
- · 1 Pair of non-compressive Basic Liners

Product Selection Tip

May be right for patients with mild to moderate lymphedema in the calf and foot



Chipsleeve Standard



Oversleeve Calf & Foot Size Chart							
Color Small Medium Large X Large XX Large							
Black	1801-BKR	1802-BKR	1803-BKR	1804-BKR	1805-BKR		

Chipsleeve Standard Calf Size Chart (A–C1) (Available in Black Only)									
	Black	Medium	Large	X Large	XX Large				
Cl	32–42cm	37–47cm	42–52cm	51–61cm	58–68cm				
С	29–39cm	34–44cm	39–49cm	48–58cm	55–65cm				
В	24–34cm	29–39cm	33–43cm	41–51cm	44–55cm				
А	20–29cm	21–30cm	25–36cm	32–42cm	33–43cm				
Regular	2631-BKR	2632-BKR	2633-BKR	2634-BKR	2635-BKR				
Tall	2631-BKT	2632-BKT	2633-BKT	2634-BKT	2635-BKT				



Chipsleeve Full leg



Features

The Chipsleeve Full Leg garment provides mild to moderate gradient compression from the foot to the gluteal fold.

Ideal for

• Lymphedema

Includes

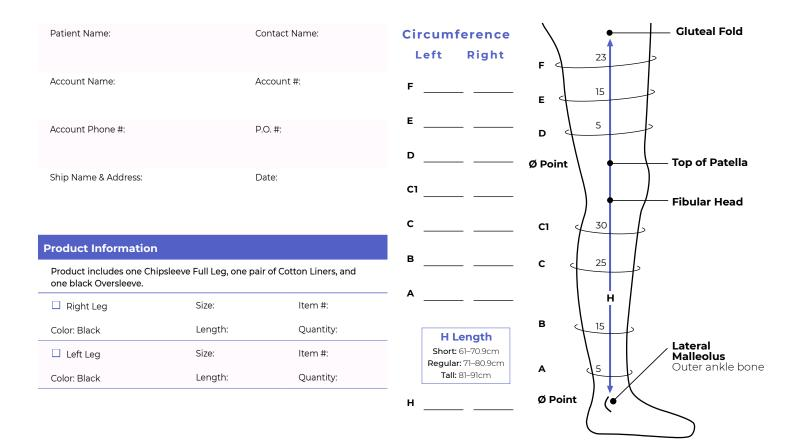
- · Chipsleeve Standard Full Leg
- · Oversleeve (Black)
- ·1 Pair of non-compressive Cotton Liners

Product Selection Tip

May be right for patients with mild to moderate lymphedema in upper and lower portion of the limb



Chipsleeve



Oversleeve F	Full Leg Size Chart				
Color	Small	Medium	Large	X Large	
Black	1801-THR	1802-THR	1803-THR	1804-THR	

Note: This product has a manufacturing and shipping lead time of up to 10 days.

	Chipsleeve Full Leg Size Chart (A–F) (Available in Black Only)							
		Small	Medium	Large	X Large			
	F	48–58cm	56–66cm	64–74cm	74–84cm			
-	E	43–53cm	51–61cm	58–68cm	68–78cm			
	D	38–48cm	46–56cm	53–63cm	63–73cm			
	C1	32–42cm	37–47cm	42–52cm	51–61cm			
	С	29–39cm	34–44cm	39–49cm	48–58cm			
	В	24–34cm	29–39cm	33–43cm	41–51cm			
-	А	20–29cm	21–30cm	25–36cm	32–42cm			
	Black							
	Short	2631-THS-L	2632-THS-L	2633-THS-L	2634-THS-L			
- E	Regular	2631-THR-L	2632-THR-L	2633-THR-L	2634-THR-L			
	Tall	2631-THT-L	2632-THT-L	2633-THT-L	2634-THT-L			
Right	Short	2631-THS-R	2632-THS-R	2633-THS-R	2634-THS-R			
	Regular	2631-THR-R	2632-THR-R	2633-THR-R	2634-THR-R			
	Tall	2631-THT-R	2632-THT-R	2633-THT-R	2634-THT-R			



Medaform

Ideal for patients who require high containment. Movable straps allow for adjustment during changes in fluid volume.



Durable, high-grade non-stretch compression

The Medaform garments are for the treatment and management of Stage II and III Lymphedema where high containment levels are desired. The garments are constructed using durable high grade fabric and have a high range of adjustability to accommodate fluctuations in limb fluid volume, common in acute lymphedema. The garments are engineered for durability and are a long-term solution for the treatment and management of lymphedema. Following continuous wear, a Medaform garment may be refreshed by ordering replacement straps or an interior Wavefoam liner.

Other key product features include: the removable Wavefoam liner which works to massage the superficial lymphatics and direct lymph fluid for removal, removable D-ring straps which are highly adjustable and can be positioned for the optimal application of compression, and the easy to grip donning loop which encourage independent application and removal of the product.

The Medaform is available for the lower leg, full leg, and arm, and offers complete limb coverage.



Ideal for

Lymphedema

Fibrotic Tissue

Lymphedema Wear



Highly adjustable Compression system with straps that may be repositioned for a custom fit

Tissue stimulating

Inner Wavefoam liner creates variation in pressure promoting fluid movement

> **Premium quality** Fabricated using durable medical grade material for containment

Medaform Standard

Compression Level

Color





Features

The Medaform Calf and Foot garment provides firm gradient compression from the foot and ankle to the knee. The Medaform Standard Calf garment is paired with the Compreboot Plus Foot for foot compression.

Ideal for

- Lymphedema
- Fibrotic Tissue

Includes

- Medaform Standard Calf
- · Compreboot Plus Foot
- ·1 Pair of non-compressive Basic Liners

Product Selection Tip

May be right for patients with Stage II or III Lymphedema in calf & foot



Medaform Standard

Patient Name:	Contact Name:
Account Name:	Account #:
Account Phone #:	P.O. #:
Ship Name & Address:	Date:

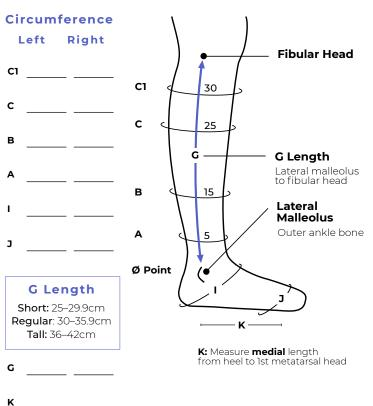
Product Information

Product includes one Medaform Standard Calf, one Compreboot Plus Foot wrap, and one pair of Basic Liners. Indicate below the required Compreboot Plus Foot size.

🔲 Right Calf	Size:	Item #:
Color: Blue & Black	Length:	Quantity:
Right Foot	Size:	Item #:
Color: Black	Length:	Quantity:
Left Calf	Size:	ltem #:
Color: Blue & Black	Length:	Quantity:
Color: Blue & Black	Length: Size:	Quantity: Item #:
_	J	•

Note: Liner and additional Compreboot options available, each sold separately.

Compreboot Plus Foot Size Chart (I–K) (Available in Black Only)							
	Small Medium / Large X Large / XX Large						
	Regular	Long	Regular	Long	Regular	Long	
I	28–36cm	28–34cm	≤39cm	≤39cm	≤44cm	≤44cm	
J	22–26cm	22–25cm	≤30cm	≤28cm	≤33cm	≤33cm	
к	14–18cm	19–23cm	18–20cm	23–25cm	20–22cm	25–27cm	
Black	1801-BPR	1801-BPL	1803-BPR	1803-BPL	1805-BPR	1805-BPL	



	Medaform Standard Calf Size Chart (A–C1) (Available in Blue & Black Only)						
		Small	Large	X Large	XX Large		
	C1	32–42cm	38–48cm	42–52cm	51–61cm	58–68cm	
	С	29–39cm	34–44cm	39–49cm	48–58cm	55–65cm	
	В	24–34cm	29–39cm	33–43cm	41–51cm	44–55cm	
	А	20–29cm	21–30cm	25–36cm	32–42cm	33–43cm	
	Blue & Black						
	Short	1201-BKS-L	1202-BKS-L	1203-BKS-L	1204-BKS-L	1205-BKS-L	
Left	Regular	1201-BKR-L	1202-BKR-L	1203-BKR-L	1204-BKR-L	1205-BKR-L	
	Tall	1201-BKT-L	1202-BKT-L	1203-BKT-L	1204-BKT-L	1205-BKT-L	
Ę	Short	1201-BKS-R	1202-BKS-R	1203-BKS-R	1204-BKS-R	1205-BKS-R	
Right	Regular	1201-BKR-R	1202-BKR-R	1203-BKR-R	1204-BKR-R	1205-BKR-R	
Ц	Tall	1201-BKT-R	1202-BKT-R	1203-BKT-R	1204-BKT-R	1205-BKT-R	



Medaform

FULL LEG



Features

The Medaform Full Leg garment provides firm gradient compression from the foot to the gluteal fold. The Medaform Full Leg is paired with the Compreboot Plus Foot for compression in the foot.

Ideal for

- Lymphedema
- Fibrotic Tissue

Includes

- \cdot Medaform Full Leg
- Compreboot Plus Foot
- ·1 Pair of non-compressive Cotton Liners

Product Selection Tip

May be right for patients with Stage II or III Lymphedema requiring a highly adjustable garment for the full leg



Medaform **FULL LEG**

Patient Name:	Contact Name:
Account Name:	Account #:
Account Phone #:	P.O. #:
Ship Name & Address:	Date:

Product Information

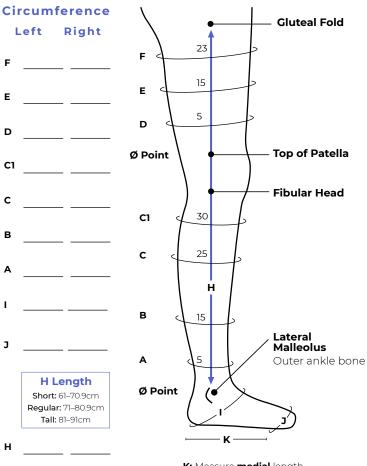
Product includes one Medaform Full Leg, one Compreboot Plus Foot, and one pair of Cotton Liners. Indicate below the required Compreboot Plus Foot size.

🗌 Right Leg	Size:	Item #:
Color: Blue & Black	Length:	Quantity:
Right Foot	Size:	Item #:
Color: Black	Length:	Quantity:
Left Leg	Size:	Item #:
Color: Blue & Black	Length:	Quantity:
Color: Blue & Black	Length: Size:	Quantity: Item #:
	-	

Note: Liner and additional Compreboot options available, each sold separately.

	Compreboot Plus Foot Size Chart (I–K) (Available in Black Only)							
	Small Medium / Large X Large / XX Large							
	Regular	Long	Regular	Long	Regular	Long		
I	28–36cm	28–34cm	≤39cm	≤39cm	≤44cm	≤44cm		
J	22–26cm	22–25cm	≤30cm	≤28cm	≤33cm	≤33cm		
к	14–18cm	19–23cm	18–20cm	23–25cm	20–22cm	25–27cm		
Black	1801-BPR	1801-BPL	1803-BPR	1803-BPL	1805-BPR	1805-BPL		

Note: This product has a manufacturing and shipping lead time of up to 10 days.



K: Measure **medial** length from heel to 1st metatarsal head

Medaform Full Leg Size Chart (A–F) (Available in Blue & Black Only)

F

Е

D

Cl

С

в

Л

н

κ

		Small	Small Max	Medium	Medium Max	Large	Large Max	X Large
	F	48–58cm	56–66cm	56–66cm	64–74cm	64–74cm	74–84cm	74–84cm
	E	43–53cm	51–61cm	51–61cm	58–68cm	58–68cm	68–78cm	68–78cm
	D	38–48cm	46–56cm	46–56cm	53–63cm	53–63cm	63–73cm	63–73cm
	C1	32–4	i2cm	37–4	47cm	42-	-52cm	51–61cm
	С	29–3	9cm	34–4	í4cm	39–	49cm	48–58cm
	В	24–3	24–34cm		39cm	33–	43cm	41–51cm
	А	20–2	9cm	21–30cm		25–36cm		32–42cm
	Blue & Black							
	Short	1201-THS-L	1201-TMS-L	1202-THS-L	1202-TMS-L	1203-THS-L	1203-TMS-L	1204-THS-L
Left	Regular	1201-THR-L	1201-TMR-L	1202-THR-L	1202-TMR-L	1203-THR-L	1203-TMR-L	1204-THR-L
	Tall	1201-THT-L	1201-TMT-L	1202-THT-L	1202-TMT-L	1203-THT-L	1203-TMT-L	1204-THT-L
Ļ	Short	1201-THS-R	1201-TMS-R	1202-THS-R	1202-TMS-R	1203-THS-R	1203-TMS-R	1204-THS-R
Right	Regular	1201-THR-R	1201-TMR-R	1202-THR-R	1202-TMR-R	1203-THR-R	1203-TMR-R	1204-THR-R
ш	Tall	1201-THT-R	1201-TMT-R	1202-THT-R	1202-TMT-R	1203-THT-R	1203-TMT-R	1204-THT-R





Compreflex Reduce

Ideal garment with easy adjustment for patients in active therapy.



Complete Decongestive Therapy (CDT) Aid

The Compreflex Reduce is an innovative compression system used during the decongestive phase of lymphedema therapy. A replacement for tedious short-stretch bandage wrapping, the Compreflex Reduce is easy to size, customizable at the site of care, simple to assemble, and conveniently adjustable for daily wear.

Each garment includes features which promote patient independence and encourages adherence to a planned treatment protocol. These features include an interior stretch panel which holds the garment in place before the straps are closed and visual indicators called Tension Tabs that indicate where straps should be pulled for appropriate levels of tension. To promote gradience and maximize lymphatic drainage, each garment may be combined with foam or other padding materials.

This product is patented.



Ideal for

- Lymphedema
- Patients in the decongestive phase of lymphedema treatment

Tension Tab™



For accurate and consistent application of tension, the Compreflex Reduce garments include Tension Tabs. Tension Tabs are indicators that visually mark the appropriate tension levels as prescribed by the therapist. The Tension Tabs allow for easy readjustment of the garment for effective compression all day long.

Lymphedema Wear LOWER EXTREMITY

Premium material

High density, durable short-stretch material that compresses and contains the limb

Easy to use

Three-step process to customize the garment during each patient visit

Worry-free compression wear Visual indicators known as Tension Tabs

Visual indicators known as Tension Tabs for setting the correct level of tension with each application

Patient-focused design

Rounded straps for easy-to-grip closure and a secure fit

Compreflex Reduce



Features

The Compreflex Reduce Calf provides firm gradient compression to the calf. The garment can be easily modified to create a custom fit and transitions with the patient from active therapy to maintenance.

Pair the Compreflex Reduce Calf with the Compreflex Reduce Foot for complete lower leg compression.

Ideal for

- Lymphedema
- \cdot Patients in initial phases of decongestive phase

Includes

- · Compreflex Reduce Calf
- ·1 Pair of non-compressive Cotton Liners
- Tension Tab Devices
- Marking Kit

Product Selection Tip

May be right for patients in decongestive phase who present with lymphedema in the calf with exclusion of lymphedema in the foot



Lobe Strap

- Pairs with Legassist product to support lobule and hold in place
- Length: 80cm, Width: 8cm

	1 Set
Black	2400-LS
Beige	2410-LS



Compreflex Reduce CALF

Patient Name:	Contac	t Name:	Circumference Left Right	١		— Fibular Head
Account Name:	Accoun	t #:	c	[/ [[
Account Phone #:	P.O. #:		A	c <		
Ship Name & Address:	Date:		J		15	 G Length Lateral malleolus to fibular head
			G Length			Lateral Malleolus
Product Information			Regular: 30–33.9cm	Α	5	Outer ankle bone
Product includes one Compr	eflex Reduce Calf and one	pair of Cotton Liners.	Tall: 34–42cm		\downarrow	
□ Right Calf	Size:	Item #:	G	Ø Point		$\overline{}$
Color: 🗆 Black 🔲 Beige	Length:	Quantity:				
□ Left Calf	Size:	Item #:	к	٢	— к—	-
Color: 🗌 Black 🔲 Beige	Length:	Quantity:		K	(: Measure medi rom heel to 1st m	al length petatarsal bead
Companion Products (s	old separately)			·		
Compreflex Reduce Foot	Color: 🛛 Black	Beige				
Size: Item #:	Quantity					

Item #: Note: Compreboot options available, each sold separately.

Measuring Instructions

Compreflex Reduce Calf:

Size:

Measure circumferences where indicated, beginning 5cm above the lateral malleolus (outer ankle bone), continuing to 25cm. Record in the corresponding lines A and C (Left/Right). Measure length from the lateral malleolus (outer ankle bone) to lateral aspect of the fibular head, and record in box G.

Quantity:

Compreflex Reduce Foot:

Measure circumference of ankle bend and heel and record on line I. Measure circumference across metatarsal heads and record on line J. Measure length on medial side of foot from heel to 1st metatarsal head and record on line K.

Compreflex Reduce Calf Size Chart (A–C)						
	Range 1	Range 3				
С	<65cm	<90cm				
А	<55cm	<75cm				
Black						
Regular	2401-BKR	2403-BKR				
Tall	2401-BKT	2403-BKT				
Beige						
Regular	2411-BKR	2413-BKR				
Tall	2411-BKT	2413-BKT				

Compreflex Reduce Foot Size Chart (I–K)						
	Range 1 Range 3					
I	30-44cm	39-54cm				
J	24-33cm	30-43cm				
к	16-25cm	20-27cm				
Black	2801-BTL	2803-BTL				
Beige	2811-BTL	2813-BTL				



Compreflex Reduce



Features

The Compreflex Reduce Thigh provides firm gradient compression to the thigh. The garment is easily modified to create a custom fit and transitions with the patient from decongestive phase to maintenance. For added support and comfort, the product includes a Belt and Hip Attachment used to secure the product in place.

Pair the Compreflex Reduce Thigh with the Compreflex Reduce Knee for upper leg compression.

Ideal for

- Lymphedema
- · Patients in all stages of decongestive phase

Includes

- Compreflex Reduce Thigh
- ·1 Pair of non-compressive Cotton Liners
- \cdot Belt and Hip Attachment
- Tension Tab Devices
- Marking Kit

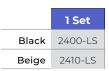
Product Selection Tip

May be right for patients in decongestive phase who present with lymphedema in the thigh



Lobe Strap

- Pairs with Legassist product to support lobule and hold in place
- Length: 80cm, Width: 8cm





Compreflex Reduce

Patient Name:	Contact N	ame:	Circu Lef	i <mark>mferen</mark> t Righ			23		Gluteal Fold
Account Name:	Account #	:	F				15 G1	>	
Account Phone #:	P.O. #:		сı		— С — ØF	o Point +	5	> 1	Гор of Patella
Ship Name & Address:	Date:		Regula	Length ar: 20–24.9c	sm	Point —	30) r	Fibular Head
Product Information Product includes one Compref Liners, and one Belt and Hip at	flex Reduce Thigh wrap, one ttachment.	pair of Cotton		of patella to luteal fold)				
Right Thigh	Size:	Item #:							
Color: 🗌 Black 🔲 Beige	Length:	Quantity:	_						
Left Thigh	Size:	Item #:							
Color: 🗌 Black 🔲 Beige	Length:	Quantity:							
Companion Products (so	ld separately)								
Compreflex Reduce Knee	Color: 🗆 Black 🛛 Be	eige	Со	mpreflex F	Reduce T	high Si	ze Chart		
Size: Item #:	Quantity:				Range	1	Rang	je 3	
Size: Item #:	Quantity:			F	<80cm		<125	cm	

Measuring Instructions

Compreflex Reduce Thigh:

Measure circumferences where indicated on the measurement chart, beginning 5cm above the top of patella and continue 23cm up the thigh, just below the gluteal fold. Record in the corresponding lines D and F. Measure length from the lateral aspect top of patella to the gluteal fold, and record in box G1.

Compreflex Reduce Knee:

Measure circumferences where indicated, beginning 5cm below the lateral aspect fibular head. Continue 5cm above the lateral aspect top of patella. Record in the corresponding lines C1 and D.

	Compreflex Reduce Thigh Size Chart				
		Range 1	Range 3		
	F	<80cm	<125cm		
_	D	<65cm	<110cm		
	Black				
Left	Regular	2401-TCR-L	2403-TCR-L		
Ľ	Tall	2401-TCT-L	2403-TCT-L		
Right	Regular	2401-TCR-R	2403-TCR-R		
Ĕ	Tall	2401-TCT-R	2403-TCT-R		
	Beige				
eft	Regular	2411-TCR-L	2413-TCR-L		
Ľ	Tall	2411-TCT-L	2413-TCT-L		
Right	Regular	2411-TCR-R	2413-TCR-R		
Ric	Tall	2411-TCT-R	2413-TCT-R		

Compret	Compreflex Reduce Knee Size Chart					
	Range 1	Range 3				
D	<75cm	<115cm				
C1	<65cm	<90cm				
Black	2401-KP	2403-KP				
Beige	2411-KP	2413-KP				



Compreflex Reduce KNEE



Features

The Compreflex Reduce Knee provides firm gradient compression to the knee. The garment is easily modified to create a custom fit and transitions with the patient from decongestive phase to maintenance.

Pair the Compreflex Reduce Knee with the Compreflex Reduce Foot, Calf, and Thigh for total leg compression.

Ideal for

- Lymphedema
- · Patients in initial phases of decongestive phase

Includes

- Compreflex Reduce Knee
- Butterfly Strap
- \cdot Tension Tab Devices
- Marking Kit

Product Selection Tip

May be right for patients in decongestive phase who present with lymphedema in the knee



Lobe Strap

- Pairs with Legassist product to support lobule and hold in place
- Length: 80cm, Width: 8cm

	1 Set
Black	2400-LS
Beige	2410-LS



Compreflex Reduce

Patient Name:	Contact Name:	Circumference Left Right	F <	23 >	– Cluteal Fold
Account Name:	Account #:	F	E <	GI	
Account Phone #:	P.O. #:	ci	D Ø Poin	5	- Top of Patella
Ship Name & Address:	Date:	G1 Length Regular: 20–24.9cm Tall: 25–30cm	Ø Poin C1		- Fibular Head
Product Information Product includes one Compret	lex Reduce Knee wrap and one Butterfly S	Top of patella to gluteal fold trap			
Right Knee	Size: Item #:				
Color: 🗆 Black 🛛 Beige	Length: Quantity:				
Left Knee	Size: Item #:				
Color: 🗌 Black 🔲 Beige	Length: Quantity:				_
Companion Products (so	ld separately)	Compreflex Red	uce Knee Size	e Chart	
Compreflex Reduce Thigh	Color: 🗌 Black 🔲 Beige	R	ange 1	Range 3	_
Size: Item #:	Quantity:	O <	<75cm	<115cm	_
Size: Item #:	Quantity:		65cm	<90cm	
		Black 2	401-KP	2403-KP	

Measuring Instructions

Compreflex Reduce Knee:

Measure circumferences where indicated, beginning 5cm below the lateral aspect fibular head. Continue 5cm above the lateral aspect top of patella. Record in the corresponding lines C1 and D.

Compreflex Reduce Thigh:

Measure circumferences where indicated on the measurement chart, beginning 5cm above the top of patella and continue 23cm up the thigh, just below the gluteal fold. Record in the corresponding lines D and F. Measure length from the lateral aspect top of patella to the gluteal fold, and record in box G1.

	Compreflex Reduce Thigh Size Chart						
	Range 1		Range 3				
	F	<80cm	<125cm				
_	D	<65cm	<110cm				
	Black						
Left	Regular	2401-TCR-L	2403-TCR-L				
Le	Tall	2401-TCT-L	2403-TCT-L				
Right	Regular	2401-TCR-R	2403-TCR-R				
Rig	Tall	2401-TCT-R	2403-TCT-R				
	Beige						
Left	Regular	2411-TCR-L	2413-TCR-L				
Ľ	Tall	2411-TCT-L	2413-TCT-L				
Right	Regular	2411-TCR-R	2413-TCR-R				
Ric	Tall	2411-TCT-R	2413-TCT-R				

2411-KP

2413-KP



Compreflex Reduce



Features

The Compreflex Reduce Foot provides firm gradient compression for the foot. The garment is easily modified to create a custom fit and transitions with the patient from decongestive phase to maintenance.

Ideal for

- Lymphedema
- · Patients in initial phases of decongestive phase

Includes

- Compreflex Reduce Foot
- Butterfly Strap
- Marking Kit

Product Selection Tip

May be right for patients in decongestive phase who present with lymphedema in the foot



Compreflex Reduce

Patient Name:	Contact Name:	Circumference Lateral Malleolus Outer ankle bone
Account Name:	Account #:	I Ø Point
Account Phone #:	P.O. #:	³ ζ ³
Ship Name & Address:	Date:	K K K

Product Information			Compreflex	Compreflex Reduce Foot Size Chart (I–K)		
Product includes one C	ompreflex Reduce Foot.			Range 1	Range 3	
Right Foot	Size:	Item #:	I	30-44cm	39-54cm	
			J	24-33cm	30-43cm	
Color: 🗆 Black 🔲 Be	ige	Quantity:	К	16-25cm	20-27cm	
Left Foot	Size:	Item #:	Black	2801-BTL	2803-BTL	
Color: 🗆 Black 🔲 Be	ige	Quantity:	Beige	2811-BTL	2813-BTL	

Note: Compreflex Reduce Calf options available, each sold separately.

Measuring Instructions

Compreflex Reduce Foot:

Measure circumference of ankle bend and heel and record on line I. Measure circumference across metatarsal heads and record on line J. Measure length on medial side of foot from heel to 1st metatarsal head and record on line K.







Supplies

SIGVARIS GROUP offers a full range of bandages, therapy supplies, and product accessories that support the patient and clinician. We offer a range of short-stretch bandages used during CDT as well as foam and other materials.

Our product accessories are designed to improve the function of the inelastic wraps and lymphedema garments. Our garments range from items that work to extend the life of the garment to those that improve comfort and maximize the potential for patient adherence.

Short Stretch Bandages

Biaform

Case holds 20 rolls

Premium short stretch bandage. Product offers superior stretch and conforming abilities and is durable.



Size	Qty	Product Code
6cm x 5m	1 Case	5052-C
8cm x 5m	1 Case	5053-C
10cm x 5m	1 Case	5054-C
12cm x 5m	1 Case	5055-C
10cm x 10m	1 Case	5056-C
12cm x 10m	1 Case	5057-C

Stockinette & Dressing Retainers ·

Cotton Stockinette

Ideal for use as an underliner with nighttime bandaging or compression garments. Cotton Stockinette is available in a range of sizes to fit almost any application. Product is non-compressive, 100% Cotton.





Biagrip

Compressive stockinette, which may be washed and reused

to augment compression

garments. Product may

be cut to size.

Size	Qty	Product Code
D 3" x 11yds	1 Roll	5433
E 3.5" x 11yds	1 Roll	5434
F 4" x 11yds	1 Roll	5435
G 5" x 11yds	1 Roll	5436
J 7" x 11yds	1 Roll	5437
K 8" x 11yds	1 Roll	5438

Gauze & Tape

Elastosoft

Soft cotton elastic gauze. Ideal for wrapping fingers & toes.



Size	Qty	Product Code
1" x 4.1yds	1 Bag / 24 Rolls	5601
2" x 4.1yds	1 Bag / 12 Rolls	5602
3" x 4.1yds	1 Bag / 12 Rolls	5603
4" x 4.1yds	1 Bag / 12 Rolls	5604

Durapore®

3M Silk Surgical Tape

Exceptionally durable, easy to cut to size surgical tape. Optimal for securing bandages.



Size	Qty	Product Code
1" x 10yds	1 Box / 12 Rolls	5691 - B
2" x 10yds	1 Box / 6 Rolls	5692 - B

Bandages and Therapy Supplies

Foam -

Grayfoam

Moderately rigid open-cell foam helps to soften fibrotic areas. The product provides firm, stable support under Biaform short stretch bandages.



Size	Qty	Product Code
1/4"x18x72"	1 Sheet	5301
1/2"x18x72"	1 Sheet	5302

Wavefoam

One sided

High-pressure ridges gently massage thickened fibrotic areas, while low-pressure channels allow pathways for fluid evacuation.




Size	Qty	Product Code	
1.2cm x 69cm x 90cm	1 Sheet	5202	

Wavefoam II

Two sided

High-pressure ridges gently massage thickened fibrotic areas, while low-pressure channels allow pathways for fluid evacuation. Ridged or wave pattern is on both sides of the sheet.



Size	Qty	Product Code
1.2cm x 69cm x 90cm	1 Sheet	5212

Padding

Biasoft Case holds 10 rolls

Soft, durable, and seamless fleece padding for use under short stretch bandages. The product may be machine washed and dried for repeated use.



Size	Qty	Product Code
6cm x 3m	1 Roll	5251
6cm x 3m	1 Case	5251-C
10cm x 3m	1 Roll	5252
10cm x 3m	1 Case	5252-C
15cm x 3m	1 Roll	5253
15cm x 3m	1 Case	5253-C

Non-Woven

Soft Synthetic Padding Case holds 30 rolls

Optimal for use under short stretch bandages.



Size	Qty	Product Code
10cm x 3.5m (4" x 3.8yds)	1 Case	5661-C



Chip Pad Dorsum

Ideal for use on dorsum of hand or foot. Helps with softening scars from carpal tunnel surgery, or underneath compression bandages over pockets of lymphedema. Fits into Dorsal Pocket Glove.

Size	Single
Small	2231-DO (8cm x 9cm)
Large	2233-DO (9cm x 14cm)

Chip Pad Radial Half

Radial pathways create low pressure channels to promote fluid drainage. Use over effected areas or pockets of edema.

Size	Single	
One size fits all	2230-RH (15cm x 25cm)	



Chip Pad Axilla

Use under arm for treatment of lymphedema, especially over areas of post-operative scarring.

Size	Single
Small	2231-AX (10cm x 19cm)
Large	2233-AX (18cm x 27cm)

Chip Pad Radial Full

Versatile, effective design is ideal for post-surgical scarring and/or pockets of lymphedema.

Size	Single		
Small	2231-RF (18cm diameter)		
Large	2233-RF (23cm diameter)		



Chip Pad Bra

Ideal for post mastectomy/lumpectomy edema. Pair with Comprevest.

Size	Single
E	Black
Half	2230-BRH
Full	2230-BRF
	Vhite
Half	2280-BRH
Full	2280-BRF



Chip Pad Bra Half

Cup: 20cmX20cm Extension: 15cm Total Length: 35cm Width: 14cm



Chip Pad Bra Full

Cup: 20cmX20cm Extension: 30cm Total Length: 50cm Width: 14cm

Note: Due to the nature of this product, dimensions may vary.




Bandages and Therapy Supplies

Chip Pads Genifit[™]

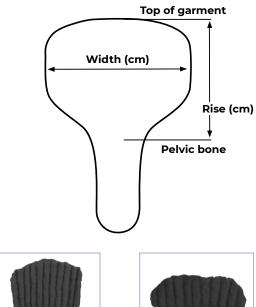
The Genifit series offers gender-specific Chip Pads designed for the treatment of genital edema. Each Chip Pad includes open-cell foam chips sewn in channel formations to assist in massaging tissue and facilitate drainage. The Chip Pads are made with moisture-wicking fabric and may be machine washed and dried for repeated use.

Male



Male Genifit						
	Small	Medium	Large	X Large	XX Large	
Width	28cm	32cm	36cm	40cm	44cm	
Scrotal Circ.	26cm	32cm	38cm	44cm	51cm	
Rise – Short	14cm	16cm	18cm	20cm	22cm	
Rise – Tall	32cm	35cm	38cm	41cm	44cm	
Short	2231-GMS	2232-GMS	2233-GMS	2234-GMS	2235-GMS	
Tall	2231-GMT	2232-GMT	2233-GMT	2234-GMT	2235-GMT	

Female





Tall The rise of the tall Genifit female chip pad ranges in length from 32-41cm. See the measurement guide for reference.

Short

The rise of the short female chip pad ranges in length from 14–20cm. See the measurement guide for reference.

Female Genifit						
	Small	Medium	Large	X Large		
Width	28cm	32cm	36cm	40cm		
Rise – Short 14cm		16cm	18cm	20cm		
Rise – Tall	32cm	35cm	38cm	41cm		
Short	2231-GFS	2232-GFS	2233-GFS	2234-GFS		
Tall	2231-GFT	2232-GFT	2233-GFT	2234-GFT		

Note: Due to the nature of this product, dimensions may vary.



Complete Liner

- Comfortable knee-high liners
- Drirelease® moisture wicking and odor control
- Extra thick sole from toe to heel for added comfort
- Silver ionized treatment for bacteriostatic properties



Compref	Compreflex Complete Calf Size Chart (A–C)					
SIZE	Ankle Circ. (A)	Calf Circ. (C)	Women's Shoe	Men's Shoe	Pair (Black)	Pair (Beige}
Small	19–26cm	29–39cm	<71/2	<61⁄2	1601-CK-F1	1611-CK-F1
Medium	21–30cm	34–44cm	7.5–9.5	6.5–8.5	1602-CK-F1	1612-CK-F1
Large	26–36cm	40–50cm	10–12	9–11	1603-CK-F1	1613-CK-F1
X Large	31–41cm	46–56cm	12.5–15	11.5–14	1604-CK-F1	1614-CK-F1
XX Large	36–46cm	54–64cm	12.5–15	11.5–14	1605-CK-F1	1615-CK-F1

Transition Liner

10–15mmHg in foot and ankle

- · Soft, flat seam knee-high liners
- · Drirelease moisture wicking and odor control
- Extra thick sole from toe to heel for added comfort
- $\boldsymbol{\cdot}$ Silver ionized treatment for bacteriostatic properties



Comprefle	Compreflex Transition Calf Size Chart (A–C)					
SIZE	Ankle Circ. (A)	Calf Circ. (C)	Women's Shoe	Men's Shoe	Pair (Black)	Pair (Beige}
Small	19–26cm	29–39cm	<71/2	<61⁄2	1601-CK	1611-CK
Medium	21–30cm	34–44cm	7.5–9.5	6.5–8.5	1602-CK	1612-CK
Large	26–36cm	40–50cm	10–12	9–11	1603-CK	1613-CK
X Large	31–41cm	46–56cm	12.5–15	11.5–14	1604-CK	1614-CK
XX Large	36–46cm	54–64cm	12.5–15	11.5–14	1605-CK	1615-CK

Basic Liner

Non-compressive

- · Non-compressive, protective, moisture-wicking liner
- Extra thick sole from toe to heel for added comfort
- Silver ionized treatment for bacteriostatic properties

Size: One size fits all

10 Pair 1 Pair Pack 1700-NK1 1700-NKC



Cotton Socks & Liner Non-compressive

Soft, seamless Cotton Liners are non-compressive and can be worn under all compression products



Style	Size	1 Pack	3 Pack	10 Pack
Sock	S–XXL	1795-BK1 (1 Pair)	1795-BK3 (3 Pairs)	1795-BKB (10 Pairs)
Thigh High	S/M/L	1793-TH (One liner per pack)		
Thigh High	XL	1794-TH (One liner per pack)		
Arm	S–XL	1794-AR (One liner per pack)		

Foam Liner

 \cdot High density, open-cell foam with breathable, moisture-wicking mesh lining

• May be paired with inelastic wraps or worn separately

Size	Regular	Tall
Small	1101-FLR	1101-FLT
Medium	1102-FLR	1102-FLT
Large	1103-FLR	1103-FLT
X Large	1104-FLR	1104-FLT
XX Large	1105-FLR	1105-FLT



Liner pictured, not included. Use chart of Comprefit Standard Calf & Foot on page 22.

Bandages and Therapy Supplies

Ankle Pad

- Wave foam ankle padding
- · Includes stretch band to secure padding in place
- · Constructed using moisture-wicking fabric



Size Each S/M/L 2233-AP

Unistrap




- Neoprene wrap for added hand compression · Length: 80cm,
- Width: 6.5cm



Comprefit **Strap Extenders**

- Adds 10cm of adjustable range to a single strap
- 1 set extends 1 strap
- Strap extender works only with the Comprefit brand of products



Compreflex Strap Extenders

- Adds 10cm of adjustable range to a single strap
- 1 set extends 1 strap
- Strap extender works only with the Compreflex brand of products

Gripper Patches

- Adds traction and grip to foot compression garments
- Hook and loop bottom makes
- patches easy to apply
- · 1 set includes two patches



Black

Beige



10 Unit

Pack

1401-SEB

1411-SEB

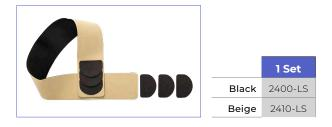
1 Set

1401-SE1

1411-SE1

Lobe Strap

- Pairs with Legassist product to support lobule and hold in place
- · Length: 80cm, Width: 8cm



Accutab Devices

Compression measuring device design for use with the Compreflex line of inelastic garments for the lower extremity. See page 6 for more information about the Accutab device.



One set includes five Accutab devices

Size	1 Set
Sma	all 1491-TB1
Mediu	m 1492-TB1
Larg	ge 1493-TB1
X Larg	ge 1494-TB1
XX Larg	ge 1495-TB1







sigvaris Custom Garments

Sigvaris offers a line of custom compression garments for patients who measure outside of the standard size range of the ready-to-wear garments or those with a complex limb shape. Custom garments may be the best solution for patients with advanced or complex lymphedema for patients with Stage III Lymphedema.

Manufactured with high grade textiles, our compression garments are the industry standard for custom lymphedema compression wear for day or night. Each custom garment is manufactured in our facility in Holland, Michigan.

To order Sigvaris custom garments, request a custom ordering packet by emailing

sigvariscares@sigvaris.com.

Chipsleeve Custom

Compression Level







Features

The Chipsleeve Custom Arm provides mild to moderate gradient compression from the hand to the axilla.

The Chipsleeve Custom Arm features chip foam sewn in directional channels to stimulate tissue and encourage the movement of lymph fluid. The garment is made using a moisture-wicking bacteriostatic material to keep the limb dry to encourage good hygiene. Patients who measure outside of the Chipsleeve Standard Arm size range may select the Chipsleeve Custom Arm.

To review the standard product order form, please see page 44.

Ideal for

- Lymphedema
- Fibrotic tissue

Includes

- · Chipsleeve Arm
- · Oversleeve (Black)
- 1 Pair of non-compressive Cotton Liners

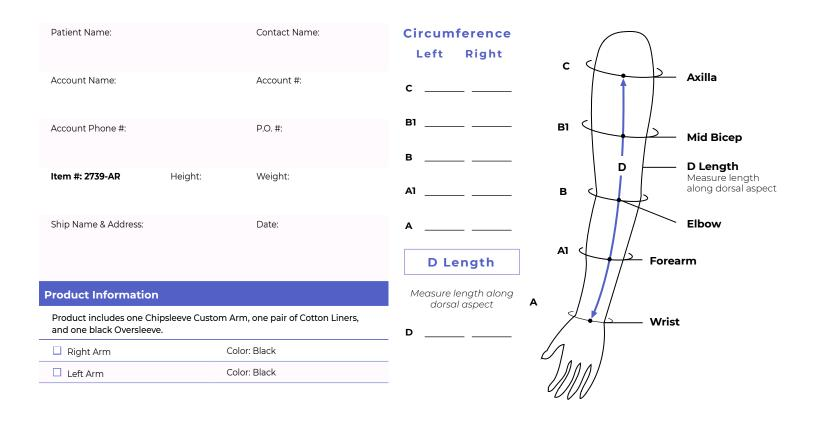
Product Selection Tip

May be right for patients requiring a nighttime garment for the management of lymphedema



Custom

Chipsleeve Custom



Important

Exact measurements are critical for this garment to ensure a proper fit. If you'd like to learn more about measuring and fitting, attend our Medically Complex Edema Basic Fitter Training. To sign up, visit **sigvariseducation.com** or contact your local territory manager for more information.

Alternatively, call Customer Care Solution Center at **800-322-7744**, or e-mail **us_orders@sigvaris.com**, to receive a remote consultation/training.

Supplies Needed

 Cell phone with camera. Photos of the arm with measurement markings must be emailed to: us_orders@sigvaris.com

Measuring instructions
 and forms.

- SIGVARIS GROUP Measuring tape and body pen (or eyeliner pencil).
- Signed Custom Order Terms & Conditions Form (include with order).

MEASURING INSTRUCTIONS

With patient seated, place the arm extended and elbow bent slightly, with the palm down, on a flat surface.

CIRCUMFERENCES

Measure circumference at palm and record on line E. Measure circumference at wrist, and record on line A. Mark dorsal aspect at distal edge of tape. Measure circumference at forearm, and record on line Al. Measure circumference at elbow, and record on line B. Measure circumference at mid bicep, and record on line Bl. Measure circumference at axilla, and record on line C. Mark dorsal aspect at proximal edge of tape.

LENGTH

Measure length at dorsal aspect from mark at Point A to mark at Point C and record in box D.



Chipvest

Compression Level	Color
Variable compression	Black

Features

The Chipvest is a custom upper body compression garment that offers mild to moderate compression for individuals with lymphedema.

The product contains open-cell foam chips that help to soften fibrotic areas. The chip foam is formed into channels to help direct lymph fluid and facilitate drainage. To improve fit and comfort, the garment includes a back drawstring and corset design as well as hook and loop shoulder straps that are easily adjusted by the patient. Clinicians may further customize the product by selecting the location of the foam (unilateral or bilateral).

Ideal for

- \cdot Lymphedema
- · Post-surgical or non-specific edema

Includes

 \cdot Chipvest

Product Selection Tip

Select this product for lymphedema and post-mastectomy patients



Custom

Chipvest

Patient Name:	Contact Name:	
Account Name:	Account #:	Length Suprasternal Notch to Waist
Account Phone #:	P.O. #:	Axilla
Height:	Weight:	Largest Chest Xyphoid Process
Ship Name & Address:	Date:	(Bottom of Sternum) Waist
Product Information		
Product includes one Chipvest Cust	com.	
Custom Chipvest Item #: 2239-VS		Mid-Hip
Full (Bilateral)		
Right Side (Unilateral)		
Left Side (Unilateral)		

Measuring Instructions

Step One:

Measure the length in centimeters from the suprasternal notch to the waist.

Step Two:

Measure circumferences in centimeters.

Custom Size Measurments		
Length	Centimeters	
L		
Circumference	Centimeters	
Axilla		
Largest		
Chest		
Xyphoid		
Process		
Waist		
Mid-Hip		

Caution: Drawstring contains natural rubber latex.

Important

Exact measurements are critical for this garment to ensure a proper fit. If you'd like to learn more about measuring and fitting, attend our Medically Complex Edema Basic Fitter Training. To sign up, visit **sigvariseducation.com** or contact your local territory manager for more information.

Alternatively, call Customer Care Solution Center at **800-322-7744**, or e-mail **us_orders@sigvaris.com**, to receive a remote consultation/training.

Supplies Needed

- Cell phone with camera.
 Photos of the torso with measurement markings must be emailed to:
- us_orders@sigvaris.comMeasuring instructions
- SIGVARIS GROUP Measuring tape and body pen (or eyeliner pencil).
- Signed Custom Order Terms & Conditions Form (include with order).

and forms.

Compreshort

CUSTOM

Compression LevelColor10–15mmHgImage: ColorBlack

Features

The Compreshort offers mild, supportive compression for the treatment of abdominal or truncal edema. Available in short and capri lengths, patients with lymphedema and lipedema benefit from the therapeutic compression and support the garment provides.

To review the standard product order form, please see page 56.

Ideal for

- Lymphedema
- Lipedema

Includes

 \cdot Compreshort

Product Selection Tip

May be helpful for patients with lipedema, lymphedema, or lipolymphedema in the trunk and thigh



Compreshort

Product available in **short**, **capri**, **and custom lengths**.



Custom

Compreshort сизтом

Patient Name:	Contact Name:
Account Name:	Account #:
Account Phone #:	P.O. #:
Height:	Weight:
Ship Name & Address:	Date:
Product Information	
Custom Compreshorts are ideal for patien range. Product includes one Compreshort	
Short Length	



Caution: Elastic Band in sizes 2XL and larger contains natural rubber latex. **Note:** Ready to wear sizes are available in short and capri length.

Measuring Instructions

Step One:

Record the waist, hip, and midthigh measurements

Step Two:

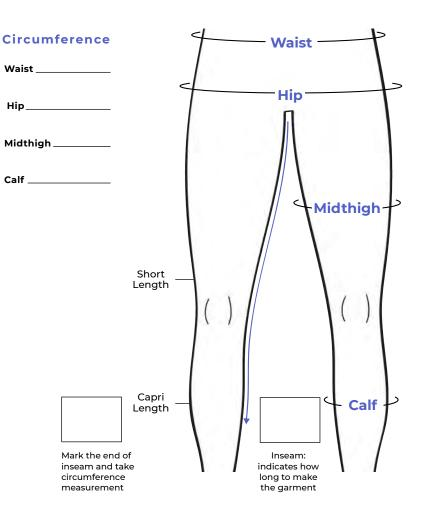
Measure from the groin down and indicate the garment inseam length. Record the inseam length

Step Three:

Mark the end of the inseam and take a circumference measurement at that point. Record the inseam circumference

Step Four:

After recording these measurements, please call Customer Care Solution Center: **800-322-7744**



Important

Exact measurements are critical for this garment to ensure a proper fit. If you'd like to learn more about measuring and fitting, attend our Medically Complex Edema Basic Fitter Training. To sign up, visit **sigvariseducation.com** or contact your local territory manager for more information.

Alternatively, call Customer Care Solution Center at **800-322-7744**, or e-mail **us_orders@sigvaris.com**, to receive a remote consultation/training.

Supplies Needed

Cell phone with camera.
 Photos of relevant limbs with
 measurement markings
 must be emailed to:

us_orders@sigvaris.com

- Measuring instructions and forms.
- SIGVARIS GROUP Measuring tape and body pen (or eyeliner pencil).
- Signed Custom Order Terms & Conditions Form (include with order).



Chipflow

Ideal for patients in need of an easy-to-don garment that pairs the massaging effect of foam with an inelastic wrap for a high level of containment.



Gradient compression, high containment

The Chipflow pairs an inelastic wrap with a chip foam liner to form a garment that can be worn day or night. This garment is customsized to fit individuals with a small ankle and large calf, commonly seen in patients with lymphatic disorders.

Each Chipflow garment contains a channeled foam liner which creates a pressure gradient that promotes lymph fluid movement and healthy skin. It also contains a unique splitankle zone that allows for independent application while maintaining compression. The inelastic wrap is applied over the liner to allow for proper distribution of compression and a high level of containment.

Each Chipflow garment includes the Compreboot with gripper patches to allow for foot compression without slippage. Additionally, each garment includes non-compressive liners for protection of the skin.

This product is patent pending.



Ideal for

- Lymphedema
- Post surgical or non-specified edema
- Lipedema

Custom Garments LOWER EXTREMITY



us_orders@sigvaris.com P: 800-322-7744 ⋅ F: 800-481-5488

Chipflow

CALF & FOOT

Compression Level

Variable compression



Features

The Chipflow Calf & Foot is an easy to apply garment made with comfortable, low profile, chip foam and an inelastic wrap. This combination provides gradient compression and high containment for the calf and foot.

Ideal for

- Lymphedema
- Lipedema
- · Post surgical or non-specified edema

Includes

- •1 Chipflow Calf
- ·1 Compreboot Foot
- •1 Chip Foam Liner
- · 1 Pair of non-compressive Basic Liners

Product Selection Tip

May be right for patients who present Lymphedema in the calf and foot that requires compression paired with massaging mechanism of chip foam.



Custom

Chipflow CALF & FOOT

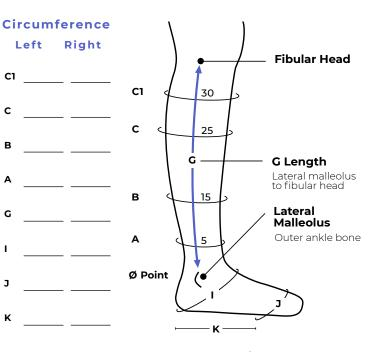
Patient Name:	Contact Name:
Account Name:	Account #:
Account Phone #:	P.O. #:
Ship Name & Address:	Date:

Product Information

Product includes one custom Chipflow Calf, one Compreboot Standard Foot wrap, one Chip Foam Liner, and one pair of non-compressive Basic Liners*.

Right Calf	Color: Black	Quantity:
□ Right Foot	Color: Black:	Quantity:
□ Left Calf	Color: Black	Quantity:
□ Left Foot	Color: Black:	Quantity:





K: Measure **medial** length from heel to 1st metatarsal head

Important

Exact measurements are critical for this garment to ensure a proper fit. If you'd like to learn more about measuring and fitting, attend our Medically Complex Edema Basic Fitter Training. To sign up, visit **sigvariseducation.com** or contact your local territory manager for more information.

Alternatively, call Customer Care Solution Center at **800-322-7744**, or e-mail **us_orders@sigvaris.com**, to receive a remote consultation/training.

Supplies Needed

• Measuring instructions and forms.

• SIGVARIS GROUP Measuring tape and body pen (or eyeliner pencil).

Chipflow Calf Size Chart (A–C1) (Available in Black Only)

Note: Product contains Measurement Limitations with Min & Max sizing for ankle and calf

	Min	Max
C1	31cm	69cm
С	31cm	69cm
В	26cm	59cm
А	19cm	51cm
Black		
G Length	27cm	42cm
	Measurement Dis	claimer

Max calf < 2x ankle



Chipflow

FULL LEG

Compression Level Variable compression



Features

The Chipflow Full Leg is an easy to apply garment made with comfortable, low profile, chip foam and an inelastic wrap. This combination provides gradient compression and high containment throughout the full leg.

Ideal for

- Lymphedema
- Lipedema
- Post surgical or non-specified edema

Includes

- •1 Chipflow Full Leg
- ·1Compreboot Foot
- •1 Chip Foam Liner
- ·1 Pair of non-compressive Cotton Liners

Product Selection Tip

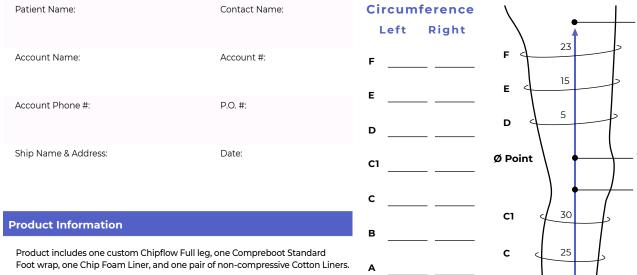
May be right for patients who present Lymphedema in the full leg and require compression paired with massaging mechanism of foam.



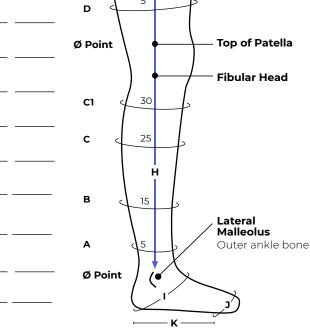
Custom

Chipflow FULL LEG

Gluteal Fold



Right LegColor: BlackQuantity:Right FootColor: Black:Quantity:Left LegColor: BlackQuantity:Left FootColor: Black:Quantity:



K: Measure **medial** length from heel to 1st metatarsal head

Important

Exact measurements are critical for this garment to ensure a proper fit. If you'd like to learn more about measuring and fitting, attend our Medically Complex Edema Basic Fitter Training. To sign up, visit **sigvariseducation.com** or contact your local territory manager for more information.

Alternatively, call Customer Care Solution Center at **800-322-7744**, or e-mail **us_orders@sigvaris.com**, to receive a remote consultation/training.

Supplies Needed

• Measuring instructions and forms.

• SIGVARIS GROUP Measuring tape and body pen (or eyeliner pencil).

Chipflow Full Leg Size Chart (A–C1) (Available in Black Only)

Note: Product contains Measurement Limitations with Min & Max sizing for ankle, calf, and thigh

	Min	Max
F	48cm	90cm
Е	43cm	84cm
D	38cm	81cm
Cl	31cm	69cm
С	31cm	69cm
В	26cm	59cm
А	19cm	51cm
Black		
H Length	66cm	91cm
	Measurement Dis	claimer
	Max thigh < 2x calf	Max calf < 2x ankle



Armassist

Ideal for patients who need a custom compression garment with high containment.



Firm, durable compression with high containment

The Armassist offers 30–40mmHg of firm, gradient compression. Ideal for patients with moderate to severe lymphedema, the Armassist is constructed with a durable, high grade fabric and includes adjustable hook and loop straps. The adjustable straps may be positioned to properly shape and contain the limb. The strap positioning also ensures the gradient application of compression.

To support increased ease of application of the product, a zipper along the forearm is included. The zipper minimizes the need for arm strength and dexterity and encourages independent wear and removal. The Armassist also includes a hand piece made with palm and dorsal foam for hand and wrist compression. To increase compression at a specific location on the limb, apply the included Unistrap.

Clinicians may customize this garment to their patient's needs by selecting the preferred foam.



Ideal for

• Lymphedema

Includes

- Armassist
- •1 Unistrap
- · 1 Pair of non-compressive Cotton Liners

Product Selection Tip

May be right for patients with moderate to severe lymphedema

Custom Garments UPPER EXTREMITY

Measuring and Ordering CUSTOM GARMENTS

Measuring instructions and order forms for custom Armassist compression wear are found in the following pages, and can also be found online at the link on those pages.

Our Customer Care team is available to assist you through the process of ordering a custom Armassist. From determining if your patient is a good candidate for a custom garment to providing measuring guidance, we are here to help!

To assist in making the custom garment, we require photos of the patient as the measurements are taken, and the measurement marks must be visible in the photos. Please email the photos to **us_orders@sigvaris.com**.

All custom garments in the catalog are patterned and custom made according to the provided measurements at our manufacturing facility in Holland, Michigan.

Contact us: 1.800.322.7744, ext. 1 us_orders@sigvaris.com

Durability for long-term wear and comfort

Durable high grade textiles give the product unsurpassed quality and ensures long-term wear

Increased Adjustability

Straps extended for increased adjustability and improved application of compression

Seamless Compression

Palm and dorsum foam offer compression to the hand with the same garment



CUSTOM Measuring Instructions

Armassist

Important

Exact measurements are critical for this garment to ensure a proper fit. If you'd like to learn more about measuring and fitting, attend our Medically Complex Edema Basic Fitter Training. To sign up, visit **sigvariseducation.com** or contact your local territory manager for more information.

Alternatively, call Customer Care Solution Center at **800-322-7744**, or e-mail **us_orders@sigvaris.com**, to receive a remote consultation/training.

Supplies Needed

Cell phone with camera.
 Photos of the arm with
 measurement markings
 must be emailed to:

us_orders@sigvaris.com

- Measuring instructions and forms.
- SIGVARIS GROUP Measuring tape and body pen (or eyeliner pencil).
- Signed Custom Order Terms & Conditions Form (include with order).

INSTRUCTIONS

All measurements should be recorded in centimeters. Apply slight tension to hold the tape measure in place.

STEP 1: Locate Landmarks

- 1. Encircle arm with tape measure located as high as possible at axilla. Mark on the proximal edge of tape at the anterior, dorsal, and posterior aspects of arm, and record the circumference on the line labeled posterior axilla.
- 2. Encircle elbow with the distal edge of a tape measure aligned at the elbow crease and olecranon process (elbow). Mark the dorsal aspect of the elbow along this edge, and record the circumference on the line labeled elbow (Ø point).
- 3. Encircle wrist with the distal edge of a tape measure aligned with the ulnar styloid process. Mark the dorsal aspect of the wrist along this edge, and record the circumference on the line labeled ulnar styloid.

STEP 2: Locate Circumference Measurement Positions

- 1. Starting with "0" of the tape measure at your mark on the dorsal aspect of the elbow, mark the dorsal aspect of the upper arm in 5cm increments up to the mark made from the axilla on the dorsal aspect of the arm.
- 2. Starting with the "0" of the tape measure at your mark on the dorsal aspect of the elbow, mark the dorsal aspect of the forearm in 5cm increments down to the mark made for the ulnar styloid on the dorsal aspect of the arm.

STEP 3: Measure Lengths

- 1. Measure upper arm from anterior axilla (inside armpit) to the elbow crease and record length on box A.
- 2. Measure upper arm from posterior axilla (outside armpit) to the olecranon process (elbow) and record length on box B.
- 3. Measure the forearm along dorsal aspect from elbow (as marked at the mid-point between olecranon process and elbow crease) to the ulnar styloid as indicated on diagram and record length on box C.
- 4. Measure hand from your mark on dorsal aspect of wrist to the third metacarpal head and record length on box D.
- 5. Measure width of hand across dorsal metacarpal heads and record width on box E.

STEP 4: Measure Circumferences

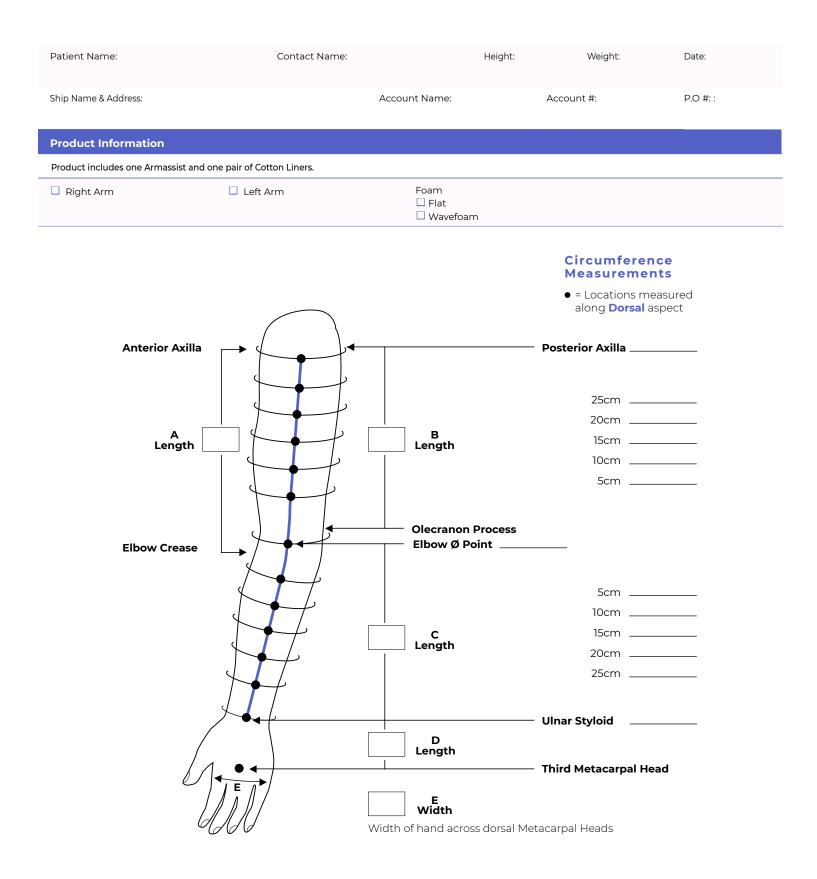
- 1. Encircle arm with a tape measure at each mark located between the elbow and axilla, and record each circumference on the line corresponding to each position.
- 2. Encircle arm with a tape measure at each mark located between the elbow and ulnar styloid, and record each circumference on the line corresponding to each position.

TAKE DIGITAL PHOTOS (REQUIRED) AFTER MEASUREMENT MARKINGS ARE MADE. EMAIL TO: us_orders@sigvaris.com

NOTE: Armassist is available in: 7099-AR FlatFoam, 7199-AR Wavefoam, 7299-AR Super FlatFoam, 7399-AR Super WaveFoam.

Custom

Armassist





Legassist

Ideal for patients who need a custom compression garment with high containment.



Firm, durable compression with high containment

Sigvaris Legassist garments are ideal for patients with moderate to severe lymphedema. Manufactured with medical grade textiles, the Legassist line of custom compression garments are the industry standard for custom lymphedema compression wear for day or night. Constructed with a non-stretch medical grade fabric that is non-static and non-absorbent, the Legassist garments are manufactured with precision and a high standard of quality to the custom specifications provided by the clinician.

The Legassist product is made with Flat Foam or Wavefoam (selected by clinician and patient) which encourage the movement and drainage of lymph fluid and contains a zipper panel for easy application and removal. Clinicians and patients may further customize the garment by adding strapping over the knee or by selecting the optional Belt and Hip Attachment.

The Legassist line of products is clinically proven to be effective for the containment and reduction of edema and have helped thousands of lymphedema patients worldwide experience an improved quality of life.



Ideal for

Lymphedema

Product Selection Tip

Select this custom-sized garment for patients with moderate to severe lymphedema

Custom Garments LOWER EXTREMITY



Durable fabric is non-stretch,

Legassist – CALF & FOOT

Compression Level





Black & Green

Includes

- \cdot Legassist Calf and Foot
- \cdot Compreboot Plus Foot
- \cdot 1 Pair of non-compressive Cotton Liners

Compression Level







Includes

- Legassist Calf and Foot
- Compreboot Plus Foot
- · 1 Pair of non-compressive Cotton Liners

Legassist Lobule — Compression System

Compression Level






Includes

- Legassist Lobule Compression System
- ·1 Pair of non-compressive Cotton Liners

Legassist -FULL LEG

Compression Level





Green

Includes

- \cdot Legassist Full Leg
- \cdot Compreboot Plus Foot
- \cdot 1 Pair of non-compressive Cotton Liners

Features

The Legassist Calf and Foot is a low profile and lightweight custom garment offering gradient compression from ankle to knee bend.

See page 114 for measuring chart and instructions



Features

The Legassist Calf and Foot is a low profile and lightweight custom garment offering gradient compression from ankle to knee bend.

See page 116 for measuring chart and instructions

Features

The Legassist LCS is a custom garment that lifts enlarged areas. The garment may be paired with the Calf and Foot or Belt and Hip Attachment for additional support.

See page 120 for measuring chart and instructions



Features

The Legassist Full Leg is a low profile and lightweight custom garment offering gradient compression from the foot to gluteal fold.

See page 124 for measuring chart and instructions





Measuring and Ordering CUSTOM GARMENTS

Measuring instructions and order forms for custom Legassist Calf & Foot compression wear are found in the following pages, and can also be found online at the link below.

Our Customer Care team is available to assist you through the process of ordering a custom Legassist Calf & Foot. From determining if your patient is a good candidate for a custom garment to providing measuring guidance, we are here to help!

To assist in making the custom garment, we require photos of the patient as the measurements are taken, and the measurement marks must be visible in the photos. Please email the photos to **us_orders@sigvaris.com**.

All custom garments in the catalog are patterned and custom made according to the provided measurements at our manufacturing facility in Holland, Michigan.

Contact us: 1.800.322.7744, ext. 1 us_orders@sigvaris.com

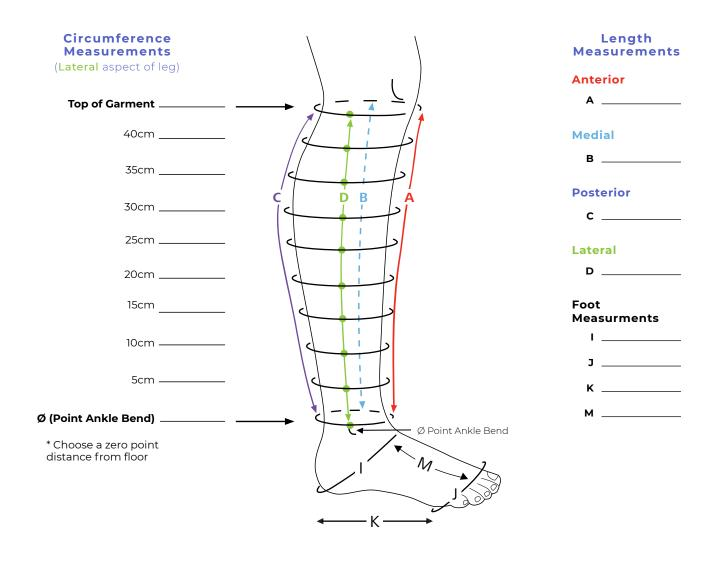


Custom

Legassist

Patient Name:	Contact Name:	Height:	Weight:	Date:
Ship Name & Address:	Accour	nt Name:	Account #:	P.O #: :
Product Information				
Product includes one Legassist Calf, one C	Compreboot Plus Foot, and one pair of Cotto	on Liners.		
□ Right Leg Size: □ Regular □ Super	 Left Leg Size: Regular Super 	Foam □ Flat □ Wavefoam	Additional Foot Op Custom Medab	otion oot (additional charge)
□ Right Leg Size: □ Regular □ Super	 Left Leg Size: Regular Super 	Foam □ Flat □ Wavefoam	Additional Foot Of Custom Medab	otion oot (additional charge)

Note: If the greatest circumference measurement is >60cm, order a Super.







CUSTOM Measuring Instructions



Important

Exact measurements are critical for this garment to ensure a proper fit. If you'd like to learn more about measuring and fitting, attend our Medically Complex Edema Basic Fitter Training. To sign up, visit sigvariseducation.com or contact your local territory manager for more information.

Alternatively, call Customer Care Solution Center at 800-322-7744, or e-mail us_orders@sigvaris.com, to receive a remote consultation/training.

Supplies Needed

· Cell phone with camera. Photos of the leq with measurement markings must be emailed to: us_orders@sigvaris.com

- Measuring instructions and forms.
- SIGVARIS GROUP Measuring tape and body pen (or eyeliner pencil).
- Signed Custom Order Terms & Conditions Form (include with order).

INSTRUCTIONS

All measurements should be recorded in centimeters. Apply slight tension to hold the tape measure in place.

STEP 1: Locate Landmarks

- 1. The ideal placement for the top edge of the garment is two finger widths below the popliteal crease, and across the fibular head and tibial tuberosity. However, the position of the top of garment can be customized, if needed, to overlap better with a Legassist LCS thigh piece. Encircle leg with top edge of tape measure at the desired location. Using the SIGVARIS GROUP body pen, trace a line around the leg along the top edge of the tape and measure and record the circumference on top of garment line.
- 2. Encircle leg with bottom edge of tape measure aligned with the ankle bend. Mark leg on this edge of tape at the anterior, medial, posterior and lateral aspects, and record the circumference on the line labeled ankle bend (ø point).

STEP 2: Locate Circumference Measurement Positions

1. Starting with "0" of the tape measure at your mark on the lateral aspect of the ankle bend, mark the leg in 5cm increments up to your mark on the lateral aspect of the top of garment.

STEP 3: Measure Lengths

- 1. Measure leg from your mark on the anterior aspect of the ankle bend the anterior aspect of top of garment and record length on line marked A.
- 2. Measure leg from your mark on the medial aspect of the ankle bend to the medial aspect of top of garment and record length on line marked B.
- 3. Measure leg from your mark on the posterior aspect of the ankle bend to the posterior aspect of top of garment and record length on line marked C.
- 4. Measure leg from your mark on the lateral aspect of the ankle bend to the lateral aspect of top of garment and record length on line marked D.

STEP 4: Measure Circumferences

1. Encircle leg with a tape measure at each mark located between the ankle bend and top of garment, and record each circumference on the line corresponding to each position.

STEP 5: Measure Foot

- 1. Measure foot from heel to 1st metatarsal head (or desired boot length) and record length on line K.
- 3. Encircle the instep of foot and apex of heel with a tape measure and record the circumference on line I.
- 2. Measure top of foot from the 3rd metatarsal head to ankle bend and record length on line M.
- 4. Encircle the foot across the metatarsal heads and record the circumference on Line J.

TAKE DIGITAL PHOTOS (REQUIRED) AFTER MEASUREMENT MARKINGS ARE MADE. EMAIL TO: us_orders@sigvaris.com

NOTE: Legassist Calf & Foot is available in:

7099-BK Flat Foam, 7199-BK WaveFoam, 7299-BK Super, Flat Foam, 7399-BK Super, WaveFoam.

us_orders@sigvaris.com P: 800-322-7744 · F: 800-481-5488



Measuring and Ordering CUSTOM GARMENTS

Measuring instructions and order forms for custom Legassist Calf & Foot with Shelf compression wear are found in the following pages, and can also be found online at the link below.

Our Customer Care team is available to assist you through the process of ordering a custom Legassist Calf & Foot with Shelf. From determining if your patient is a good candidate for a custom garment to providing measuring guidance, we are here to help!

To assist in making the custom garment, we require photos of the patient as the measurements are taken, and the measurement marks must be visible in the photos. Please email the photos to **us_orders@sigvaris.com**.

All custom garments in the catalog are patterned and custom made according to the provided measurements at our manufacturing facility in Holland, Michigan.

Contact us: 1.800.322.7744, ext. 1 us_orders@sigvaris.com

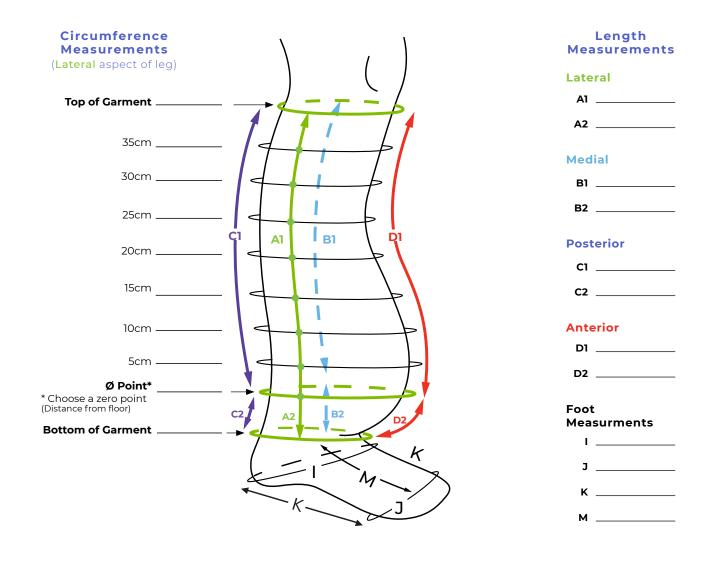


Custom

Legassist

Patient Name:	Contact Name	e:	Height:	Weight:	Date:			
Ship Name & Address:		Account Name:		Account #:	P.O #: :			
Product Information Product includes one Legassist Calf, one Compreboot Plus Foot, and one pair of Cotton Liners.								
Right Leg Foam Additional Foot Option								
Left Leg	🗆 Flat 🛛 Wavefoam	🗆 Custom Medak	poot (addition	al charge)				

Note: If the greatest circumference measurement is >60cm, order a Super.









CUSTOM Measuring Instructions

Legassist

Important

Exact measurements are critical for this garment to ensure a proper fit. If you'd like to learn more about measuring and fitting, attend our Medically Complex Edema Basic Fitter Training. To sign up, visit **sigvariseducation.com** or contact your local territory manager for more information.

Alternatively, call Customer Care Solution Center at **800-322-7744**, or e-mail **us_orders@sigvaris.com**, to receive a remote consultation/training.

Supplies Needed

 Cell phone with camera.
 Photos of the leg with measurement markings must be emailed to:
 us_orders@sigvaris.com

us_orders@sigvaris.com

• Measuring instructions and forms.

• SIGVARIS GROUP Measuring tape and body pen (or eyeliner pencil).

• Signed Custom Order Terms & Conditions Form (include with order).

INSTRUCTIONS

All measurements should be recorded in centimeters. Apply slight tension to hold the tape measure in place.

STEP 1: Choose The Zero Point (Ø point)

The zero point is unique to the Legassist Calf & Foot with Shelf garment. It is the reference point from which all other measurements are taken, in order to determine the lengths needed for the custom garment to fit the patient's individual ankle shape. Encircle leg with bottom edge of tape measure immediately above the shelf, at the lowest aspect of the curve of the ankle lobule where a tape measure can be applied without sliding off. Trace a line around the leg along the bottom edge of the tape using the SIGVARIS GROUP body pen, and record the circumference on Ø point line. Document your zero point location by measuring the distance from the floor.

STEP 2: Choose Where The Garment Will End Distally - "bottom of garment"

Encircle leg with bottom edge of tape measure where the ankle lobule touches the ankle and/or foot. Do not pull tape under shelf. Mark leg on this edge of tape at the anterior, medial, posterior and lateral aspects, and record the circumference on the line labeled bottom of garment. The smallest ankle measurement is not relevant for this product. The product is designed to hug and lift the ankle lobule.

STEP 3: Choose Where The Garment Will End Proximally - "top of garment"

The ideal placement for the top edge of the garment is two finger widths below the popliteal crease, and across the fibular head and tibial tuberosity. However, the position of the top of garment can be customized, if needed, to overlap better with a Legassist LCS thigh piece. Encircle leg with top edge of tape measure at the desired location. Using the SIGVARIS GROUP body pen, trace a line around the leg along the top edge of the tape and measure and record the circumference on top of garment line.

STEP 4: Measure And Record Lengths

Measure each of the lengths below from the Zero Point, following the contour of the leg and ankle, but not extending the tape measure into folds. Lengths measured distal to the Zero Point should end where the ankle lobule touches the ankle or foot at the bottom of garment versus extending the tape measure up under the lobule. Record lengths as follows:

Lateral (A) Lengths:

Al: Measure & record lateral length from Ø point to top of garment

A2: Measure & record lateral length from Ø point to bottom of garment

Medial (B) Lengths

B1: Measure & record medial length from Ø point to top of garment

B2: Measure & record medial length from Ø point to bottom of garment

Posterior (C) Lengths

Cl: Measure & record posterior length from Ø point to top of garment

C2: Measure & record posterior length from Ø point to bottom of garment

Anterior (D) Lengths

D1: Measure & record anterior length from \varnothing point to top of garment

D2: Measure & record anterior length from Ø point to bottom of garment

CUSTOM Measuring Instructions

STEP 5: Measure And Record Circumferences

On the lateral aspect of the leg only, mark every 5cm moving proximally from the zero point. Next, record the circumferences at each point, making sure that the measuring tape is parallel to the floor.

STEP 6: Measure Foot

- 1. Measure the circumference from where the shelf touches instep of the foot to the apex of the heel and record on line I.
- 2. Measure the foot circumference at the metatarsal heads and record on line J.
- 3. Measure the length from the 1st metatarsal head to the posterior aspect of the heel, and record one line K.
- 4. Measure the length from the dorsal aspect of the third metatarsal head to where the shelf touches the instep of the foot and record on line M.

STEP 7: Pictures

Now that you have completed your measurements, take pictures of the leg (front, back, side) that show all of the measurement markings, as well as the overall shape of the leg. This will assist our expert design team to further customize the garment according to your patient's individual needs. Email the pictures with your completed forms to: **us_orders@sigvaris.com**. Don't forget to record the patient's age, height, and weight, as this also helps with customizing the garment.

STEP 8: Select Additional Options

You are ready to complete your forms and place the order.

Choose right or left leg

Choose Size: If the greatest leg circumference is >60cm, order a Super.

Choose Flat or Wavefoam (recommended)

Choose Compreboot Plus (included) or Custom Medaboot (additional charge)

TAKE DIGITAL PHOTOS (REQUIRED) AFTER MEASUREMENT MARKINGS ARE MADE. EMAIL TO: us_orders@sigvaris.com

NOTE: Legassist Calf & Foot With Shelf is available in: 7099-BK Flat Foam, 7199-BK WaveFoam, 7299-BK Super, Flat Foam, 7399-BK Super, WaveFoam.





Measuring and Ordering

Measuring instructions and order forms for custom Legassist Lobule Compression System (LCS) compression wear are found in the following pages, and can also be found online at the link below.

Our Customer Care team is available to assist you through the process of ordering a custom Legassist Lobule Compression System (LCS). From determining if your patient is a good candidate for a custom garment to providing measuring guidance, we are here to help!

To assist in making the custom garment, we require photos of the patient as the measurements are taken, and the measurement marks must be visible in the photos. Please email the photos to **us_orders@sigvaris.com**.

All custom garments in the catalog are patterned and custom made according to the provided measurements at our manufacturing facility in Holland, Michigan.

Contact us: 1.800.322.7744, ext. 1 us_orders@sigvaris.com

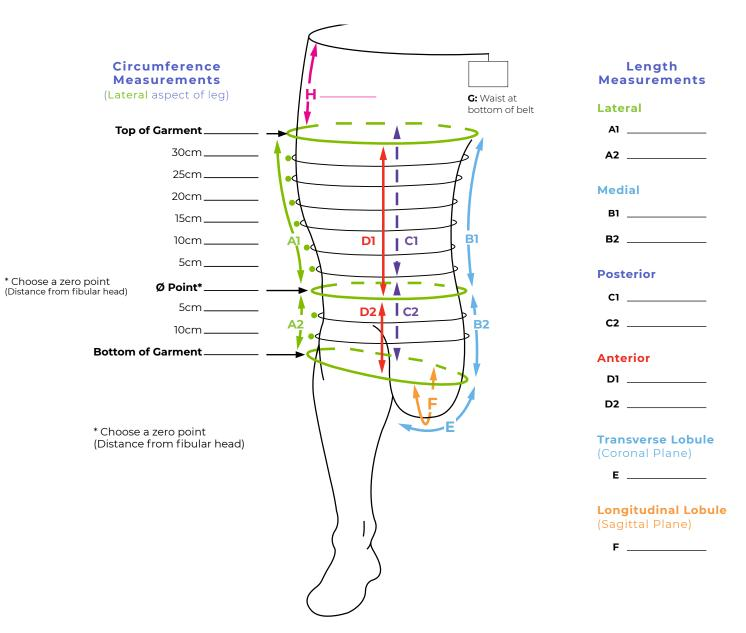


Custom

Legassist LOBULE COMPRESSION SYSTEM (LCS)

Patient Name:	Contact Name:	Height:	Weight:	Date:
Ship Name & Address:	Account Name:	,	Account #:	P.O #::
Product Information				
Product includes one Legassist Lobule Con	npression System (LCS) and one pair of Cotton Liners.			
🗌 Right Leg	Left Leg	Foam		Optional
Size: 🗌 Regular 🗌 Super	Size: 🗌 Regular 🛛 Super	Flat Wavefe	bam	Hip Attachment

Note: If the greatest circumference measurement is >90cm, order a Super.





CUSTOM Measuring Instructions

Legassist

Important

Exact measurements are critical for this garment to ensure a proper fit. If you'd like to learn more about measuring and fitting, attend our Medically Complex Edema Basic Fitter Training. To sign up, visit **sigvariseducation.com** or contact your local territory manager for more information.

Alternatively, call Customer Care Solution Center at **800-322-7744**, or e-mail **us_orders@sigvaris.com**, to receive a remote consultation/training.

Supplies Needed

 Cell phone with camera. Photos of the leg with measurement markings must be emailed to: us_orders@sigvaris.com

us_orders@sigvaris.com

- Measuring instructions and forms.
- SIGVARIS GROUP Measuring tape and body pen (or eyeliner pencil).
- Signed Custom Order Terms & Conditions Form (include with order).

INSTRUCTIONS

All measurements should be recorded in centimeters. Apply slight tension to hold the tape measure in place.

STEP 1: Choose The Zero Point (Ø point)

The zero point is unique to the Legassist LCS garment. It is the reference point from which all other measurements are taken, in order to determine the lengths needed for the custom garment to fit the patient's individual leg shape. Choose a location proximal to the knee joint where the leg shape is the most cylindrical and the tape measure can be positioned circumferentially around the leg and exactly parallel to the floor. Trace a line around the leg at this Zero Point using the SIGVARIS body pen and record the circumference on Ø point line. If possible, document the location of the zero point by measuring the distance from the head of the fibula to the zero point.

STEP 2: Choose Where The Garment Will End Distally - "bottom of garment"

The length of the Legassist LCS will depend on how low the medial knee lobule hangs down. Start by marking the lowest aspect of the curve of the lobule where a tape measure could be applied without sliding off (lobule apex). Next, choose and mark a point on the lateral aspect of the leg where the garment will overlap the lower leg piece by at least 3 centimeters and create no more than a 30degree downward angle or no more than 10 degree upward angle to the lobule apex. Encircle the leg from this point to the lobule apex, with the tape measure positioned just above your marking points. Trace this circumference with your body pen along the bottom edge of the tape and record the circumference measurement on bottom of garment line.

Problem Solving

If the bottom of garment is proximal to the knee, due to a lobule positioned very high on the thigh, you will need to measure for a customized Legassist TH system that overlaps with the Legassist LCS.

If the bottom of garment extends down to the mid-lower leg or ankle, due to a lobule positioned very low on the leg, you will need to measure for a customized Legassist Calf & Foot that is shortened to best overlap with the Legassist LCS.

STEP 3: Choose Where The Garment Will End Proximally - "top of garment"

You may choose to end the garment circumferentially at the gluteal crease, or extend the garment proximally on the lateral aspect of the thigh to the greater trochanter. Mark your preferred position for the top of the garment along the medial thigh, at least 4cm distal to the groin. Next, mark your preferred position for the top of the garment along the lateral thigh, anywhere from the level of the gluteal fold to the lateral greater trochanter. Encircle the leg with the proximal edge of the tape measure positioned just below your markings, trace a line around the leg along the top edge of the tape with your body pen, and record the circumference on top of garment line.

STEP 4: Mark the Midline of Garment and Record Lengths

Step back to visualize the leg and your marking points to determine where the midline of the garment would be, medial to lateral, encompassing the lobules. Mark the midline of the garment anteriorly (D) and posteriorly (C) at the top of garment, zero point, and bottom of garment lines. Measure each of the lengths from the zero point, following the contour of the leg but not extending the tape measure into folds. Record lengths as follows:

Legassist

CUSTOM Measuring Instructions

Lateral (A) Lengths:

Al: Measure & record lateral length from Ø point to top of garment

A2: Measure & record lateral length from Ø point to bottom of garment

Medial (B) Lengths

B1: Measure & record medial length from Ø point to top of garment

B2: Measure & record medial length from Ø point to bottom of garment

Posterior (C) Lengths

C1: Measure & record posterior length from Ø point to top of garment

C2: Measure & record posterior length from Ø point to bottom of garment

Anterior (D) Lengths

D1: Measure & record anterior length from $\ensuremath{\varnothing}$ point to top of garment

D2: Measure & record anterior length from Ø point to bottom of garment

STEP 5: Measure And Record Circumferences

Starting from the zero point, on the lateral aspect of the leg only, mark every 5cm proximally from the zero point and mark every 5cm distally from the zero point. Record the circumferences at each point, making sure that the measuring tape is parallel to the floor (Note that some of the spaces to record circumferences may not be used, or you may need to add additional spaces, depending on the length of the limb).

STEP 6: Measure Foot

Measure the size of the lobule for the part of the LCS system that will lift and compress the lobule, called the "Lobule Sling".

Starting at the medial aspect of the lobule, measure the distance from the bottom of garment line to the medial aspect of the leg. Follow the curve of the lobule only to where it touches the leg. Do not extend the tape measure up into the crevices between the lobule and the leg. Record this length as E. At the midline of the lobule, measure from the anterior line of the bottom of garment, underneath the lobule and up to the posterior line of the bottom of garment. Record this length as F.

Hip Attachment (Optional)

- 1. Measure from lateral aspect of gluteal fold to lateral aspect of hip at the desired location for the bottom of the belt, and record length on line H.
- 2. Measure circumference of torso at the desired location for the bottom of the belt, and record circumference on line G.

STEP 8: Pictures

Now that you have completed your measurements, take pictures of the leg (front, back, side) that show all of the measurement markings, as well as the overall shape of the leg. This will assist our expert design team to further customize the garment according to your patient's individual needs. Email the pictures with your completed forms to: **us_orders@sigvaris.com**. Don't forget to record the patient's age, height, and weight, as this also helps with customizing the garment.

STEP 9: Select Additional Options

You are ready to complete your forms and place the order.

Choose right or left leg

Choose Size: If the greatest leg circumference is >90cm, order a super.

Choose Flat or Wavefoam (recommended)

Choose Hip Attachment, if desired (recommended)

Fitting Tips

The ropey, thicker seam should be positioned laterally, and the tag is positioned at the top of the garment straps pull lateral to medial.

TAKE DIGITAL PHOTOS (REQUIRED) AFTER MEASUREMENT MARKINGS ARE MADE. EMAIL TO: us_orders@sigvaris.com

us_orders@sigvaris.com P: 800-322-7744 · F: 800-481-5488





Measuring and Ordering CUSTOM GARMENTS

Measuring instructions and order forms for custom Legassist Full Leg compression wear are found in the following pages, and can also be found online at the link below.

Our Customer Care team is available to assist you through the process of ordering a custom Legassist Full Leg. From determining if your patient is a good candidate for a custom garment to providing measuring guidance, we are here to help!

To assist in making the custom garment, we require photos of the patient as the measurements are taken, and the measurement marks must be visible in the photos. Please email the photos to **us_orders@sigvaris.com**.

All custom garments in the catalog are patterned and custom made according to the provided measurements at our manufacturing facility in Holland, Michigan.

Contact us: 1.800.322.7744, ext. 1 us_orders@sigvaris.com



Custom

Legassist

Ship New 8 Address be to be checked where the second secon	P.O #: :				
Product includes one Legassist Full Leg, one Comprebot Plus Foot, and one pair of Cotton Liners. Right Leg Left Leg Foam Additional Foot Option Right Leg Super Size: Regular Super Plat Custom Medaboot (additional charges ter if the greatest circumference measurement is >90cm, order a Super. Circumference Measurements - : Locations measured along Left a super of leg Top of Garment - : Locations measured along Left a super of leg Com - : Locations measured along Left a super of leg - : Locations measured along - : L		Account #:	Account Name:		Ship Name & Address:
Right Leg Left Leg Foam Additional Foot Option Size: Regular Super Size Regular Super Super e: If the greatest circumference measurement is >90cm, order a Super. Circumference Measurements - = Locations measured along Lateral aspect of leg Top of Garment 35cm 20cm 15cm 10cm 10cm 5cm 0 Point Mid Patella Ø Point Scm 10cm 15cm 15cm 10cm 15c					Product Information
Size: Regular Super Size: Regular Super Flat: Custom Medaboot (additional charg Size: Regular Super Size: Regular Super Wavefoam te: If the greatest circumference measurement is >90cm, order a Super. Circumference Image: Circumference Image: Circumference Measurements Image: Circumference Image: Circumference Image: Circumference Image: Circumference Image: Circumference			one pair of Cotton Liners	eg, one Compreboot Plus Foot, and o	Product includes one Legassist Full Le
Sircumference • Locations measured along Top of Carment 35cm 30cm 30cm 20cm 15cm 10cm 5cm 0 Point 6 Point 5cm 10cm 3cm	Optional narge) 🗌 Hip Attachm		🗆 Flat		
Measurements • = Locations measured along Lateral aspect of leg Top of Garment 35cm 20cm 25cm 20cm 15cm 0cm 5cm 0 Point Ø Point Ø Bottom 0f Patella Ø Point Scm 10cm 10cm 5cm 0 Bottom 0f Patella 0 Cl Value 10cm 10cm 0 Bottom 0 Fatella 0 Cl 0 Scm 10cm 10cm 10cm 10cm 10cm 10cm 10cm 10cm 10cm 25cm 20cm 25cm 30cm 30cm 30cm 30cm 30cm 30cm 30cm 30cm 30cm				surement is >90cm, order a Super.	te: If the greatest circumference meas
Lateral aspect of leg G: Waist at bottom 35cm G: Waist at bottom 30cm G: Waist at bottom 0 G: Waist at bottom 10cm G: Waist at bottom 0 Fatella D: No straps provided over knee 0 Mid Patella Mid Patella 0 Bottom Fatella No straps provided over knee 10cm G: Patella G: Patella C: Patella 10cm G: Patella G: Patella G: Patella G: Patella 20cm G: Patella G: Patella G: Patella G: Patella G: Patella 30cm G: Patella G	Length Measurements				
Top of Carment of belt 35cm	Lateral	battam			
30cm	A1	bottom		· L H	Top of Garment
30cm	A2				75
25cm 20cm 15cm 10cm 5cm of Top of Patella of Top of Patella of Dottom of Patella of Point of Point of Point of Potella of Potella of Patella of Patella of Dottom of Patella of Dottom of Patella of Dottom of Patella of Dottom of Patella of Dottom of Patella of Dottom of Patella of Dottom i i i i i i i i i i	Medial				
15cm 10cm 5cm Ø Point Ø Point Ø Bottom of Patella Ø Bottom of Patella Ø Point Ø Bottom of Patella Ø Doint Ø Doint Ø Bottom O Bottom Ø Bottom Or Patella Ø Doint Ø Doint O Doint </td <td>B1</td> <td></td> <td></td> <td></td> <td></td>	B1				
10cm C1 A1 B1 D1 5cm Ø Top of Patella No straps provided over knee Mid Patella Ø Bottom of Patella No straps provided over knee Ø Point Ø Bottom of Patella No straps provided over knee Scm C2 A2 B2 10cm C2 A2 B2 D2 30cm C2 A2 B2 D2 35cm O O O O	B2				20cm
10cm 5cm Ø Point Ø Point Ø Bottom of Patella Ø Point Ø Bottom of Patella Ø Doint					15cm
Ø Point Ø Top of Patella Mid Patella Ø Bottom Of Patella Ø Point Ø Bottom Of Patella Scm Ø Point 10cm Iscm 20cm C2 35cm O 35cm O	Posterior				10cm
Ø Point Patella Mid Patella Ø Bottom Ø Point Ø Bottom Scm of Patella 10cm 15cm 20cm C2 30cm 35cm	C1				5cm
Mid Patella Ø Point Ø Point Ø Point Scm 10cm 15cm 20cm 25cm 30cm 35cm C2 B2 D No straps provided over knee No straps provided over knee Unless box is checked	C2				
Ø Point Scm 10cm 15cm 20cm 25cm 30cm 35cm		ovided over knee		Patella	
5cm	Anterior	s checked		Ø Bottom	
10cm	DI			of Patella	
15cm	D2		71		5cm
20cm C2 A2 B2 D2 30cm 35cm	Knee		1		10cm
25cm 30cm 35cm	E		Ĩ		15cm
25cm 30cm 35cm			/ D2	C2 A2 B2	20cm
35cm	Foot Measurments		/		
	I		/		
	J				
	к				
	M			- Kt	
Ankle Bend	M				Ankle Bend



For a PDF of the product ordering form, scan the QR code or visit sigvaris.group/mceforms sigvaris.group/mceforms

CUSTOM Measuring Instructions

Legassist

Important

Exact measurements are critical for this garment to ensure a proper fit. If you'd like to learn more about measuring and fitting, attend our Medically Complex Edema Basic Fitter Training. To sign up, visit **sigvariseducation.com** or contact your local territory manager for more information.

Alternatively, call Customer Care Solution Center at **800-322-7744**, or e-mail **us_orders@sigvaris.com**, to receive a remote consultation/training.

Supplies Needed

 Cell phone with camera.
 Photos of the leg with measurement markings must be emailed to:
 us_orders@sigvaris.com

us_orders@sigvaris.com

- Measuring instructions and forms.
- SIGVARIS GROUP Measuring tape and body pen (or eyeliner pencil).
- Signed Custom Order Terms & Conditions Form (include with order).

INSTRUCTIONS

All measurements should be recorded in centimeters. Apply slight tension to hold the tape measure in place.

STEP 1: Locate Landmarks

- 1. Encircle leg with top edge of tape measure located at the bottom of patella. Mark leg on this edge of tape at the anterior, lateral, posterior and medial aspects, recording the circumference on the line labeled bottom of patella (Ø point).
- 2. Encircle leg with the bottom edge of the tape measure aligned with the ankle bend. Mark leg on this edge of the tape at the anterior, lateral, posterior and medial aspects, recording the circumference on the line labeled ankle bend.
- 3. Encircle leg with bottom edge of the tape measure aligned with the top of patella. Mark leg on this edge of the tape at the anterior, lateral, posterior and medial aspects, recording the circumference on the line labeled top of patella.
- 4. You may choose to end the garment circumferentially at the gluteal crease, or extend the garment proximally on the lateral aspect of the thigh to the greater trochanter. Mark your preferred position for the top of the garment along the medial thigh, at least 4cm distal to the groin. Next, mark your preferred position for the top of the garment along the lateral thigh, anywhere from the level of the gluteal fold to the lateral greater trochanter. Encircle the leg with the proximal edge of the tape measure positioned just below your markings, trace a line around the leg along the top edge of the tape with your body pen, and record the circumference on top of garment line.

STEP 2: Locate Circumference Measurement Positions

- 1. Starting with "0" of the tape measure at your mark on the lateral aspect of the bottom of patella (Ø point), mark the leg in 5cm incremements down to your mark on the lateral aspect of the ankle bend.
- 2. Repeat step 1, only this time from the top of the patella (Ø point) up to the lateral aspect of the top of garment.

STEP 3: Measure Lengths

Lateral (A1) Lengths:

Measure upper leg from your mark on the lateral aspect of top of patella to your mark on lateral aspect of top of garment. Record length on line A1.

Medial (B1) Lengths

Measure upper leg from your mark on medial aspect of top of patella to your mark on medial aspect of top of garment. Record length on line B1.

Posterior (C1) Lengths

Measure upper leg from your mark on posterior aspect of top of patella to your mark on posterior aspect of top of garment. Record length on line C1.

Anterior (D1) Lengths

Measure upper leg from your mark on anterior aspect of top of patella to your mark on anterior aspect of top of garment. Record length on line D2.

CUSTOM Measuring Instructions



Lateral (A2) Lengths:

Measure lower leg from your mark on the lateral aspect of bottom of patella to your mark on lateral aspect of ankle bend. Record length on Line A2.

Knee Space

Measure leg from your mark on the lateral aspect of top of patella to your mark on lateral aspect of bottom of patella. Record length on line E.

Medial (B2) Lengths

Measure lower leg from your mark on medial aspect of bottom of patella to your mark on medial aspect of ankle bend. Record length on Line B2.

Posterior (C2) Lengths

Measure lower leg from your mark on posterior aspect of bottom of patella to your mark on posterior aspect of ankle bend. Record length on line C2.

Anterior (D2) Lengths

Measure lower leg from your mark on anterior aspect of bottom of patella to your mark on anterior aspect of ankle bend. Record length on line D2.

STEP 4: Measure And Record Circumferences

Upper: Encircle leg with tape measure at each mark located on lateral aspect between the top of patella and top of garment, and record each circumference on the corresponding line.

Knee: Encircle leg with tape measure at mid patella and record each circumference on the corresponding line.

Lower: Encircle leg with tape measure at each mark located on the lateral aspect between bottom of patella and ankle bend, and record each circumference on the corresponding line.

STEP 5: Measure Foot

- 1. Measure foot from heel to 1st metatarsal head (or desired boot length) and record length on line K.
- 2. Measure top of foot from the 3rd metatarsal head to ankle bend and record length on line M.
- 3. Encircle the instep of foot and apex of heel with a tape measure and record the circumference on line I.
- 4. Encircle the foot across the metatarsal heads and record the circumference on line J.

Hip Attachment (Optional)

- 1. Measure from lateral aspect of gluteal fold to lateral aspect of hip at the desired location for the bottom of the belt, and record length on line H.
- 2. Measure circumference of torso at the desired location for the bottom of the belt, and record circumference on line G.

TAKE DIGITAL PHOTOS (REQUIRED) AFTER MEASUREMENT MARKINGS ARE MADE. EMAIL TO: us_orders@sigvaris.com

NOTES: Legassist Full Leg is available in:

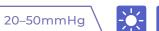
7099-TH Flat Foam, 7199-TH WaveFoam, 7299-TH Super Flat Foam, 7399-TH Super WaveFoam, TH with Hip Attachment is available in 7099-TA Flat Foam, 7199-TA Wavefoam, 7299-TA Super Flat Foam, 7399-TA Super WaveFoam (Includes MedaBoot Custom 7099-MB)



Medaboot Custom

Compression Level







Features

The Medaboot Custom Foot is a compression garment that contains and compresses the foot and ankle. Ideal for individuals with a non-standard foot size, or shape, the Medaboot Custom Foot contains added padding at the dorsum to stimulate and compress areas where edema is present.

Ideal for

• Lymphedema

Includes

 \cdot Medaboot Custom Foot


Product Selection Tip

May be right for lymphedema patients in need of containment with a non-standard foot size



Custom

Medaboot Custom



Important

Exact measurements are critical for this garment to ensure a proper fit. If you'd like to learn more about measuring and fitting, attend our Medically Complex Edema Basic Fitter Training. To sign up, visit **sigvariseducation.com** or contact your local territory manager for more information.

Alternatively, call Customer Care Solution Center at **800-322-7744**, or e-mail **us_orders@sigvaris.com**, to receive a remote consultation/training.

Supplies Needed

- Cell phone with camera. Photos of the foot with measurement markings must be emailed to: us_orders@sigvaris.com
- Measuring instructions
 and forms.
- SIGVARIS GROUP Measuring tape and body pen (or eyeliner pencil).
- Signed Custom Order Terms & Conditions Form (include with order).

MEASURING INSTRUCTIONS

All measurements should be recorded in centimeters. Apply slight tension to hold the tape measure in place.

MEASURE FOOT

- 1. Measure foot medially from heel to 1st metatarsal head (or desired boot length) and record length on line K.
- 2. Measure top of foot from the 3rd metatarsal head to ankle bend and record length on line M.
- 3. Encircle the ankle bend and heel with a tape measure and record the circumference on line I.
- 4. Encircle the foot across the metatarsal heads and record the circumference on line J.
- 5. Measure the ankle circumference and record on line L.









Stockings

Sigvaris Medical Compression Stockings offer wearers four categories: Essential, Style, Motion, and Specialty. Each category includes unique styles, patterns, and compression levels that will fit any lifestyle.

Below, you will find a small sample of Sigvaris medical compression stockings. To see all of the product series, check out the latest Sigvaris medical compression stockings catalog.

Essential COTTON 230

Essential Cotton combines a classic ribbed design and all-day cotton comfort that is ideal for sensitive skin.

Compression Level

20–30mmHg 30–40mmHg

Features and Benefits

- Supima[®] cotton for highest level of comfort and breathability
- Ideal for sensitive skin and allergies
- Double-covered inlay yarns provide comfort and allow product to easily glide on and off

Fiber Content

- 50% Nylon, 25% Spandex, 25% Supima Cotton (content may vary slightly by style)
- Non-latex

Best Suited for

- Containment of various types of edema including venous edema, phlebolymphedema, and early stages of lymphedema
- Ideal for dress or casual shoes
- Ideal for long-distance travel







232NSLW66: 20–30mmHg, Closed Toe Thigh Small Long in Light Beige

Silicone dotted grip-top available for calf and thigh

Essential

Sizing Chart

	Sm	Small Medium		lium	La	rge	X Large	
Ankle Circumference	7"–8.5" (18–21.5cm)			' -10" 5.5cm)		11.5" 29cm)		5"–14" –36cm)
Calf Circumference	11"–15.5" (28–39cm)			- 17.5" 45cm)		- 20" 51cm)		5"–24" –61cm)
Calf Length	Short	Long	Short	Long	Short	Long	Short	Long
	≤16" (41cm)	>16" (41cm)	≤16" (41cm)	>16" (41cm)	≤16" (41cm)	>16" (41cm)	≤16" (41cm)	>16" (41cm)
Thigh Circumference	-	- 26" 66cm)		28.5" /3cm)		'-33'' 4cm)		
	Short	Long	Short	Long	Short	Long		
Leg Length: Women & Open Toe	≤28.5" (72cm)	>28.5" (72cm)	≤28.5" (72cm)	>28.5" (72cm)	≤28.5" (72cm)	>28.5" (72cm)		NA
Leg Length: Men	Short	Long	Short	Long	Short	Long		
	_≤30" (76cm)	>30" (76cm)	_≤30" (76cm)	>30" (76cm)	_≤30" (76cm)	>30" (76cm)		
Size	SS	SL	MS	ML	LS	LL	XS	XL

Women's Shoe Sizes: Short Leg 5.5–9.5, Long Leg 8–12 Men's Shoe Sizes: Short Leg 7–11, Long Leg 9.5–14

Styles	Colors			
Closed Toe = ● Open Toe = 0	White 00	Navy 10	Light Beige 66	Black 99
Calf (C)	•	•	•0	•
Calf w/Grip-Top (C/S) Silicone band grip-top			•*	•**
Thigh w/Grip-Top (N) Silicone band grip-top			•0	•

* 20–30mmHg only

** 30–40mmHg calf with grip-top only available in Black, 30–40mmHg extra large calf only available in Black with grip-top

Product Code Example: 232CMLM99

Series	mmHg Level	Style	Size	Gender/ Open Toe	Color
23	2	с	ML	м	99

Product Code Example: 232CLSW66/S

Series	mmHg Level	Style	Size	Gender/ Open Toe	Color	Grip- top
23	2	с	LS	w	66	/s



Essential **OPAQUE** 860

Essential Opaque offers durability you can trust in our most extensive size range, making it your go-to choice for everyday hosiery. (For Men's Essential Opaque, see page 130)

Compression Level

20–30mmHg 30–40mmHg

Features and Benefits

- Double-covered inlay yarns provide comfort and allow product to easily glide on and off
- Cotton-lined gusset for pantyhose styles
- The Pantyhose plus style is a great option during pregnancy

Fiber Content

- 64% Nylon, 36% Spandex
 (content may vary slightly by style)
- Non-latex

Best Suited for

- Containment of various types of edema including venous edema, phlebolymphedema, and early stages of lymphedema
- Post-vein treatment including thermal and non-thermal techniques
- Patients looking for petite-sized and plus-sized options







862CLLW33: 20–30mmHg, Closed Toe Calf Large Long in Honey

Silicone dotted grip-top available for calf and thigh

Essential OPAQUE 860

						.,				
		Small	nii M		Mediun	n	Large		X Large	
Ankle Circumference	7"–8.	5" (18–21	.5cm)	8.5"–10)" (21.5–2	5.5cm)	10"–11.5" (2	25.5–29cm)	11.5"–14" (29–36cm)
Calf Circumference	11"–15	. 5" (28–3	39cm)	12.5"–1	7.5" (31.5-	–45cm)	14"–20" (3	35.5–51cm)	16"–24" (41–61cm)
Calf Circumference: Calf Plus w/Grip-Top			NA			- 28" 1cm)				
	Petite	Short	Long	Petite	Short	Long	Short	Long	Short	Long
Calf Length	≤ 14" (35.5cm)	≤ 16" (41cm)	> 16" (41cm)	≤ 14" (35.5cm)	≤ 16" (41cm)	> 16" (41cm)	≤ 16" (41cm)	> 16" (41cm)	≤ 16" (41cm)	> 16" (41cm)
Thigh Circumference	18"–26	18"–26" (45.5–66cm)		19"–28.5" (48–73cm)		20.5"–33"	(52–84cm)	25"–37.5"	(64–95cm)	
	Petite	Short	Long	Petite	Short	Long	Short	Long	Short	Long
Leg Length: Women & Open Toe	≤ 25.5" (65cm)	≤ 28.5" (72cm)	> 28.5" (72cm)	≤ 25.5" (65cm)	≤ 28.5" (72cm)	> 28.5" (72cm)	≤ 28.5" (72cm)	> 28.5" (72cm)	≤ 28.5" (72cm)	> 28.5" (72cm)
Hip Circumference Guidelines	-	2.5"–44. 3–112.5cr			54.5"–50 37–127cn			- 59.5" 0.5cm)	N	Α
Size	SP	SS	SL	MP	MS	ML	LS	LL	XS	XL
Calf Plus w/Grip-Top					MS/P	ML/P	LS/P	LL/P	XS/P	XL/P

Women's Sizing Chart (for Men's Sizing Chart, see page 131)

Women's Shoe Sizes: Petite Leg 4–8, Short Leg 5.5–9.5, Long Leg 8–12 Plus (Maternity) Hip Circumference Guidelines Small ≤56" (142cm), Medium ≤62" (157.5cm), Large ≤70" (178cm)

Women's Styles (for Men's, see page 131)	Color	S		
Closed Toe = ● Open Toe = 0	Honey 33	Golden 36	Light Beige 66	Black 99
Women's Calf (C)	•	•	0	•0
Women's Calf Petite Sizes (C) Only available in 20–30mmHg, not available with silicone band grip-top	•	•		•
Women's Calf w/Grip-Top (C/S) Silicone band grip-top			•0	•0
Women's Calf Plus w/Grip-Top (C/P) Only available with silicone band grip-top			•0	•0
Women's Thigh w/Grip-Top (N) Silicone band grip-top*	•	•	0	•0
Women's Thigh w/Grip-Top Petite (N) Only available in 20–30mmHg	•	•		•
Women's Pantyhose (P) Not available in XS or XL sizes	•	•		•
Women's Pantyhose Petite (P) Only available in 20–30mmHg	•	•		•
Women's Pantyhose Plus (P/P)			•	•
Thigh w/Waist Attachment (W)** Indicate leg LEFT (/L) or RIGHT (/R)			0	

* Women's Thigh w/Grip-Top (N) and Open Toe Thigh w/Grip-Top (N) sizes XS and XL are only available in Light Beige and Black ** Thigh w/Waist Attachment not available in XL sizes

Product Code Example: 862NSSO99

Series	mmHg Level	Style	Size	Gender/ Open Toe	Color				
86 2 N SS O 99									
us_ord	us_orders@sigvaris.com								

P: 800-322-7744 · F: 800-481-5488

Product Code Example: 862CLLW66/P

Series	mmHg Level	Style	Size	Gender/ Open Toe	Color	Grip- top
86	2	с	LL	w	66	/P

1



Essential **OPAQUE** 860

Essential Opaque offers durability you can trust in our most extensive size range, making it your go-to choice for everyday hosiery. (For Women's Essential Opaque, see page 128)

30-40mmHg

Compression Level

20-30mmHg

Features and Benefits

- Double-covered inlay yarns provide comfort and allow product to easily glide on and off
- Men's calf and thigh products feature ribbed fabric; open toe products are a smooth hosiery fabric
- Flat, low friction toe seam

Fiber Content

- 64% Nylon, 36% Spandex
 (content may vary slightly by style)
- Non-latex

Best Suited for

- Containment of various types of edema including venous edema, phlebolymphedema, and early stages of lymphedema
- Post-vein treatment including thermal and non-thermal techniques
- Patients looking for plus-sized options









Ribbed Ribbed Light Beige Black Smooth Light Beige

Smooth Black



862CML099: 20–30mmHg Open Toe Calf Medium Long in Black



Silicone dotted grip-top available for calf and thigh

Essential OPAQUE 860

Men's Sizing Chart	(for Women's S	izing Chart, s	ee page 129)					
	Sm	nall	Med	lium	La	rge	X La	arge
Ankle Circumference	-	7"–8.5" (18–21.5cm)		8.5"–10" (21.5–25.5cm)		10"–11.5" (25.5–29cm)		'–14" i6cm)
Calf Circumference		11"–15.5" (28–39cm)		12.5"–17.5" (31.5–45cm)		14"–20" (35.5–51cm)		- 24" 51cm)
Calf Circumference: Calf Plus w/Grip-Top	N	A	15.5"–21' (39.5–53cr		18"–24" (45.5–61cm)		20"–28" (51–71cm)	
	Short	Long	Short	Long	Short	Long	Short	Long
Calf Length	≤16" (41cm)	> 16" (41cm)	≤16" (41cm)	> 16" (41cm)	≤16" (41cm)	> 16" (41cm)	≤16" (41cm)	> 16" (41cm)
Thigh Circumference		-26" 66cm)	19"–28.5" (48–73cm)		20.5"–33" (52–84cm)		25"–37.5" (64–95cm)	
I	Short	Long	Short	Long	Short	Long	Short	Long
Leg Length: Men	≤30" (76cm)	> 30" (76cm)	≤30" (76cm)	> 30" (76cm)	≤30" (76cm)	> 30" (76cm)	≤30" (76cm)	>30" (76cm)
	Short	Long	Short	Long	Short	Long	Short	Long
Leg Length: Open Toe	≤28.5" (72cm)	> 28.5" (72cm)	≤28.5" (72cm)	> 28.5" (72cm)	≤28.5" (72cm)	> 28.5" (72cm)	≤28.5" (72cm)	> 28.5" (72cm)
Size	SS	SL	MS	ML	LS	LL	XS	XL
Calf Plus w/Grip-Top			MS/P	ML/P	LS/P	LL/P	XS/P	XL/P

Men's Shoe Sizes: Short Leg 7–11, Long Leg 9.5–14

Men's Style	S (for Women's Styles and Colors, see page 129)	Colors	Colors		
Closed Toe = ● Open Toe = 0	closed toe men's products are ribbed hosiery open toe men's products are smooth hosiery	Light Beige 66	Black 99		
Men's Calf (C)		•0	•0		
Men's Calf w/Gri	o-Top (C/S) Silicone band grip-top	•0	•0		
Men's Calf Plus v	v/Grip-Top (C/P) Only available with silicone band grip-top	•0	•0		
Men's Thigh w/G	rip-Top (N) Silicone band grip-top	•0	•0		
Thigh w/Waist A	ttachment (W)* Indicate leg LEFT (/L) or RIGHT (/R)	o			

* Thigh w/Waist Attachment not available in XL sizes

Product Code Example: 863CMSM99

Series	mmHg Level	Style	Size	Gender/ Open Toe	Color
86	3	с	MS	м	99

us_orders@sigvaris.com P: 800-322-7744 · F: 800-481-5488

Product Code Example: 862CLLO66/P

Series	mmHg Level	Style	Size	Gender/ Open Toe	Color	Grip- top
86	2	с	LL	0	66	/P

Specialty **SECURE** 550

Secure combines compression and containment with comfort and durability that's optimal for comfortably managing advanced venous edema, lymphedema, and wound care.

Compression Level

20–30mmHg 30–40mmHg 40–50mmHg*

Features and Benefits

- More graduated compression and containment than other traditional garments
- Durable double-covered inlay yarns allow comfortable all-day wear

Fiber Content

- 78% Nylon, 22% Spandex (Calf style)
- 76% Nylon, 24% Spandex (Thigh style)
- Non-latex

Best Suited for

- Chronic Venous Insufficiency (CVI)¹
- Lymphedema that is well-managed
- Lipedema
- Varicosities
- Deep vein thrombosis (DVT)
- Superficial phlebitis
- Post-thrombotic syndrome
- Orthostatic hypotension
- People with sensitivity to latex







554NM4W77: 40–50mmHg, Closed Toe Thigh Medium Full Long in Beige



Silicone dotted grip-top on calf and thigh

Specialty SECURE 550

Sizing Chart

		Med	lium			La	rge			X La	arge			XX L	arge	
Ankle Circumference			'-10" 5.5cm)				11.5" 29cm)				'–13'' 3cm)				14.5" 57cm)	
0-16	Ave	rage	Fu	ıll	Ave	rage	F	ull	Ave	rage	F	ull	Ave	rage	F	ull
Calf Circumference		17.5" -5cm)	17.5" (45–5	'–23'' 9cm)	13.5' (35–4	'–19'' 9cm)		- 25" 3cm)		- 22" 6cm)		- 28" /lcm)	17.5" (45–5	'–23'' 9cm)		- 29" ′4cm)
	Short	Long	Short	Long	Short	Long	Short	Long	Short	Long	Short	Long	Short	Long	Short	Long
Calf Length	≤16" (41cm)	>16" (41cm)	≤16" (41cm)	>16" (41cm)	≤16" (41cm)	>16" (41cm)	≤16" (41cm)	>16" (41cm)	≤16" (41cm)	>16" (41cm)	≤16" (41cm)	>16" (41cm)	≤16" (41cm)	>16" (41cm)	≤16" (41cm)	>16" (41cm)
	Ave	rage	Fu	ll	Ave	rage	F	ull	Ave	rage	F	ull	Ave	rage	F	ull
Thigh Circumference	-	– 27" 9cm)		"–31" '8cm)		- 30" 7cm)		'–34'' 86cm)	27"–33.5" 30"–37" (69–85cm) (76–94cm)		-		- 36.5" (3cm)		- 40" 02cm)	
	Short	Long	Short	Long	Short	Long	Short	Long	Short	Long	Short	Long	Short	Long	Short	Long
Leg Length	≤28.5" (72cm)	>28.5" (72cm)	≤28.5" (72cm)	>28.5" (72cm)	≤28.5" (72cm)	>28.5" (72cm)	≤28.5" (72cm)	>28.5" (72cm)	≤28.5" (72cm)	>28.5" (72cm)	≤28.5" (72cm)	>28.5" (72cm)	≤28.5" (72cm)	>28.5" (72cm)	≤28.5" (72cm)	>28.5" (72cm)
Size	M1	M2	М3	M4	LI	L2	L3	L4	X1	X2	Х3	X4	G1	G2	G3	G4

Women's Shoe Sizes: Short Leg 5.5–9.5, Long Leg 8–12 Men's Shoe Sizes: Short Leg 7–11, Long Leg 9.5–14

Styles	Colors	
Closed Toe = ● Open Toe = ●	Beige 77	Black 99
Calf w/Grip-Top (C/S) Silicone band grip-top	•0	•0
Thigh w/Grip-Top (N) Silicone band grip-top	•0	•0

Product Code Example: 552CM2W77/S

Series	mmHg Level	Style	Size	Gender/ Open Toe	Color	Grip- top
55	2	с	M2	w	77	/s

us_orders@sigvaris.com P: 800-322-7744 · F: 800-481-5488

Specialty DIABETIC COMPRESSION SOCKS 602

Diabetic Compression Socks are the only patented, clinically-proven graduated compression socks constructed for people with diabetes.

Compression Level

18–25mmHg

Also available in 8–15mmHg, see Well Being Lookbook

Features and Benefits

- Padded soles and invisible toe seam add comfort and protection
- Compression-free foot for optimum comfort
- Double-covered inlay yarns provide comfort and allow product to easily glide on and off
- drirelease® yarns add moisture wicking properties

Fiber Content

- 76% dri*release* (65% Polyester, 11% Cotton),
 19% Nylon, 5% Spandex
- Non-latex

Best Suited for

- Individuals with diabetes and symptoms related to Chronic Venous Disease (CVD)¹
- Individuals with peripheral neuropathy
- Patients with an ABI of >0.6





White





602CSSW00: 18–25mmHg, Closed Toe Calf Small Short in White Padded soles and invisible toe seam add comfort and protection

Specialty DIABETIC COMPRESSION SOCKS 602

Sizing Chart

	Small		Medium		Large		X Large	
Ankle Circumference	7"–8.5" (18–21.5cm)		8.5"–10" (21.5–25.5cm)		10"–11.5" (25.5–29cm)		11.5"–14" (29–36cm)	
Calf Circumference		1 5.5" 9cm)		- 17.5" 45cm)	14"–20" (35.5–51cm)		16"–24" (41–61cm)	
	Short	Long	Short	Long	Short	Long	Short	Long
Calf Length	≤16" (41cm)	>16" (41cm)	≤16" (41cm)	>16" (41cm)	≤16" (41cm)	>16" (41cm)	≤16" (41cm)	>16" (41cm)
Size	SS	SL	MS	ML	LS	LL	XS*	XL*

Women's Shoe Sizes: Short Leg 5.5–9.5, Long Leg 8–12 Men's Shoe Sizes: Short Leg 7–11, Long Leg 9.5–14 *XS & XL Only Available In Men's Sizing

Style	Color
Closed Toe = ●	White 00
Calf (C)	•

Product Code Example: 602CMLM00

Series	mmHg Level	Style	Size	Gender/ Open Toe	Color
60	2	с	ML	м	00

© 2023 Copyright SIGVARIS, Inc. Patent No. US 9,566,206 B2



Sigvaris How to Measure and Order COMPRESSION GARMENTS

Ordering a Sigvaris compression garment for standard or non-standard patients is easy. To order, simply call our Customer Care agents. We are available Monday–Friday from 8am–7pm EST.

Online: sigvaris-online.com Call: 1.800.322.7744 Fax: 1.800.481.5488

Sigvaris follows ISO Standard 13485:2016 and 9001:2015 for our products manufactured in our North American facilities.

sigvaris

Measuring and Ordering COMPRESSION GARMENTS

Precise measurements are essential to guarantee the indicated level of compression and to ensure a proper fit. We recommend that measurements be taken by a healthcare professional.

Detailed instructions for measuring for standard (non-custom) garments are listed below. The measurement chart and graphic for each product is also included on the corresponding order form. Follow the chart to identify the correct positioning and type of measurement needed.

Instructions for measuring for non-standard (custom) garments are included on each ordering form. If you need additional assistance or support with measuring for both standard and non-standard garments, our sales and customer care teams are available to assist you.

For guidance with measuring or fitting a patient for a garment, please contact Customer Care at: **1.800.322.7744**, ext. 1.

STANDARD Measuring Instructions

ARM

With patient seated, place the arm extended and **Elbow** bent slightly, with the palm down, on a flat surface.

Circumferences:

Measure circumference at **Palm** and record on line E (Medaform arm only).

Measure at Wrist, and record on line A. Mark dorsal aspect at distal edge of tape.

Measure at **Elbow**, and record on line B.

Measure at Mid Bicep, and record on line B1.

Measure at Axilla, and record on line C. Mark dorsal aspect at proximal edge of tape.

Length:

Measure length at **dorsal** aspect from mark at Point A to mark at Point C and record in box D.

CALF & FOOT

Circumferences:

Measure circumferences where indicated by the black dots, beginning with the dot 5cm above the Lateral Malleolus (outer ankle bone), continue to the 15cm, 25cm and 30cm dots. Record in the corresponding lines A, B, C, C1(left/right).

Length:

Measure length from the Lateral Malleolus (outer ankle bone) to lateral aspect of the Fibular Head, and record in box G.

Foot:

Measure circumference of ankle bend and heel and record on line I. Measure circumference across metatarsal heads and record on line J. Measure length on medial side of foot from heel to 1st metatarsal head and record on line K.

How to Measure and Order COMPRESSION GARMENTS

THIGH COMPONENT

Circumferences:

Measure circumferences where indicated by the black dots, beginning with the dot 5cm above the lateral aspect **Top of Patella** and continue to the 15cm, and 23cm dots. Record in the corresponding lines D, E, F (left/right).

Length: (Compreflex only)

Measure length from the lateral aspect **Top of Patella** to lateral aspect **Gluteal Fold**, and record in box G1.

THIGH HIGH

Circumferences:

Measure circumferences where indicated by the black dots, beginning with the dot 5cm above the **Lateral Malleolus** (outer ankle bone) and continue to the 15cm, 25cm and 30cm dots. Record in the corresponding lines A, B, C, C1(Left/right). Measure circumferences at the 5cm dot from the lateral aspect top of patella and continue to the 15cm, and 23cm dots. Record in the corresponding lines D, E, F (left/right).

Length: (Compreflex only)

Measure length from the Lateral Malleolus (outer ankle bone) to lateral aspect of the Gluteal Fold, and record in box H.

KNEE

Circumferences:

Measure circumference where indicated on the measuring chart. Begin 30cm above the **Lateral Malleolus** (outer ankle bone), then continue to 5cm above the **Fibular Head**. Record the 30cm and 5cm measurements on the corresponding lines C1 and D.

Length: (Compreflex only)

Measure length from the Lateral Malleolus (outer ankle bone) to lateral aspect of the Gluteal Fold, and record in box H.

FOOT

Circumferences:

Measure circumference of ankle bend and heel and record on line I. Measure circumference across metatarsal heads and record on line J.

Length:

Measure length on medial side of foot from heel to 1st metatarsal head and record on line K.

For more information, please speak with your SIGVARIS GROUP Sales Representative or Customer Care Solution Center: 1.800.322.7744.



For a PDF of the product ordering form, scan the QR code or visit **sigvaris.group/mceforms**



sigvaris Accessories

Help yourself

Why choose **Accessories**?

Created for specific medical needs, including:

- \cdot Aid in putting on and removing stockings
- Stocking cleaning to maximize usage
- Adhesives and extra liners for added comfort



sigvaris

Gloves

Rubber Gloves – *Ridged* The practical and protective way to apply and remove your compression stockings.



Package: 12 per Pack

Size	Product Code
Small	591R400S
Medium	591R400M
Large	591R400L
X-Large	591R400X

Package: Single Pair

SizeProduct CodeSmall591RPRSMedium591RPRMLarge591RPRLX-Large591RPRX

Latex-Free Gloves

Gripping donning gloves recommended for use in a non-latex environment.



Package: 12 per Pack

Size	Product Code
Small	592R400S
Medium	592R400M
Large	592R400L
X-Large	592R400X

Package: Single Pair

Size	Product Code
Small	592RPRS
Medium	592RPRM
Large	592RPRL
X-Large	592RPRX

Glove Sizing (Measure Circu	Chart umference of th	ne Hand at the	Palm
6.5"–7" (16.5–18cm)	7.5"–8" (19–20.5cm)	8.5"–9" (21.5–23cm)	9.5"–10" (24–25.5cm)
Small	Medium	Large	X-Large



For more Sigvaris videos, including donning tips and product demonstrations, visit our YouTube channel: **youtube.com/sigvarisgroupusa**

Caution: Rubber Gloves contain natural rubber latex which may cause allergic reaction

Donning Aids



Sim-Slide



Video: How to Use the Sim-Slide To watch the video go to: bit.ly/SIGssyt

Sim-Slide

Size	Product Code
Small	587SLIDESM
Medium	587SLIDEMD
Large	587SLIDELG
X-Large	587SLIDEXL

Sizing Chart For use with Open toe styles Women's Shoe Size <4-6 6.5-8 8.5-9.5 >10

women's Shoe Size	54–6	6.5–8	8.5–9.5	≥10
Men's Shoe Size	≤3–4.5	5–6.5	7–8	≥8.5
Size	S	м	L	XL



Magnide On/Off



Video: How to Use the Magnide On/Off To watch the video go to: bit.ly/SIGmofyt

Magnide On/Off

Size	Product Code
Medium	587MAGMD
Large	587MAGLG
X-Large	587MAGXL

Sizing Chart
For use with Closed toe stylesWomen's Shoe Size≤8.59–12≥12.5Men's Shoe Size≤7.58–11≥11.5SizeMLXL*

* XL suitable for extra-wide feet



Accessories

Donning Aid



Washing Solution



Body Adhesive



Cotton Underliner

10–15mmHg stocking. Can be used as an underlayer to protect fragile skin, secure wound dressings, to add 10–15mmHg of compression, or create an easy glide surface to aid in putting on and taking off compression stockings. For sizing, please refer to the Secure Calf sizing on page 139.

Package: 2 per pack

Size	Product Code
Small / Short	588USS
Small / Long	588USL
Medium / Short	588UMS
Medium / Long	588UML
Large-XL / Short	588ULS
Large-XL / Long	588ULL

Washing Solution

Gentle washing solution specifically formulated to help maintain the quality of SIGVARIS GROUP compression socks and stockings. Also great for washing delicate garments!

Package Options

Contains	Product Code
Six 16 oz. Bottles (473ml)	586W900
One 16 oz. Bottle (473ml)	586W950
Twelve 2 oz. Bottles (60ml)	586W975
One 2 oz. Bottle (60ml)	586W985

IT STAYS!

A gentle roll-on body adhesive that washes off with water and may be used to hold compression garments in place against the skin. IT STAYS! is pliable and moves with the body.

Package Options

Contains	Product Code
Twelve 2 oz. Bottles (60ml)	5811300
One 2 oz. Bottle (60ml)	5811350





Donning Aids



Foot Slip

Comfortable applicator for use with open toe stockings.

Package: 6 per pack

Size	Product Code
One Size	580F200



Sigvaris DOFF N' DONNER

A soft device that allows you to quickly guide a compression sock or stocking up and down your leg or arm, making it simple to put on and remove all styles of graduated compression. It is perfect for both self-donning and caregiver use. Non-latex.

Size	Product Code
One Size	583D100



Sigvaris DOFF N' DONNER CONE

This loading device makes it easy to roll stockings onto the Sigvaris DOFF N' DONNER. The bottom of the base firmly attaches to most clean flat surfaces via suction.



Video: How to Use the Sigvaris DOFF N' DONNER To watch the video go to: bit.ly/sigdnd

Size	Product Code
One Size	583D200

Caution: this product contains natural rubber latex which may cause allergic reactions



A WARNING: This product can expose you to chemicals, including Carbon black, which are known to the State of California to cause cancer. For more information go to www.P65Warnings.ca.gov.

MELANY

The donning and doffing device for compression stockings in case of limited mobility.

Sizing Chart				
Size	X-SMALL	SMALL	MEDIUM	LARGE
Calf Circumference	10"–12" (25–30cm)	12"–15" (30–38cm)	15"–18" (38–46cm)	18"–22" (46–56cm)
Product Code	579MXS	579MSM	579MMD	579MLG

Measure at the widest part of the calf

Video: How to Use the MELANY To watch the video go to: goto.sigvaris.com /bbiMdz

Dealer Portal & Education

SIGVARIS GROUP Dealer Portal

The SIGVARIS GROUP Dealer Portal is your online location for securely ordering SIGVARIS GROUP products and managing your account. Place and track your orders, review order history, chat with Customer Care, and much more at **sigvaris-online.com**.

Dealer Portal benefits

- 24/7 access-order any time!
- Sizing Wizard
- Three ways to securely place an order online: Catalog, Quick Entry or Excel Upload
- Access to order history and tracking
- Shipping options including drop ship and easy access to an address table for quick shipment of reorders
- · Check your account balance and print invoices
- Credit card payments
- New product launch information
- Current promotions
- Inelastic compression order forms

Email sigvariscares@sigvaris.com and

you will receive your active account within one business day!

Can't find the product you're searching for?

Type the product SKU in the search function and select for ordering.

	V Statistics and		
SIGVARIS DEALER PORTAL SNO	p * Account * Administration *		
Quick Entry Enter Product Codes (either SIGVARIS S	KU or UPC), City and optional Comment, then Su	abmit to Add to Cart.	
Clear Form	Add to Favorites	Add to Cart	
Item Code	Comment	Qty	
233CMU/099	The customer loves these!	2 0	
8SI2CLLM48	So gled you have these!	1.0	
422CLL12	Perfect for camping	1.0	
782PMSW36	Classic	2 3	
5		4	
		-	
		2	





SIGVARIS GROUP has several new and exciting educational opportunities for 2023 to help you get a leg up on leg health knowledge. These opportunities include online learning, webinars, and custom training sessions to educate fitters, clinicians, and therapists. Additionally, we offer a variety of courses with opportunities to earn continuing education credits.

Learn more at sigvariseducation.com.

Become a SIGVARIS Certified Fitter!

Contact your Territory Manager or email **medical.education@sigvaris.com**



Notes

SIGVARIS, INC. 1119 Highway 74 South Peachtree City, GA 30269 Tel 800-322-7744 sigvaris.com



Sigvaris, Inc. 1119 Highway 74 South Peachtree City, GA 30269

ORDERING

Online: sigvaris-online.com

Call: 1-800-322-7744, ext. 1

Fax: 1-800-481-5488

Customer Care: Monday–Friday, 8am–7pm (EST)

QUALITY STANDARD

Holland, MI: Quality System ISO 9001 FDA Registered Products are inspected based on specifications and guidelines.

Peachtree City, GA: Certified Quality System ISO 13485 FDA Registered

Please consult your doctor, or other qualified health care professional before using any product discussed within the literature. See product insert for complete information.

REFERENCES

 Partsch, Hugo, et al. "Measurement of lower leg compression in vivo: recommendations for the performance of measurements of interface pressure and stiffness." Dermatologic Surgery 32.2 (2006): 224–233.

2. http://www.tagungsmanagement.org/comp/index.php/icc-consensus

3. Mosti, Giovanni, and Susanna Rossari. "The importance of measuring sub bandage pressure and presentation of new measuring device." Acta Vulnol 6 (2008): 31–36.

 Mosti, Giovanni, Maria Letizia labichella, and Hugo Partsch. "Compression therapy in mixed ulcers increases venous output and arterial perfusion." Journal of vascular surgery 55.1 (2012): 122–128.

5. Mosti, Giovanni. "Compression in mixed ulcers: venous side." Phlebology 29.1_suppl (2014): 13-17.

Sigvaris, SIGVARIS GROUP, Accutab, Armassist, Chipvest, Compreflex, Comprefit, Compreboot, Compreshort, Comprevest, Doff N' Donner, Legassist, Medahand, Chipsleeve, Medaglove, Medaboot, and Medaform are registered trademarks of SIGVARIS AG, CH-9014 St.Gallen/Switzerland, in many countries worldwide.

Coolflex, Compreknee, Dorsal Pocket, Tension Tab, Genifit, EZ-Close, 90° Flexi-Zone, and Chipflow are trademarks of SIGVARIS AG, CH-9014 St.Gallen/Switzerland, in many countries worldwide.

drirelease is an Optimer Brands company. Durapore is a registered trademark of 3M. Supima is a registered trademark of the Supima Association of America Corporation. PicoPress is a trademark of Microlab Elettronica.

© Copyright 2023 SIGVARIS, Inc. 2023

SIGVARIS GROUP

ORDERING

Online sigvaris-online.com Call 1-800-322-7744, ext. 1 Fax 1-800-481-5488

CUSTOMER CARE

Monday–Friday 8am–7pm (EST)

Visit us on the web: sigvaris.com



SIGVARIS GROUP USA